Ж Table of Contents **Ж**

Table of Contents 1
Verification Procedure2
Crime Factors
Acknowledgement of Municipal Representatives4
UCR Flow Chart
Crime Index Offenses7
Ten Year Trend11
Recapitulation of Crime Index Offenses14
County Profile Data
Rate Per 100,000 Inhabitants
Municipal Profile Data
Hate Crimes
Arrest Data 18 Years of Age and Over
Arrest Data Under 18 Years of Age
Level of Blood Alcohol Concentration
UCR Definitions
Domestic Violence
Law Enforcement Directory



Verification Procedure

Uniformity and accuracy of crime data collected under this program is of primary concern. With the receipt of reports covering 39 reporting jurisdictions within the state of Rhode Island, the problems of attaining uniformity are readily apparent. Issuance of instructions and training of personnel within contributing agencies does not complete the role of the Uniform Crime Reporting Unit.

It is standard operating procedure to examine each incoming report for mathematical accuracy and completeness and, perhaps of even greater importance, for reasonableness as a possible indication of error.

Also, prior to compiling Crime in Rhode Island, an annual Preliminary Release is distributed to each reporting jurisdiction based on the submission of monthly UCR statistics. Each jurisdiction is requested to examine this release and notify the UCR Unit should any discrepancies appear.

Regardless of the extent of the statistical verification process used by the UCR Unit, the accuracy of the data assembled under this program depends on the sincere effort exerted by each contributor to meet the necessary standards of report.

Crime Factors

Data users are cautioned against comparing statistical data of individual cities and towns due to numerous factors which are known to affect the amount and type of crime occurring from place to place.

- $\boldsymbol{\diamondsuit}$ Density and size of the community population
- Variations in composition particularly to youth concentration
- Economic status, including job availability, median income, and poverty level
- Stability of population with respect to residents' mobility, commuting factors, and other transient factors
- Modes of transportation and highway system
- Cultural conditions, such as educational, recreational, and religious characteristics
- ✤ Effective strength of the law enforcement agencies
- Administrative and investigative emphases of law enforcement
- ✤ Attitude of the public toward law enforcement problems
- ✤ Climate, including seasonal weather conditions
- Cooperation of adjoining and overlapping police agencies
- The administrative and investigative efficiency of the local law enforcement agency, including the degree of adherence to UCR Crime Reporting Standards



A special note of acknowledgment and gratitude is extended to the municipal representatives listed below, whose efforts have made this data available.

Kenneth Schauble - Barrington Police Department Richard Roderick - Bristol Police Department

David M. Boucher - Brown University Dennis C. Leahey - Burrillville Police Department

Rene J. Ogni - Central Falls Police Department

Sgt. Patrick McMahon - Charlestown Police Department

Carol M. Tew - Coventry Police Department

Frank Migliorelli - Cranston Police Department

Patricia A. Skurka - Cumberland Police Department

Thomas Greene - Department of Environmental Management

Ann Francis - East Greenwich Police Department

Captain Walter H. Barlow - East Providence Police Department

Linda J. Niles - Foster Police Department

Hamie Hainsworth - Glocester Police Department

Sherryl A. Stedman - Hopkinton Police Department

Sgt. John J. Dube - Jamestown Police Department

Lori Ann Anderson - Johnston Police Department

Pauline Metivier - Lincoln Police Department

Bertrand A. Chretien - Little Compton Police Department

Lisa Marie Sisson - Middletown Police Department

Captain Thomas Mongeau - Narragansett Police Department

Robert D. Jalette - Narragansett Tribal Police Department

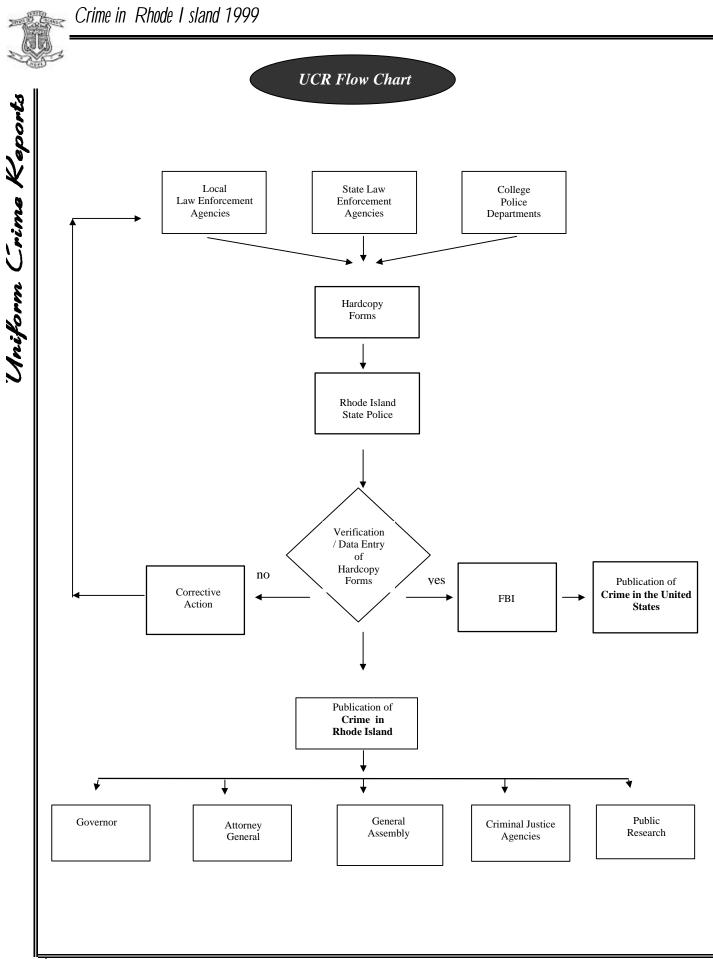
Betty Gann - New Shoreham Police Department

Crime in Rhode I sland 1999


Iniform Crime Reports

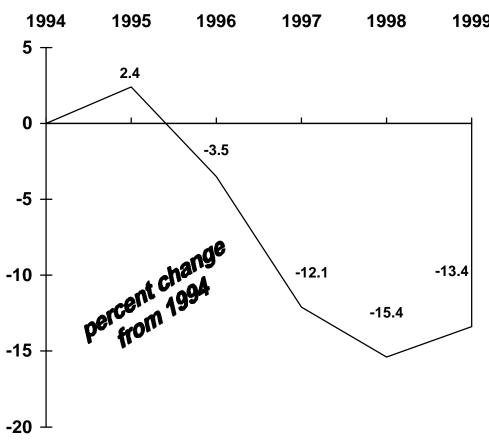
William Pendergast - Newport Police Department Frank McKnight - North Kingstown Police Department Lisa D. Calkins - North Providence Police Department Kathleen Beaulieu - North Smithfield Police Department Earl Slade - Pawtucket Police Department Debbi Pappas - Portsmouth Police Department Louis DeFrances - Providence Police Department Michelle Hicks - Richmond Police Department Kenneth H. Gaffney - Scituate Police Department Edward W. Tracey - Smithfield Police Department Clinton Salisbury, Jr. - South Kingstown Police Department David Higginbottom - Tiverton Police Department David W. Doweiko - University of Rhode Island Joseph Vieira - Warren Police Department Michael Moriarty - Warwick Police Department Laurie A. Albro - West Greenwich Police Department

> Richard Silva - West Warwick Police Department Linda J. Algiere - Westerly Police Department Walter Warot - Woonsocket Police Department



Crime in Rhode I sland 1999





Crime Index Offenses

Percent Change From 1994



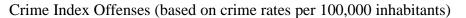
Crime Index Offenses

Percent Change from Previous Year

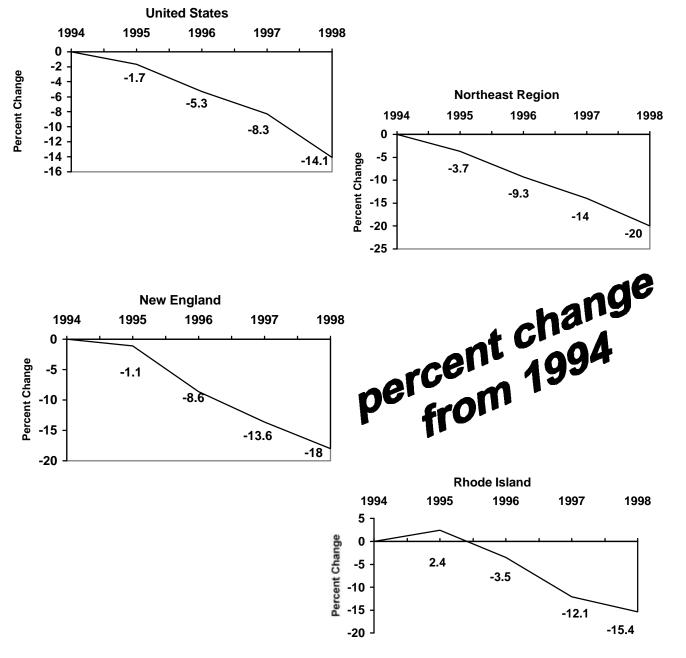
Classification	1999	1998	% Change
Murder	36	25	44.0%
Firearm	20	13	
Knife or Cutting Instrument	3	5	
Other Dangerous Weapon	8	4	
Hands, Fists, Feet	5	3	
Rape	391	346	13.0%
Firearm	8	12	
Knife or Cutting Instrument	5	11	
Other Dangerous Weapon	172	86	
Hands, Fists, Feet	206	237	
Robbery	786	662	18.7%
Firearm	238	134	
Knife or Cutting Instrument	77	77	
Other Dangerous Weapon	60	57	
Hands, Fists, Feet	411	394	
Aggravated Assault	1,628	2,036	-20.0%
Firearm	266	270	
Knife or Cutting Instrument	367	384	
Other Dangerous Weapon	714	920	
Hands, Fists, Feet	281	462	
Burglary	6,341	6,443	-1.5%
Forcible Entry	4,163	4,331	
Unlawful Entry-No Force	1,668	1,555	
Attempted Forcible Entry	510	557	
Larceny-Theft	22,292	21,359	4.3%
Motor Vehicle Theft	4,032	3,822	5.4%
Automobiles	3,677	3,538	
Trucks and buses	207	164	
Other Vehicles	148	120	
Total	35,506	34,693	2.3%

Uniform Crime Keports

Reports
Crimo
Uniform

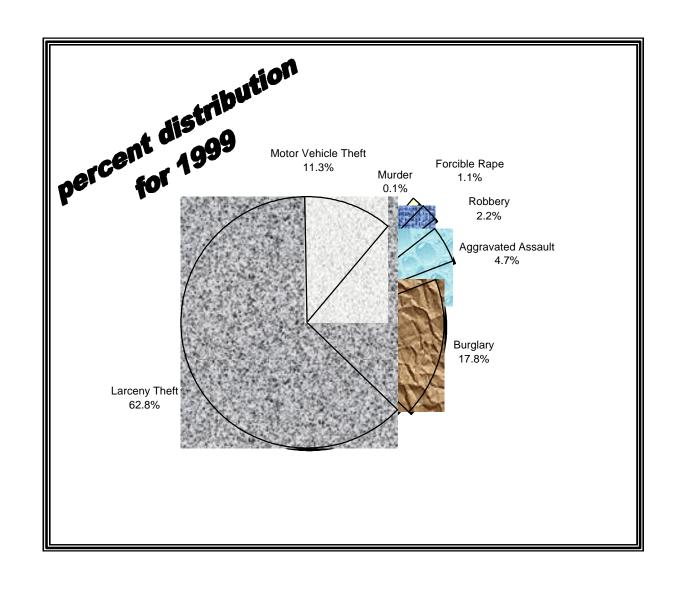


Area	1994	1995	1996	1997	1998
United States	5,373	5,277	5,086	4,922	4,615
Northeast Region	4,344	4,180	3,937	3,733	3,473
New England	4,136	4,090	3,777	3,570	3,388
Rhode Island	4,090	4,189	3,946	3,593	3,517

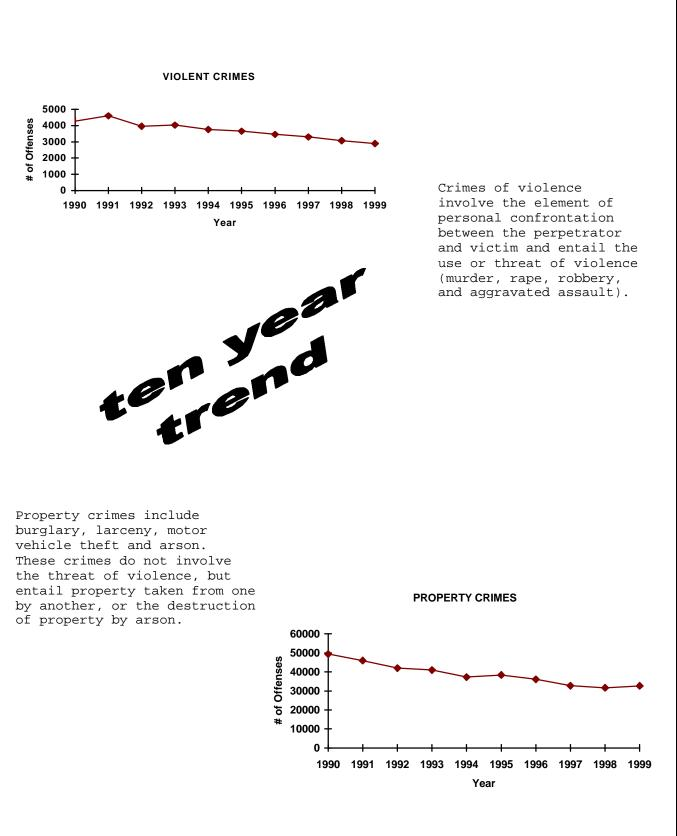


Source of information: Crime in the United States, published by the U.S. Department of Justice, Federal Bureau of Investigation 1999 United States data not available at the time of this writing

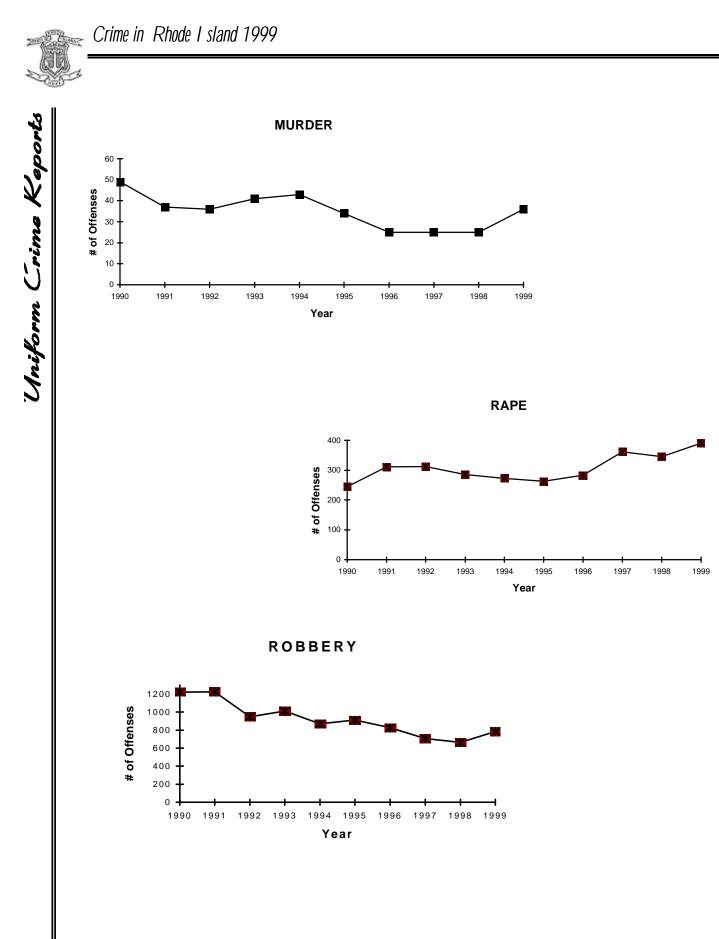
Crime Index Offenses

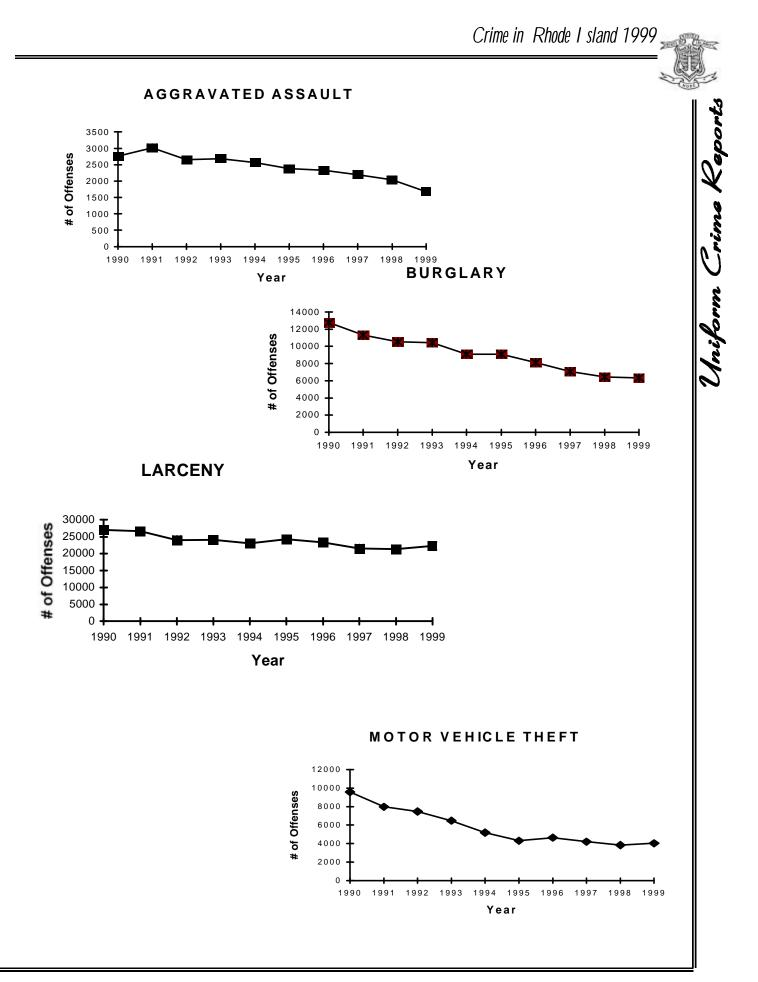


Crime Index Offenses



Aniform .







R	Recapitulation of Crime Index Offenses										
OFFENSES	1990	1991	1992	1993	1994	1995	1996	1997	1998	1999	
TOTAL CRIME INDEX	53,630	50,573	45,974	45,019	41,045	42,039	39,603	36,061	34,693	35,506	
MURDER	49	37	36	41	43	35	25	25	25	36	
Firearm	31	17	19	22	22	25	15	13	13	20	
Knife or Cutting Instrument	7	9	5	7	9	5	2	6	5	3	
Other Dangerous Weapon	5	6	7	8	6	2	4	4	4	8	
Hands, Fists, Feet	6	5	5	4	6	3	4	2	3	5	
RAPE	245	311	312	286	273	265	283	362	346	391	
Firearm	8	15	5	12	7	14	8	7	12	8	
Knife or Cutting Instrument	21	18	8	9	10	18	8	13	11	5	
Other Dangerous Weapon	15	12	10	1	7	21	31	58	86	172	
Hands, Fists, Feet	201	266	289	264	249	212	236	284	237	206	
ROBBERY	1,222	1,225	949	1,013	869	915	825	708	662	786	
Firearm	230	317	234	252	233	209	177	169	134	238	
Knife or Cutting Instrument	185	163	154	122	100	101	87	81	77	77	
Other Dangerous Weapon	116	92	61	88	61	72	60	54	57	60	
Strong Arm Hands, Fists, Feet	691	653	500	551	475	533	501	404	394	411	
ASSAULT	2,758	3,018	2,654	2,685	2,567	2,444	2,328	2,196	2,036	1,628	
Firearm	360	345	313	361	339	247	247	219	270	266	
Knife or Cutting Instrument	511	515	431	485	420	404	426	412	384	367	
Other Dangerous Weapon	1,160	934	857	885	1,019	981	972	899	920	714	
Hands, Fists, Feet	727	1,224	1,053	954	789	812	683	666	462	281	
BURGLARY	12,755	11,326	10,527	10,415	9,103	9,235	8,123	7,078	6,443	6,341	
Forcible Entry	9,434	8,611	7,843	7,755	6,678	6,679	5,630	4,797	4,331	4,163	
Unlawful Entry-No Force	2,228	1,827	1,762	1,684	1,545	1,673	1,652	1,559	1,555	1,668	
Attempted Forcible Entry	1,093	888	922	976	880	883	841	722	557	510	
LARCENY-THEFT	27,021	26,666	24,038	24,106	23,000	24,786	23,371	21,500	21,359	22,292	
MOTOR VEHICLE THEFT	9,580	7,990	7,458	6,473	5,190	4,359	4,648	4,192	3,822	4,032	
Automobiles	n/a	n/a	6,836	5,946	4,721	3,923	4,277	3,879	3,538	3,677	
Trucks and Buses	n/a	n/a	330	280	236	235	193	174	164	207	
Other Vehicles	n/a	n/a	292	247	233	201	178	139	120	148	

~

Motor

Total

Crime Index Offenses County Profile Data

	Maandaa	Dawa	Dabbarra	A 14	D	T	Vehicle	Crime
	Murder	Rape	Robbery	Assault	Burglary	Larceny	Theft	Index
Bristol			_					
1999	0	17	7	32	181	786	23	1,046
1998	0	13	6	45	200	789	36	1,089
1997	0	14	7	48	227	790	44	1,130
1996	0	10	7	54	278	856	38	1,243
1995	0	1	4	14	149	830	43	1,041
1994	0	3	1	21	129	854	38	1,046
Kent								
1999	0	34	31	190	601	3,321	310	4,487
1998	1	27	38	376	658	3,230	355	4,685
1997	2	21	33	652	789	3,542	373	5,412
1996	4	26	41	656	868	3,805	432	5,832
1995	2	17	34	640	988	4,030	445	6,156
1994	2	21	44	622	854	3,892	637	6,072
Newport								
1999	1	32	32	160	560	2,248	117	3,150
1998	0	27	37	233	676	2,098	106	3,177
1997	3	40	39	225	685	2,349	123	3,464
1996	1	25	56	236	735	2,244	141	3,438
1995	0	19	45	253	695	2,362	143	3,517
1994	1	19	45	269	667	2,044	142	3,187
Providence								
1999	31	254	689	1,090	4,378	13,471	3,432	23,345
1998	24	243	562	1,212	4,236	12,604	3,146	22,027
1997	15	230	608	1,097	4,678	12,321	3,485	22,434
1996	18	173	705	1,201	5,630	14,082	3,908	25,717
1995	32	183	819	1,253	6,727	14,900	3,535	27,449
1994	37	193	764	1,384	6,680	13,694	4,177	26,929
Washington								
1999	2	21	10	96	496	1,609	116	2,350
1998	0	12	8	77	551	1,714	131	2,493
1997	2	17	11	89	578	1,606	132	2,435
1996	1	8	11	82	483	1,571	91	2,247
1995	1	20	8	152	508	1,687	127	2,503
1994	0	15	9	158	531	1,560	112	2,385

Uniform Crime Reports

	Rate I t	1 100,000 III	indontantis				
Municipality	Population	1999	1998	1997	1996	1995	1994
Barrington	15,800	2,146	2,576	3,006	3,101	2,353	1,943
Bristol	21,734	1,932	1,735	1,546	1,679	1,716	1,663
Burrillville	16,230	1,300	1,084	1,608	1,750	1,349	1,193
Central Falls	17,637	4,389	4,349	4,281	4,434	3,215	4,122
Charlestown	6,478	1,991	2,300	1,420	803	1,822	766
Coventry	31,609	1,977	1,632	2,104	2,610	2,252	2,280
Cranston	76,060	2,793	2,766	2,870	3,207	3,800	3,135
Cumberland	29,038	2,245	1,963	2,139	2,414	2,645	2,889
East Greenwich	11,835	1,521	1,884	1,665	1,893	2,132	1,600
East Providence	50,380	2,039	1,701	1,977	2,189	2,882	2,614
Foster	4,316	996	1,506	1,344	1,297	1,645	2,400
Glocester	9,227	975	1,160	1,138	1,257	715	1,244
Hopkinton	6,873	2,270	2,226	2,372	1,790	1,761	1,900
Jamestown	5,249	3,334	3,239	3,048	2,115	2,961	1,960
Johnston	26,542	3,225	2,611	2,276	2,570	2,943	2,848
Lincoln	18,045	2,328	2,865	2,810	3,879	4,018	3,866
Little Compton	3,366	1,367	1,812	1,396	921	1,198	933
Middletown	18,788	2,699	2,746	2,730	2,279	2,850	1,631
Narrragansett	14,985	2,829	3,143	2,996	2,996	3,090	3,413
New Shoreham*	836	17,344	16,148	16,627	11,005	13,517	13,500
Newport	27,455	5,799	6,607	7,969	7,704	8,109	7,732
North Kingstown	23,786	2,052	2,342	2,888	2,321	2,485	2,483
North Providence	32,090	1,708	1,745	1,745	2,312	2,552	2,943
North Smithfield	10,497	2,391	2,401	2,048	2,239	2,058	2,020
Pawtucket	72,644	4,189	3,718	3,626	4,318	4,635	4,723
Portsmouth	17,364	1,762	1,975	1,687	1,728	1,548	1,594
Providence	160,728	7,563	6,963	7,040	8,154	8,710	8,497
Richmond	5,351	1,663	2,355	2,000	1,626	1,738	1,860
Scituate	9,796	878	1,051	1,011	1,276	1,347	1,340
Smithfield	19,163	1,560	1,607	1,466	1,633	1,472	1,368
South Kingstown	24,631	2,269	2,460	2,002	2,131	2,554	1,976
Tiverton	14,495	1,552	1,883	1,814	1,828	2,359	2,178
Warren	11,321	2,535	2,694	2,818	3,427	2,609	3,354
Warwick	85,823	3,228	3,392	3,659	3,987	4,413	4,577
West Greenwich	3,963	1,893	1,993	2,271	2,019	3,093	4,233
West Warwick	29,263	2,860	3,267	4,511	4,378	4,527	3,982
Westerly	21,605	1,620	1,370	1,412	1,699	1,736	1,709

Crime Index Offenses

Rate Per 100,000 Inhabitants

*The high crime rate for New Shoreham is misleading due to the very small year-round population in comparison to the actual population during the summer season.

2,407

2,824

2,726

2,496

2,563

2,425

43,877

16

Woonsocket

Uniform Crime Reports



Uniform Crime Keports

Uniform Crime Reports

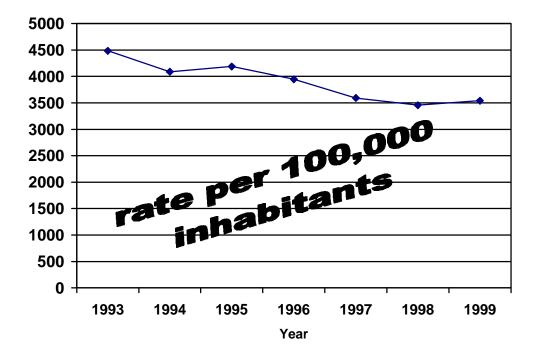


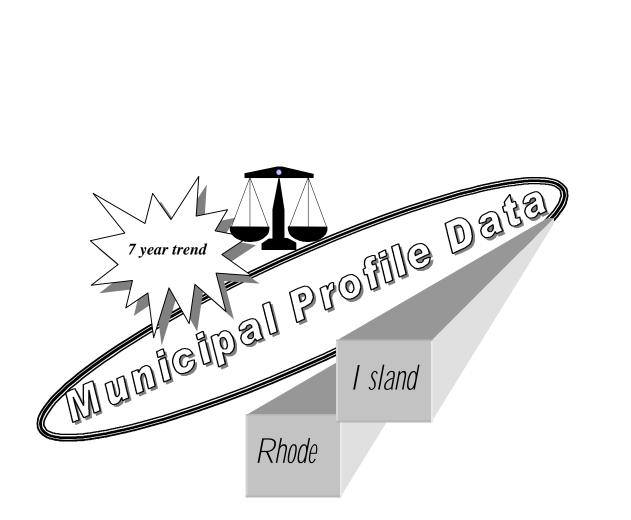
Uniform Crime Reports



State Wide Summary Report

Crime Index Offenses







Full-Time Polic	e Emj	oloyee	Data	(Swor	n and	Non-S	Sworn)
	1999	1998	1997	1996	1995	1994	1993
Barrington	30	31	31	27	31	29	30
Bristol	43	43	45	46	46	41	44
Brown University	61	71	61	59	63	58	55
Burrillville	29	30	28	27	26	27	24
Central Falls	41	46	41	41	41	38	39
Charlestown	23	22	22	22	22	22	22
Coventry	63	62	63	63	63	63	63
Cranston	171	179	175	176	174	177	174
Cumberland	53	54	53	51	50	50	52
DEM	46	46	46	46	48	46	45
East Greenwich	38	38	38	38	36	36	36
East Providence	112	114	108	104	106	115	111
Foster	12	11	11	11	10	10	10
Glocester	13	15	15	14	14	14	13
Hopkinton	16	17	15	14	15	15	15
Jamestown	16	17	17	17	18	16	16
Johnston	80	84	94	85	84	76	77
Lincoln	36	37	38	37	40	37	37
Little Compton	13	12	12	12	12	12	12
Middletown	42	41	41	41	41	41	41
Narrragansett	45	42	42	41	43	43	44
New Shoreham	4	3	8	8	5	6	7
Newport	109	107	104	111	113	113	108
North Kingstown	58	59	56	57	60	57	60
North Providence	91	90	94	96	91	83	71
North Smithfield	24	24	23	20	24	23	.24
Pawtucket	207	177	177	175	173	175	178
Portsmouth	30	30	29	29	29	29	30
Providence	549	550	506	501	492	515	450
Rhode Island State Police	242	250	223	234	244	249	223
Richmond	13	13	12	9	8	6	10
Scituate	23	22	23	20	21	21	21
Smithfield	46	48	43	43	45	45	44
South Kingstown	61	53	58	58	58	57	57
Tiverton	33	33	33	30	32	30	30
University of Rhode Island	56	28	27	26	27	30	31
Warren	28	27	26	27	27	27	27
Warwick	225	221	219	215	217	222	222
West Greenwich	13	13	17	12	12	12	12
West Warwick	70 52	66 40	69 49	68 49	67 47	62	61 47
Westerly	52	49	48	48	47	46	47
Woonsocket	121	118	113	106	106	111	113

32

					Liste		nicipality		seven y				
Barring	gton		Dopul	lation	Area S		Deput	otion nor				County	
			Popul 15,8			q. Miles .4	Popul	ation per 1,886.8	•	e		County Bristol	
			,		Ū			.,		Full-Tim	e Police		e Data
	Crime										01 01.00	p.c)	oo Dala
	Index							Motor	:	Sworn:	N	on-Swo	rn:
	Total				ggravated			Vehicle					
Year		Murder	Rape	Robbery	Assault	Burglary	Larceny	Theft	Rate		Female		Female
1999	339	0	0	1	6	100	223	9	2,146	23	1	2	4
1998	407	0	2	1	12	98	291	3	2,576	24	0	3	4
1997	475	0	2	0	8	111	350	4	3,006	23	1	3	4
1996	490	0	2	2	23	155	305	3	3,101	23	1	1	2
1995	373	0	0	1	2	29	336	5	2,353	23	1	3	4
1994	311	0	0	1	4	24	277	5	1,943	24	0	2	3
1993	312	Õ	Õ	5	8	31	263	5	1,950	24	Õ	3	3

Population	Area Sq. Miles	Population per Sq. Mile	
21,734	10.1	2,141.1	

Full-Time Police Employee Data

Bristol

	Crime									ruii-riii	le Fulice I	Inploye	ee Dala
	Index							Motor		Sworn:	N	on-Swo	rn.
	Total			A	ggravated			Vehicle		e nom			
Year	I	Murder	Rape	Robbery	Assault	Burglary	Larceny	Theft	Rate	Male	Female	Male	Female
1999	420	0	5	6	15	58	326	10	1,932	33	1	4	5
1998	377	0	2	4	11	73	265	22	1,735	33	1	4	5
1997	336	0	3	4	18	72	212	27	1,546	36	0	4	5
1996	365	0	1	2	17	67	255	23	1,679	35	0	6	5
1995	371	0	0	3	11	73	265	19	1,716	36	0	5	5
1994	366	0	3	0	17	64	272	10	1,663	33	0	5	3
1993	399	0	0	0	25	72	287	15	1,813	35	0	6	3

Brown University

Population Area Sq. Miles

Population per Sq. Mile

County State Agency

Full-Time Police Employee Data

	Crime												
	Index							Motor		Sworn:	N	on-Swo	rn:
	Total			Ag	ggravated			Vehicle					
Year	Ν	Aurder	Rape	Robbery	Assault	Burglary	Larceny	Theft	Rate	Male	Female	Male	Female
1999	330	0	1	2	1	53	273	0		21	3	24	13
1998	346	0	1	2	7	28	308	0		22	3	30	16
1997	402	0	1	3	4	31	363	0		20	3	23	15
1996	371	0	4	1	3	33	328	2		21	3	21	14
1995	473	0	2	5	1	60	402	3		19	2	26	16
1994	564	0	0	3	3	125	430	3		18	3	24	13
1993	614	0	0	1	7	134	470	2		17	2	23	13



Municipal Profile Data - Actual offense seven year trend Listed by Municipality

Burrillville

			Population		Area Sq. Miles		Popul	ation per	Sq. Mi	le	County			
			16,230		55.6		291.9			Providence				
										Full-Tim	e Police	Employ	ee Data	
	Crime													
	Index							Motor		Sworn:	N	on-Swc	orn:	
Total					ggravated		Vehicle							
Year		Murder	Rape	Robbery	Assault	Burglary	Larceny	Theft	Rate	Male	Female	Male	Female	
1999	211	0	2	2	5	50	137	15	1,300	21	1	3	4	
1998	176	0	4	2	4	36	121	9	1,084	22	1	3	4	
1997	261	0	8	3	15	91	128	16	1,608	20	1	3	4	
1996	284	0	4	1	6	81	180	12	1,750	20	1	2	4	
1995	219	0	2	1	12	44	145	15	1,349	19	1	2	4	
1994	191	0	0	0	6	65	111	9	1,193	20	1	2	4	
1993	207	0	1	0	14	63	120	9	1,293	17	1	2	4	

Central Falls

Population	Area Sq. Miles	Population per Sq. Mile	County
17,637	1.2	14,697.5	Providence

Full-Time Police Employee Data

	Crime											p.c)	oo Dala
	Index							Motor		Sworn:	N	on-Swo	orn:
Total				Ag	ggravated			Vehicle					
Year	N	Nurder	Rape	Robbery	Assault	Burglary	Larceny	Theft	Rate	Male	Female	Male	Female
1999	774	0	18	45	88	177	359	87	4,389	36	0	3	2
1998	767	0	23	31	67	156	385	105	4,349	38	0	4	4
1997	755	1	18	16	97	152	356	115	4,281	40	0	0	1
1996	782	0	17	31	107	183	319	125	4,434	40	0	0	1
1995	567	0	8	19	84	166	187	103	3,215	40	0	0	1
1994	742	2	10	17	78	207	255	173	4,122	37	0	0	1
1993	985	4	8	24	188	214	318	229	5,472	37	0	1	1

Charlestown

			Population 6,478		Area Sq. Miles 36.8		Popula	ation per	Sq. Mil	е	County			
							176.				Washington			
										Full-Tim	e Police I	Employ	ee Data	
	Crime													
	Index							Motor		Sworn:	N	on-Swo	orn:	
	Total			Ag	gravated			Vehicle						
Year	I	Murder	Rape	Robbery	Assault	Burglary	Larceny	Theft	Rate	Male	Female	Male	Female	
1999	129	0	0	0	12	42	71	4	1,991	18	0	3	2	
1998	149	0	0	0	3	58	80	8	2,300	17	0	5	0	
1997	92	0	3	1	10	35	42	1	1,420	16	1	3	2	
1996	52	0	0	0	6	15	30	1	803	16	1	2	3	
1995	118	0	2	2	8	35	68	3	1,822	17	0	2	3	
1994	46	0	0	0	9	15	20	2	766	17	0	2	3	
1993	96	0	0	0	19	19	54	4	1,600	17	0	2	3	

	Municipal Profile Data - Actual offense seven year trend Listed by Municipality													
Cover	ntry													
			Population 31,609		Area So 59	-	Population per Sq. Mile 522.4			е		County Kent		
										Full-Tim	-Time Police Employee Data			
Crime Index								Motor		Sworn:	Ν	lon-Swor	n:	
Year	Total	urder	Bana		ggravated	Burglon	Loroopy	Vehicle Theft	Rate		Female	Male F	omolo	
1999	625	0	Rape 6	Robbery 3	20 Assault	Burglary 79	Larceny 495	22	1,977	47	3	6	7	
1998	516	0	0	3	24	117	349	23	1,632	47	3	5	7	
1997 1996	665 825	0 2	2 4	1 1	29 27	110 158	499 594	24 39	2,104 2,610	47 47	3 3	4 4	9 9	
1995	700	0	1	1	16	189	469	24		47	3	4	9	
1994	707	0	2	2	29	191	445	38	2,280	47	3	4	9	
1993	766	1	4	1	34	180	509	37	2,470	46	4	4	9	
Crans	ton											• •		
				ation	Area So 28	-	Popula	ation per 2,659.	•	е		County ovidenc	0	
			76,0	000	20	.0		2,009.4		Full-Tim	r I le Police			
	Crime							•••						
	Index Total			A	ggravated			Motor Vehicle		Sworn:	N	lon-Swor	n:	
Year		urder	Rape	Robbery	Assault	Burglary	Larceny	Theft	Rate		Female	Male F		
1999 1998	2,124 2,104	1	42 31	30 34	63 57	385 402	1,387 1,388	216 191	2,793 2,766	140 137	9 8	6 12	16 22	
1997	2,183	Ö	36	28	66	470	1,332	251	2,870	137	8	11	19	
1996	2,439	1	25	30	59	423	1,534	367	3,207	137	8	12	19	
1995 1994	2,890 2,383	0 3	18 16	44 17	68 81	774 462	1,696	290 262	3,800	137 137	8 8	10 21	19 11	
1994	2,383 2,733	0	9	36	83	616	1,542 1,650	339	3,135 3,596	137	6	9	21	
Cumh	معاميما													
Cump	erland		Popul	ation	Area Sq. Miles		Population per So. Mile			۵	County			
			29,0		26	-	Population per Sq. Mile 1,983.5			C	e County Providence			
										Full-Tim	e Police	Employe	e Data	
	Crime Index							Motor		Sworn:	N	lon-Swor	n:	
Year	Total Mi	urder	Rape	Robbery	ggravated Assault	Burglary	Larceny	Vehicle Theft	Rate	Male	Female	Male F	emale	
1999	652	0	6	3	13	111	508	11	2,245	42	3	6	2	
1998	570	0	1	11	46	75	412	25	1,963	42	3	7	2	
1997 1996	621 701	0 0	2 0	6 3	118 109	71 107	381 436	43 46	2,139 2,414	42 41	3 3	6 6	2 1	
1995	768	2	2	3	125	126	475	35	2,645	41	2	6	1	
1994	838	1	1	1	125	149	492	69		41	2	6	1	
1993	986	0	2	6	179	156	583	60	3,400	41	2	6	3	

Uniform Crime Reports

		Crime													
		Index							Motor		Sworn:	N	on-Swo	orn:	
Total				Ag	ggravated			Vehicle							
	Year		Murder	Rape	Robbery	Assault	Burglary	Larceny	Theft	Rate	Male	Female	Male	Female	
	1999	2,124	. 1	42	30	63	385	1,387	216	2,793	140	9	6	16	
	1998	2,104	. 1	31	34	57	402	1,388	191	2,766	137	8	12	22	
	1997	2,183	0	36	28	66	470	1,332	251	2,870	137	8	11	19	
	1996	2,439	1	25	30	59	423	1,534	367	3,207	137	8	12	19	
	1995	2,890	0	18	44	68	774	1,696	290	3,800	137	8	10	19	
	1994	2,383	3	16	17	81	462	1,542	262	3,135	137	8	21	11	
	1993	2,733	0	9	36	83	616	1,650	339	3,596	138	6	9	21	

С



Municipal Profile Data - Actual offense seven year trend Listed by Municipality

DEM												
		Popu	lation	Area Se	q. Miles	Popula	ation per	Sq. Mi	le		County	
											te Ageno	•
	Crime								Full-Tim	e Police	Employee	Data
	Index Total		Ac	gravated			Motor Vehicle		Sworn:	N	on-Sworn	:
Year	Murder		Robbery	Assault	Burglary	Larceny	Theft	Rate	Male	Female	Male F	
1999	28 0	0	0	2	1	24	1		34	3	5	4
1998 1997	11 0 11 0	0 0	0 0	0 0	1 1	10 10	0 0		33 33	3 4	5 5	5 4
1997	18 0	0	0	0	0	0	18		33	4	5	4
1990	7 0	0	0	0	0	0	7		34	4	5	5
1994	6 0	0	0	1	0	5	0		34	2	6	4
1993	13 0	Ő	0	0	Ő	0	13		36	3	3	3
Eact (Greenwich											
Lasi	Sieenwich	Popu	lation	Area S	q. Miles	Popula	ation per	Sa Mi	le		County	
		11,8			6.1	i opui	719.1	0q. m			Kent	
		,							Full-Tim	e Police		Data
	Crime						Motor		Sworn	N	on Sworn	
	Index Total	_		gravated			Motor Vehicle		Sworn:		on-Sworn	
Year 1999	Murder 180 0	Rape 0	Robbery 0	Assault 3	Burglary 25	Larceny 140	Theft 12	Rate 1,521	Male 30	Female 3	Male F	emale 1
1999	223 0	2	1	13	25 37	140	21	1,884	30 29	3	4	4
1997	197 0	1	0	11	48	127	10	1,665	29	4	2	3
1996	224 0	2	3	7	40	164	8	1,893	30	3	5	Ő
1995	253 0	2	3	3	42	191	12	2,132	29	3	1	3
1994	192 0	0	1	18	44	123	6	1,600	29	3	1	3
1993	293 0	1	1	8	82	188	13	2,441	30	4	0	2
Fast F	Providence											
Luoti	i o fidolioo	Popu	lation	Area S	q. Miles	Popula	ation per	Sa. Mi	le		County	
		50,3			3.4		3,759.7	•			ovidence	;
									Full-Tim	e Police	Employee	Data
	Crime Index						Motor		Sworn:	N	on-Sworn	:
Veer	Total	Dana		gravated	Duralon	Loroony	Vehicle	Data	Mala	Famala	Mala E	omolo
Year 1999	Murder 1,027 0	Rape 35	Robbery 18	Assault 36	Burglary 249	Larceny 626	Theft 63	Rate 2,039	Male 88	Female 3	Male F 12	emale 9
1999	857 1	23	10	30 46	249 150	567	59	1,701	88	4	12	9 10
1997	996 0	23	13	40	146	724	104	1,977	87	4	9	8
1996	1,103 0	5	10	14	197	722	155	2,189	82	3	11	8
1995	1,452 0	0	13	34	340	923	142	2,882	85	3	11	7
1994	1,307 1	1	20	50	262	852	121	2,614	91	4	11	9
1993	1,516 0	2	20	53	266	965	210	3,032	87	4	10	10

Uniform Crime Keports

Į.

				Wurne		d by Mu			seven				
Foster			Popul			q. Miles	Popula	ation per	Sq. Mil	е		County	
			4,3	16	51	1.2		84.3				ovidenc	
	Crime									Full-Tim	e Police	Employe	e Data
	Index Total			Δ	ggravated			Motor Vehicle		Sworn:	N	on-Swor	n:
Year	Mur		Rape	Robbery	Assault	Burglary	Larceny	Theft	Rate	Male	Female	Male F	
1999 1998	43 65	0 0	2 2	0 0	0 0	6 20	33 42	2 1	996 1,506	7 7	0 0	0 0	5 4
1997	58	0	0	0	2	15	35	6	1,344	7	0	0	4
1996	56	0	0	0	6	22	24	4	1,297	7	0	0	4
1995 1994	71 96	0 0	1 0	1 0	14 9	12 36	38 47	5 4	1,645 2,400	6 6	0 0	0 0	4 4
1994	90 71	0	1	0	9 7	23	35	4 5	1,775	6	0	0	4
Gloces	ster		_ .						o			• •	
			Popul 9,2			q. Miles	Popula	ation per		е		County ovidenc	•
			9,2	21	54	4.8		168.4					
	Crime									Full-1 im	e Police	mploye	e Data
	Index			^	a are veted			Motor		Sworn:	N	on-Swor	n:
Year	Total Mur	der	Rape	Robbery	ggravated Assault	Burglary	Larceny	Vehicle Theft	Rate	Male	Female	Male F	emale
1999	90	0	1	Ó	5	16	61	7	975	9	0	4	0
1998 1997	107 105	0 0	0 0	1	4 8	32 23	68 71	2 2	1,160 1,138	11 11	0 0	4 4	0 0
1996	116	0	1	0	5	30	76	4	1,257	10	0	4	0
1995	66	0	2	0	2	27	34	1	715	10	0	4	0
1994 1993	112 109	0 2	0 0	0 0	5 0	24 31	77 70	6 6	1,244 1,211	10 9	0 0	3 3	1 1
1990	109	2	0	0	0	51	70	0	1,211	9	0	5	1
Hopkiı	nton												
			Popul			q. Miles	Popula	ation per	•	е		County	
			6,8	73	4	3.		159.8			Wa	ashingto	n
	Crime									Full-Tim	e Police	Employe	e Data
	Index							Motor		Sworn:	N	on-Swor	n:
Year	Total Mur	der	Rape	A Robbery	ggravated Assault	Burglary	Larceny	Vehicle Theft	Rate	Male	Female	Male F	emale
1999	156	0	0	0	2	59	85	10	2,270	11	0	3	2
1998	153	0	0	0	0	39	106	8	2,226	12	0	3	2
1997 1996	163 123	1 0	2 0	0 0	2 0	54 40	91 80	13 3	2,372 1,790	10 9	0 0	3 3	2 2 2 2
1995	121	ŏ	0	Õ	2	27	83	9	1,761	10	Ő	3	2
1994	133	0	0	0	0	40	89	4	1,900	10	0	3	2
1993	119	0	0	0	2	33	78	6	1,700	10	0	3	2

Municipal Profile Data - Actual offense seven year trend Listed by Municipality

Uniform Crime Reports



Municipal Profile Data - Actual offense seven year trend Listed by Municipality

James	town												
			Popul			q. Miles	Popul	ation per		le		County	
			5,2	49	9	.7		5,154			1	Vewpor	t
										Full-Tim	e Police	Employe	ee Data
	Crime							Martan		0			
	Index Total			Δ	ggravated			Motor Vehicle		Sworn:	N	lon-Swo	rn:
Year		urder	Rape	Robbery	Assault	Burglary	Larceny	Theft	Rate	Male	Female	Male	Female
1999	175	0	0	Ó	5	3 0	138	2	3,334	11	1	3	1
1998	170	0	0	0	0	29	140	1	3,239	11	2	3	1
1997	160	0	0	0	2	29	124	5	3,048	11	2	3	1
1996	111	0	0	0	2	26	81	2	2,115	11	2	3	1
1995	148	0	0	0	11	16	120	1	2,961	13	1	3	1
1994	98	0	2	0	4	20	68	4	1,960	12	1	2	1
1993	118	0	0	0	3	21	93	1	2,360	13	0	2	1
Johnst	ton		_									_	
			Popul	ation		q. Miles	Popul	ation per	-	le		County	
			26,5	542	23	3.7		1,119.9	9		Pr	oviden	се
										Full-Tim	e Police	Employe	ee Data
	Crime									_			
	Index Total			Δ.	arrovotod			Motor Vehicle		Sworn:	N	lon-Swo	rn:
Year		urder	Rape	Robbery	ggravated	Burglary	Larceny	Theft	Rate	Male	Female	Male	Female
1999	856	0	3	9	24	151	600	69	3,282	64	1	2	13
1998	693	0	1	11	32	131	454	64	2,611	67	1	0	16
1997	604	0	2	2	25	111	393	71	2,276	73	2	5	14
1996	682	0	2	8	22	146	433	71	2,570	65	3	3	14
1995	781	1	4	4	25	158	504	85	2,943	64	3	4	13
1994	769	1	0	4	21	150	473	120	2,848	57	2	5	12
1993	940	0	1	7	17	190	577	148	3,481	58	2	7	10
Lincol	n												
			Popul	ation	Area S	q. Miles	Popul	ation per	Sq. Mi	le		County	,
			18,0	045	18	3.2		991.5			Pr	oviden	се
										Full-Tim	e Police	Employe	ee Data
	Crime							•••		•			
	Index			٨	a arou oto d			Motor		Sworn:	N	lon-Swo	rn:

Aggravated / Assault Burglary Vehicle Total Year Murder Rape Robbery Larceny Theft Rate Male Female Male Female 2,328 Ó 2,865 2 2 2 2 2 2 2 2,810 3 0 3,879 5 3 3 4,018 3 3,866 3,977

Municipal Profile Data - Actual offense seven year trend Listed by Municipality

Little C	Compt	on											
			Popul	ation	Area S	q. Miles	Popula	ation per	Sq. Mil	е	(County	,
			3,3	66	20).9		159.8			Ν	lewpor	t
										Full-Tim	e Police	Employe	ee Data
	Crime									_			
	Index							Motor	:	Sworn:	N	on-Swo	rn:
	Total			Ag	ggravated			Vehicle					
Year		Murder	Rape	Robbery	Assault	Burglary	Larceny	Theft	Rate	Male	Female	Male	Female
1999	46	1	0	0	1	18	24	2	1,367	9	0	1	3
1998	61	0	0	0	0	14	47	0	1,812	8	0	1	3
1997	47	0	0	0	2	8	35	2	1,396	8	0	1	3
1996	31	0	0	0	1	7	23	0	921	8	0	1	3
1995	40	0	0	0	0	7	32	1	1,198	8	0	2	2
1994	28	0	0	0	0	6	18	4	933	8	0	1	3
1993	52	0	0	0	0	12	35	5	1,733	8	0	1	3

Middletown

Population	Area Sq. Miles	Population per Sq. Mile	County
18,788	13.	1,496.9	Newport

Full-Time Police Employee Data

	Crime											Linbioy	cc Data
	Index Total			A	ggravated			Motor Vehicle		Sworn:	Ν	on-Swo	orn:
Year	I	Murder	Rape	Robbery	Assault	Burglary	Larceny	Theft	Rate	Male	Female	Male	Female
1999	507	0	6	3	9	66	405	18	2,699	35	3	2	2
1998	516	0	4	4	29	70	388	21	2,746	35	3	2	1
1997	513	0	5	5	19	75	397	12	2,730	34	3	2	2
1996	616	0	7	6	20	107	452	24	2,279	34	3	2	2
1995	427	0	2	3	19	56	334	13	2,850	35	3	1	2
1994	310	0	1	2	5	40	252	10	1,631	35	3	1	2
1993	575	0	5	5	146	43	353	23	3,026	35	3	1	2

Narrragansett

	-		Popul 14,9			q. Miles I.1	Popula	ation per 1,062.8		е		County ashingt	
										Full-Tim	e Police I	Employe	ee Data
	Crime									_			
	Index							Motor		Sworn:	N	on-Swo	rn:
	Total			A	ggravated			Vehicle					
Year	ľ	Murder	Rape	Robbery	Assault	Burglary	Larceny	Theft	Rate	Male	Female	Male	Female
1999	424	0	2	1	14	63	327	17	2,829	31	2	2	10
1998	471	0	5	1	18	90	331	26	3,143	32	2	1	7
1997	449	0	2	1	19	97	306	24	2,996	32	2	1	7
1996	449	1	1	3	29	102	299	14	2,996	32	2	1	6
1995	463	0	7	3	46	93	293	21	3,090	32	2	3	6
1994	512	0	3	2	69	120	293	25	3,413	32	2	3	6
1993	499	0	4	1	59	149	263	23	3,326	33	1	3	7



Municipal Profile Data - Actual offense seven year trend Listed by Municipality

. ...

New Shoreham

			Popul	ation	Area So	q. Miles	Popul	ation pe	r Sq. Mi	le		County	/
			83	6	9	.7		86.2			Wa	ashingt	on
										Full-Tim	e Police	Employ	ee Data
	Crime												
	Index							Motor		Sworn:	N	on-Swo	orn:
	Total			A	ggravated			Vehicle					
Year		Murder	Rape	Robbery		Burglary	Larceny	Theft	Rate	Male	Female	Male	Female
1999	145	0	0	0	14	10	112	9	17,344	4	0	0	0
1998	135	0	0	0	2	11	109	13	16,148	3	0	0	0
1997	139	0	0	0	4	16	109	10	16,627	3	0	1	4
1996	92	0	0	0	1	8	69	14	11,005	3	0	1	4
1995	113	0	0	0	3	12	93	5	13,517	3	0	0	2
1994	135	0	0	0	10	11	108	6	13,500	3	0	0	3
1993	119	0	0	0	3	7	107	2	11,900	3	0	0	4

. ...

Newport

Population	Area Sq. Miles	Population per Sq. Mile	County
27,455	7.9	3,501.	Newport

Full-Time Police Employee Data

	Crime												
	Index							Motor		Sworn:	N	on-Swo	orn:
	Total			A	ggravated			Vehicle					
Year		Murder	Rape	Robbery	Assault	Burglary	Larceny	Theft	Rate	Male	Female	Male	Female
1999	1,592	0	7	26	117	302	1,074	66	5,799	80	6	9	14
1998	1,814	0	14	32	166	434	1,102	66	6,607	81	4	8	14
1997	2,188	2	24	30	174	455	1,421	82	7,969	81	2	7	14
1996	2,115	0	12	47	187	501	1,281	87	7,704	87	2	8	14
1995	2,289	0	15	36	211	474	1,456	97	8,109	88	2	8	15
1994	2,165	0	14	40	225	508	1,308	70	7,732	88	3	8	14
1993	2,366	1	17	49	221	504	1,483	91	8,450	84	3	8	13

North Kingstown

			Popul	ation	Area S	q. Miles	Popula	ation per	Sq. Mil	е	(County	1
			23,7	786	43	3.7		544.3			Wa	ashingt	on
										Full-Tim	e Police I	Employe	ee Data
	Crime												
	Index							Motor		Sworn:	N	on-Swo	rn:
	Total			Ag	ggravated			Vehicle					
Year	I	Murder	Rape	Robbery	Assault	Burglary	Larceny	Theft	Rate	Male	Female	Male	Female
1999	488	2	5	2	27	114	316	22	2,110	47	1	3	7
1998	557	0	2	1	17	136	384	17	2,342	46	1	5	7
1997	687	0	2	1	27	158	463	36	2,888	46	2	3	5
1996	552	0	0	5	25	111	391	20	2,321	47	2	3	5
1995	591	0	1	1	48	153	353	35	2,485	47	2	5	6
1994	596	0	3	1	14	127	423	28	2,483	47	2	3	5
1993	576	0	0	0	18	131	402	25	2,400	48	1	5	6

Municipal Profile Data - Actual offense seven year trend Listed by Municipality

			Population Area Sq. Miles			q. Miles					County			
			32,0)90	5	.7		5,629.	8		Pr	oviden	се	
										Full-Tim	e Police	Employ	ee Data	
	Crime													
	Index							Motor		Sworn:	N	on-Swo	rn:	
	Total			Ag	ggravated			Vehicle						
Year		Murder	Rape	Robbery	Assault	Burglary	Larceny	Theft	Rate	Male	Female	Male	Female	
1999	548	1	8	9	26	132	305	67	1,708	65	4	13	9	
1998	560	1	11	3	35	126	321	63	1,745	63	4	14	9	
1997	560	0	8	9	23	125	309	86	1,745	65	5	14	10	
1996	742	0	7	21	39	165	425	85	2,312	66	5	15	10	
1995	819	0	10	15	46	215	440	93	2,552	63	5	13	10	
1994	942	1	8	17	54	251	462	149	2,943	60	3	12	8	
1993	946	0	9	13	58	216	508	142	2,956	51	2	11	7	

North Smithfield

Population	Area Sq. Miles	Population per Sq. Mile	County
10,497	24.	437.4	Providence

Full-Time Police Employee Data

	Crimo											Linbioy	cc Data
	Crime Index Total			A	ggravated			Motor Vehicle		Sworn:	Ν	on-Swo	orn:
Year		Murder	Rape	Robbery	Assault	Burglary	Larceny	Theft	Rate	Male	Female	Male	Female
1999	251	0	0	2	11	30	200	8	2,391	18	2	2	2
1998	252	0	3	0	14	54	163	18	2,401	18	2	2	2
1997	215	0	2	3	11	36	152	11	2,048	17	2	1	3
1996	235	0	1	0	42	39	133	20	2,239	14	2	1	3
1995	216	0	0	1	42	37	122	14	2,058	17	2	2	3
1994	202	0	0	1	43	32	117	9	2,020	16	2	2	3
1993	273	0	0	1	56	64	138	14	2,730	17	2	2	3

Pawtucket

			Popul 72,€			q. Miles .7	Popula	ation per 8,349.9		е		County oviden	
										Full-Tim	e Police I	Employe	e Data
	Crime Index Total	· · · · · · · · · · · · · · · · · · ·						Motor Vehicle		Sworn:	Ν	on-Swo	rn:
Year	1	Murder Rape Rob			00	Burglary	Larceny	Theft	Rate	Male	Female	Male	Female
1999	3,043	1	39	89	152	591	1,712	459	4,189	141	7	7	52
1998	2,701	0	33	67	194	528	1,471	408	3,718	133	6	16	22
1997	2,634	1	28	78	105	677	1,289	456	3,626	142	6	7	22
1996	3,137	0	27	110	153	857	1,583	407	4,318	142	6	6	21
1995	3,367	2	30	116	164	885	1,734	436	4,635	142	6	14	11
1994	3,448	4	25	107	150	931	1,690	541	4,723	141	4	12	18
1993	4,207	2	29	117	166	1,227	1,898	768	5,763	146	4	11	17



Municipal Profile Data - Actual offense seven year trend Listed by Municipality

Portsmouth

			Popul 17,3			q. Miles 3.2	Popula	ation per 723.2		le		County Vewpor	
										Full-Tim	e Police	Employ	ee Data
	Crime									_		_	
	Index	al Aggravated						Motor		Sworn:	N	on-Swo	orn:
	Total	al Aggravated Murder Rape Robbery Assault Burglar						Vehicle					
Year	Ν	Nurder	Rape	Robbery	Assault	Burglary	Larceny	Theft	Rate	Male	Female	Male	Female
1999	306	0	15	0	19	48	220	4	1,762	25	3	0	2
1998	343	0	8	0	25	62	240	8	1,975	26	3	0	1
1997	293	0	9	0	15	58	201	10	1,687	26	1	0	2
1996	300	0	3	3	9	46	226	13	1,728	26	1	0	2
1995	261	0	1	2	10	46	188	14	1,548	26	1	0	2
1994	271	0	2	0	21	44	180	24	1,594	27	0	0	2
1993	225	0	4	2	18	46	135	20	1,323	27	0	3	0

Providence

	Popul	ation	Area S	q. Miles	Popula	ation per	Sq. Mi	le		County	1
	160,	728	18	3.5		8,688.			Pr	oviden	се
								Full-Tim	e Police	Employ	ee Data
						Motor		Sworn:	N	on-Swo	rn:
			ggravated			Vehicle					
Murder	Rape	Robbery	Assault	Burglary	Larceny	Theft	Rate	Male	Female	Male	Female
26	80	463	572	2,101	6,637	2,277	7,563	434	30	30	55
16	88	362	582	2,140	5,992	2,011	6,963	432	33	25	60
12	101	421	474	2,317	5,881	2,110	7,040	435	33	15	23
16	77	445	495	2,934	6,720	2,419	8,154	408	27	19	47
25	98	570	530	3,534	7,150	2,092	8,710	394	28	21	49
21	115	554	631	3,606	6,286	2,468	8,497	422	28	21	44
22	114	636	601	4,240	6,433	3,116	9,417	384	26	5	35
	26 16 12 16 25 21	Murder Rape 26 80 16 88 12 101 16 77 25 98 21 115	Murder Rape Robbery 26 80 463 16 88 362 12 101 421 16 77 445 25 98 570 21 115 554	Aggravated Murder Rape Robbery Assault 26 80 463 572 16 88 362 582 12 101 421 474 16 77 445 495 25 98 570 530 21 115 554 631	Aggravated Murder Rape Robbery Assault Burglary 26 80 463 572 2,101 16 88 362 582 2,140 12 101 421 474 2,317 16 77 445 495 2,934 25 98 570 530 3,534 21 115 554 631 3,606	Aggravated Murder Rape Robbery Assault Burglary Larceny 26 80 463 572 2,101 6,637 16 88 362 582 2,140 5,992 12 101 421 474 2,317 5,881 16 77 445 495 2,934 6,720 25 98 570 530 3,534 7,150 21 115 554 631 3,606 6,286	160,728 18.5 8,688 Aggravated Motor Vehicle Murder Rape Robbery Assault Burglary Larceny Theft 26 80 463 572 2,101 6,637 2,277 16 88 362 582 2,140 5,992 2,011 12 101 421 474 2,317 5,881 2,110 16 77 445 495 2,934 6,720 2,419 25 98 570 530 3,534 7,150 2,092 21 115 554 631 3,606 6,286 2,468	Aggravated Motor Vehicle Vehicle Murder Rape Robbery Assault Burglary Larceny Theft Rate 26 80 463 572 2,101 6,637 2,277 7,563 16 88 362 582 2,140 5,992 2,011 6,963 12 101 421 474 2,317 5,881 2,110 7,040 16 77 445 495 2,934 6,720 2,419 8,154 25 98 570 530 3,534 7,150 2,092 8,710 21 115 554 631 3,606 6,286 2,468 8,497	160,728 18.5 8,688. Full-Tim Aggravated Murder Rape Robbery Assault Burglary Larceny Theft Rate Male 26 80 463 572 2,101 6,637 2,277 7,563 434 16 88 362 582 2,140 5,992 2,011 6,963 432 12 101 421 474 2,317 5,881 2,110 7,040 435 16 77 445 495 2,934 6,720 2,419 8,154 408 25 98 570 530 3,534 7,150 2,092 8,710 394 21 115 554 631 3,606 6,286 2,468 8,497 422	160,728 18.5 8,688. Pr Full-Time Police Motor Vehicle Murder Rape Robbery Assault Burglary Larceny Theft Rate Male Female 26 80 463 572 2,101 6,637 2,277 7,563 434 30 16 88 362 582 2,140 5,992 2,011 6,963 432 33 12 101 421 474 2,317 5,881 2,110 7,040 435 33 16 77 445 495 2,934 6,720 2,419 8,154 408 27 25 98 570 530 3,534 7,150 2,092 8,710 394 28 21 115 554 631 3,606 6,286 2,468 8,497 422 28	160,728 18.5 8,688. Providen Full-Time Police Employe Aggravated Sworn: Non-Sworn: Non-Sworn: Murder Rape Robbery Assault Burglary Larceny Theft Rate Male Female Male 26 80 463 572 2,101 6,637 2,277 7,563 434 30 30 16 88 362 582 2,140 5,992 2,011 6,963 432 33 25 12 101 421 474 2,317 5,881 2,110 7,040 435 33 15 16 77 445 495 2,934 6,720 2,419 8,154 408 27 19 25 98 570 530 3,534 7,150 2,092 8,710 394 28 21 21 115 554 631 3,606 6,286 2,468 8,497 422 28 21

Rhode Island State Police

			Popul	ation	Area S	q. Miles	Popula	ation per	Sq. Mi	le		County te Age		
	C rime e									Full-Tim	e Police I	Employ	ee Data	
	Crime Index Total			Aç	gravated			Motor Vehicle		Sworn:	Ν	on-Swo	orn:	
Year	Ν	Aurder	Rape	Robbery	Assault	Burglary	Larceny	Theft	Rate	Male	Female	Male	Female	
1999	498	2	30	14	56	58	311	27		180	17	26	19	
1998	449	0	22	5	34	56	300	32		189	17	25	19	
1997	539	3	39	7	78	77	307	28		168	13	25	17	
1996	467	1	36	4	92	78	224	32		179	14	25	16	
1995	613	0	23	0	129	89	317	55		188	13	31	12	
1994	579	3	22	3	103	92	285	71		193	14	25	17	
1993	539	3	21	5	60	87	308	55		167	13	25	18	

42

Richm	ond				Liste	d by Mu	nicipality						
(ICIIII	iona		Popul 5,3			q. Miles).6	Popul	ation per 131.8	-	e		County ashingto	'n
	Crime									Full-Tim	e Police	Employee	e Data
	Index Total			Δ.	ggravated			Motor Vehicle	;	Sworn:	Ν	Ion-Swori	n:
Year 1999 1998	Mur 89 126	der 0 0	Rape 0 1	Robbery 1 0		Burglary 10 14	Larceny 69 98	Theft 3	Rate 1,663 2,355	Male 7 7	Female 1 1	Male F 3 3	^r emale 2 2
1997	107	0	0	0	11	17	75	4	2,000	6	1	3	2
1996 1995 1994	87 93 93	0 0 0	2 0 0	0 0 1	7 11 35	13 12 12	62 64 45	3 6 0	1,626 1,738 1,860	6 6 5	0 0 0	1 1 1	2 1 0
1993	69	0	0	0	17	12	40	0	1,380	5	0	5	0
Scitua	te		_									_	
			Popul 9,7			q. Miles 3.7	Popul	ation per 201.1	Sq. Mil	e		County rovidenc	e
			0,1							Full-Tim	ne Police		
	Crime Index Total			A	ggravated			Motor Vehicle	:	Sworn:	Ν	Ion-Swori	n:
Year 1999	Mur 86	der 0	Rape 2	Robbery 0	Assault 3	Burglary 14	Larceny 63	Theft 4	Rate 878	Male 16	Female 1	Male F 3	emale ³
1998 1997	103 99	1 0	1 0	0 0	3 5	18 29	76 62	4 3	1,051 1,011	15 15	1 2	3 4	3 2
1996	125	0	1	0	5	30	82	7	1,276	14	1	3	2
1995 1994 1993	132 134 133	0 0 0	1 1 0	0 0 0	8 4 4	27 43 50	95 81 74	1 5 5	1,347 1,340 1,330	14 14 15	1 1 0	3 4 4	3 2 2
		Ū	Ū	Ũ	•	00		0	1,000	10	Ŭ		2
nith	field		Popul			q. Miles	Popul	ation per	•	е		County	-
			19,1	163	20	6.6		720.4		Full-Tim	Pi ne Police	rovidenc	
	Crime Index Total			٨	ggravated			Motor Vehicle		Sworn:		Ion-Swori	
Year	Mur		Rape	Robbery	Assault	Burglary	Larceny	Theft	Rate		Female	Male F	
1999 1998	299 308	0 1	1 2	2 2	5 9	45 36	227 243	19 15	1,560 1,607	35 37	1 1	4 5	6 5
1997 1996	281 313	0 0	3 1	2 1	8 11	51 65	191 211	26 24	1,466 1,633	34 34	0 0	4 4	5 5
1995	282	1	2	1	12	38	202	26	1,472	36	0	5	4
1994	260 282	0 0	2 4	5 3	10 8	58 54	156 170	29 43	1,368 1,484	36 36	0 0	4 5	5 3

Municipal Profile Data - Actual offense seven year trend



Municipal Profile Data - Actual offense seven year trend Listed by Municipality

South Kingstown

			Popul	ation	Area S	q. Miles	Popula	ation per	Sq. Mi	le		County	/
			24,6	531	57	7.1		431.4			Wa	ashing	ton
										Full-Tim	e Police	Employ	ee Data
	Crime									-			
	Index		Aggravated				Motor		Sworn:	N	lon-Swc	orn:	
	Total		Rape Robbery Assault Burgla					Vehicle					
Year		Murder	Rape	Robbery	Assault	Burglary	Larceny	Theft	Rate	Male	Female	Male	Female
1999	559	0	11	5	9	118	379	37	2,269	41	2	9	9
1998	606	0	3	3	16	135	403	46	2,460	42	2	3	6
1997	493	1	5	4	9	133	312	29	2,002	42	2	7	7
1996	525	0	3	2	12	113	374	21	2,131	42	2	7	7
1995	629	0	10	1	13	90	484	31	2,554	42	2	7	7
1994	494	0	9	3	17	104	337	24	1,976	41	2	7	7
1993	459	0	9	2	12	91	323	22	1,836	41	2	8	6

Tiverton

			Popul 14,4			q. Miles 9.4	Popul	ation per 486.8	•	le		County Jewpor	
										Full-Tim	e Police	Employ	ee Data
				Ad	ggravated			Motor Vehicle		Sworn:	Ν	on-Swo	rn:
Year		Murder	Rape	Robbery		Burglary	Larceny	Theft	Rate	Male	Female	Male	Female
1999	225	0	3	1	4	51	160	6	1,469	23	1	6	3
1998	273	0	1	1	13	67	181	10	1,883	23	1	6	3
1997	263	1	2	4	13	60	171	12	1,814	23	1	6	3
1996	265	1	3	0	17	48	181	15	1,828	22	1	4	3
1995	352	0	1	4	2	96	232	17	2,359	22	1	6	3

30 2,178

34 2,642

University of Rhode Island

	-		Popul	ation	Area S	q. Miles	Popula	ation per	Sq. Mi	le		County te Age	
										Full-Tim	e Police I	Employ	ee Data
	Crime Index Total	Jurder Rape Robbery			ggravated			Motor Vehicle		Sworn:	Ν	on-Swo	orn:
Year	I	Murder	Rape	Robbery	Assault	Burglary	Larceny	Theft	Rate	Male	Female	Male	Female
1999	271	0	2	1	1	13	248	6		16	3	24	13
1998	239	0	0	1	3	15	216	4		13	3	5	7
1997	234	0	0	0	3	12	212	7		12	3	4	8
1996	270	0	1	0	4	18	243	4		13	3	4	6
1995	280	0	0	0	2	19	251	8		12	4	3	8
1994	277	0	0	0	6	25	236	10		13	4	8	5
1993	260	0	0	0	6	16	235	3		15	5	5	6

Warren Population Area Sq. Miles Population per Sq. Mile County 11,321 6.2 1,836.3 Full-Time Poice Furstol Full-Time Poice Full-Time Poice Full-Time Poice Year Murder Rape Robbery Assaut Burglay Larceny Theti Rate Male Fee 1999 287 0 12 0 11 23 237 11 2,694 21 0 4 1996 388 0 7 3 14 56 296 12 3,42 21 0 4 1996 388 0 7 3 14 56 296 12 3,42 4 2,50 21 0 3 1993 360 0 1 0 6 280 18 3,272 21 0 4 1995 2,971 1 <t< th=""><th></th><th></th><th></th><th>Munici</th><th></th><th></th><th> Actual c nicipality </th><th></th><th>seven</th><th>year tre</th><th>end</th><th></th><th></th></t<>				Munici			 Actual c nicipality 		seven	year tre	end		
$\begin{tabular}{ c c c c c c c c c c c c c c c c c c c$	Warrer	n	-			-	Popul	-	-	ile		-	-
$\begin{tabular}{ c c c c c c c c c c c c c c c c c c c$			11,	321	6	.2		1,836.	3	F U T	Dulia		
Total Aggravated Vehicle 1999 287 0 12 0 11 23 237 4 2,535 22 0 4 1998 305 0 9 1 22 29 233 11 2,694 21 0 4 1996 388 0 7 3 14 56 296 12 3,427 21 0 4 1996 388 0 1 0 1 47 229 19 2,609 21 0 3 1994 369 0 0 0 61 280 18 3,272 21 0 4 Warwited Population Area Sq. Miles Population per Sq. Mile County 85,823 35.5 2,406.4 Kent Kent Full-Time Police Employee I Mate Feat Mate Feat Mate Feat Mate		Crime								Full-Lim	ne Police	Employ	ee Data
$\begin{array}{c c c c c c c c c c c c c c c c c c c $				A	ggravated					Sworn:	Ν	lon-Swo	orn:
$\begin{array}{c c c c c c c c c c c c c c c c c c c $				Robbery	Assault								
$\begin{array}{c c c c c c c c c c c c c c c c c c c $													
$\begin{array}{c c c c c c c c c c c c c c c c c c c $													2
$\begin{array}{c ccccccccccccccccccccccccccccccccccc$													2
$\begin{array}{c c c c c c c c c c c c c c c c c c c $													3
$\begin{array}{c c c c c c c c c c c c c c c c c c c $													
$ \begin{array}{c c c c c c c c c c c c c c c c c c c $	1993	360 0											2
$ \begin{array}{c c c c c c c c c c c c c c c c c c c $	Narwi	ck											
$\begin{array}{c ccccccccccccccccccccccccccccccccccc$		-	Popu	lation	Area S	q. Miles	Popul	ation per	Sq. M	ile		Count	v
$\begin{array}{c ccccccccccccccccccccccccccccccccccc$			•			-	-1 -	-	-			-	/
$\begin{tabular}{ c c c c c c c c c c c c c c c c c c c$		Crime								Full-Tim	ne Police	Employ	ee Data
Year Murder Rape Robbery Assault Burglary Larceny Theft Rate Male Female Male		Index		•	aarovotod					Sworn:	Ν	lon-Swa	orn:
1999 2,770 0 16 20 126 355 2,026 227 3,228 158 14 18 1998 2,911 1 13 21 146 362 2,114 254 3,392 161 11 19 1997 3,140 2 14 25 163 437 2,209 290 3,659 160 11 18 1996 3,422 1 17 29 195 461 2,397 322 3,987 154 11 19 1995 3,770 1 12 23 206 527 2,654 347 4,413 155 10 21 1993 3,960 3 17 35 308 517 2,444 636 4,658 159 8 24 West Greenwich Full-time Police Employee I Crime Rape Robbery Assault Burglary Larceny Thet Rate Male Female Male Female Male Female	Year		Rape		00	Burglary	Larcenv		Rate	Male	Female	Male	Female
1997 3,140 2 14 25 163 437 2,209 290 3,659 160 11 18 1996 3,422 1 17 29 195 461 2,397 322 3,987 154 11 19 1995 3,770 1 12 23 206 527 2,654 347 4,413 155 10 21 1994 3,891 2 14 33 283 435 2,604 520 4,577 157 10 24 1993 3,960 3 17 35 308 517 2,444 636 4,658 159 8 24 West Greenwich Vest Population Area Sq. Miles Population per Sq. Mile County 3,963 50.6 69. Kent Kent Full-Time Police Employee I Year Murder Rape Robbery Assault Burglary Larceny Theft Rate Male Female Male Female Male F													35
1996 3,422 1 17 29 195 461 2,397 322 3,987 154 11 19 1995 3,770 1 12 23 206 527 2,654 347 4,413 155 10 21 1994 3,891 2 14 33 283 435 2,604 520 4,577 157 10 24 1993 3,960 3 17 35 308 517 2,444 636 4,658 159 8 24 West Greenwich Population Area Sq. Miles Population per Sq. Mile County 3,963 50.6 69. Kent Kent Kent Kent Kent Kent Kent Kent Non-Sworn: Non-Sworn: Non-Sworn: Non-Sworn: Non-Sworn: Kent	1998		13	21	146	362					11	19	30
1995 3,770 1 12 23 206 527 2,654 347 4,413 155 10 21 1994 3,891 2 14 33 283 435 2,604 520 4,577 157 10 24 1993 3,960 3 17 35 308 517 2,444 636 4,658 159 8 24 West Greenwich Population Area Sq. Miles 3,963 Population per Sq. Mile County Kent Kent Crime Index Aggravated Vehicle Vehicle Vehicle Non-Sworn: Non-Sworn: 1999 75 0 0 1 21 52 1 1,893 8 0 2 1998 79 0 0 1 20 55 3 1,993 8 0 2 1997 90 0 0 1 3 39 34 3 2,019 7 0 2 1996 80 0 0 2 63 2	1997	3,140 2	14	25	163	437	2,209	290	3,659	160	11	18	30
1994 3,891 2 14 33 283 435 2,604 520 4,577 157 10 24 1993 3,960 3 17 35 308 517 2,444 636 4,658 159 8 24 West Greenwich Population Area Sq. Miles 50.6 Population per Sq. Mile County 69. Kent Full-Time Police Employee I Motor Sworn: Non-Sworn: Total Aggravated Vehicle Vehicle Vehicle Vehicle 11,893 8 0 2 1999 75 0 0 1 21 52 1 1,893 8 0 2 1998 79 0 0 1 20 55 3 1,993 8 0 2 1997 90 0 0 1 3 39 34 3 2,019 7 0 2 1995 108 0 0 21 22 63 2 3,093		-,										-	-
1993 3,960 3 17 35 308 517 2,444 636 4,658 159 8 24 West Greenwich Population Area Sq. Miles 3,963 Population per Sq. Mile 69. County Kent Superior of the second system Index Motor Sworn: Non-Sworn: Total Aggravated Vehicle Year Murder Rape Robbery Assault Burglary Larceny Theft Rate Male Female Male		,							,				31
West Greenwich Population 3,963 Area Sq. Miles 50.6 Population per Sq. Mile 69. County Kent Full-Time Police Employee I Crime Index Total Aggravated Aggravated Vehicle Year Murder Rape Robbery Assault Burglary Larceny Theft Rate Male Female Male Female 1999 75 0 0 1 21 52 1 1,893 8 0 2 1998 79 0 0 1 20 55 3 1,993 8 0 2 1997 90 0 0 2 20 66 2 2,271 9 0 5 1996 80 0 0 1 3 39 34 3 2,019 7 0 2 1995 108 0 0 21 22 63 2 3,093 7 0 2 1994		,											
Population 3,963 Area Sq. Miles 50.6 Population per Sq. Mile 69. Null Full-Time Police County Kent r Crime Index Total	1993	3,960 3	17	35	308	517	2,444	636	4,658	159	8	24	31
3,963 50.6 69. Kent Full-Time Police Employee Index Crime Index Total Aggravated Vehicle Year Murder Rape Robbery Assault Burglary Larceny Theft Rate Male Female Male Femal	Nest C	Greenwich											
Full-Time Police Employed I Crime Index Total Motor Sworn: Non-Sworn: Year Murder Rape Robbery Assault Burglary Larceny Theft Rate Male Female Male Female 1999 75 0 0 0 1 21 52 1 1,893 8 0 2 1998 79 0 0 0 1 20 55 3 1,993 8 0 2 1997 90 0 0 1 20 55 3 1,993 8 0 2 1996 80 0 0 1 3 39 34 3 2,019 7 0 2 1995 108 0 0 21 22 63 2 3,093 7 0 2 1994 127 0 0 42 22 61 2 4,233 7 0 2			Popu	lation	Area S	q. Miles	Popul	ation per	^r Sq. M	ile		County	y
Crime Index Total Aggravated Motor Sworn: Non-Sworn: Year Murder Rape Robbery Assault Burglary Larceny Theft Rate Male Female Male Female			3,9	963	50	0.6		69.				Kent	
Index Total Aggravated Motor Sworn: Non-Sworn: Year Murder Rape Robbery Assault Burglary Larceny Theft Rate Male Female Ma		Crime								Full-Tim	ne Police	Employ	ee Data
YearMurderRapeRobberyAssaultBurglaryLarcenyTheftRateMaleFemaleMaleFemaleMaleFemale1999750001215211,8938021998790001205531,9938021997900002206622,2719051996800013393432,01970219951080021226323,093702199412700042226124,233702		Index		А	aaravated					Sworn:	Ν	lon-Swo	orn:
1999750001215211,8938021998790001205531,9938021997900002206622,2719051996800013393432,01970219951080021226323,093702199412700042226124,233702			Rape		Assault	Burglary	Larceny		Rate	Male	Female		
1998 79 0 0 1 20 55 3 1,993 8 0 2 1997 90 0 0 2 20 66 2 2,271 9 0 5 1996 80 0 0 1 3 39 34 3 2,019 7 0 2 1995 108 0 0 21 22 63 2 3,093 7 0 2 1994 127 0 0 42 22 61 2 4,233 7 0 2			0	Ó	1	21		1	1,893	8	0	2	3
1996800013393432,019702199510800021226323,093702199412700042226124,233702												2	3
1995 108 0 0 21 22 63 2 3,093 7 0 2 1994 127 0 0 42 22 61 2 4,233 7 0 2													
1994 127 0 0 0 42 22 61 2 4,233 7 0 2													
												2	3 3
	1000	100 0	0	Ŭ	10	17	00	5	0,400	1	0	Z	0

Municipal Profile Data - Actual offense seven year trend



Municipal Profile Data - Actual offense seven year trend Listed by Municipality

West Warwick

			Popul 29,2			q. Miles .9	Popula	ation per 3.704.8	•	le		County Kent	/
			29,2	200	'	.9		3,704.0	0			Nem	
										Full-Tim	e Police	Employ	ee Data
	Crime												
	Index							Motor		Sworn:	N	on-Swo	orn:
	Total		Aggravated Rape Robbery Assault Burglary					Vehicle					
Year		Murder	r Rape Robbery Assault Burglary			Larceny	Theft	Rate	Male	Female	Male	Female	
1999	837	0	12	8	40	121	608	48	2,935	54	3	6	7
1998	956	0	12	13	192	122	563	54	3,267	57	3	3	3
1997	1,320	0	4	7	447	174	641	47	4,511	60	3	3	3
1996	1,281	1	3	7	424	170	616	60	4,378	59	3	3	3
1995	1,325	1	2	7	394	208	653	60	4,527	58	3	3	3
1994	1,155	0	5	8	250	162	659	71	3,982	53	3	3	3
1993	1,037	0	4	4	139	222	601	67	3,575	52	3	3	3

Westerly

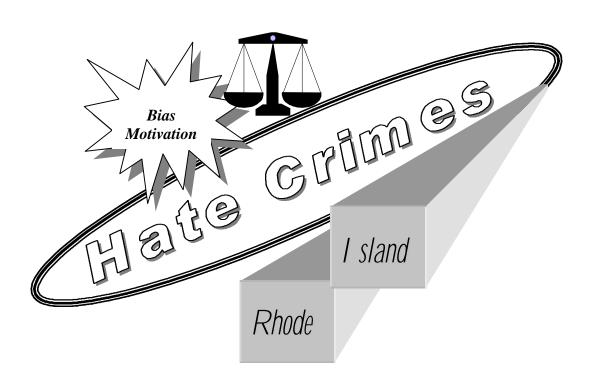
•	Population	Area Sq. Miles	Population per Sq. Mile	County
	21,605	30.1	717.8	Washington

Full-Time Police Employee Data

	Crime												oo Dala
	Index							Motor		Sworn:	N	on-Swo	orn:
	Total			A	ggravated			Vehicle					
Year	I	Murder	Rape	Robbery	Assault	Burglary	Larceny	Theft	Rate	Male	Female	Male	Female
1999	350	0	3	1	11	76	244	15	1,620	40	2	8	2
1998	296	0	1	3	11	68	203	10	1,370	36	2	8	3
1997	305	0	3	4	7	68	208	15	1,412	37	2	6	3
1996	367	0	2	1	2	81	266	15	1,699	36	2	7	3
1995	375	1	0	1	21	86	249	17	1,736	36	2	6	3
1994	376	0	0	2	4	102	245	23	1,709	36	2	5	3
1993	329	2	0	2	10	84	214	17	1,495	35	2	7	3

Woonsocket

			Popul	Population		Area Sq. Miles		ation per	Sq. Mil	е	County			
			43,8	377	7.7		5,698.3				Providence			
										Full-Tim	e Police I	Employe	e Data	
	Crime													
	Index							Motor Sworn		Sworn:	Non-Sworn:			
	Total	A		ggravated			Vehicle							
Year	I	Murder	Rape	Robbery	Assault	Burglary	Larceny	Theft	Rate	Male	Female	Male	Female	
1999	1,064	0	16	19	87	313	535	94	2,425	98	3	13	7	
1998	1,056	3	20	27	104	256	527	119	2,407	98	3	13	4	
1997	1,239	1	21	22	122	269	671	133	2,824	94	3	14	2	
1996	1,196	1	5	42	99	248	698	103	2,726	95	3	7	1	
1995	1,095	1	5	28	78	251	636	96	2,496	96	3	6	1	
1994	1,128	3	13	16	116	288	567	125	2,563	99	3	8	1	
1993	1,125	1	11	27	104	238	626	118	2,556	102	3	7	1	





DEFINITION Provided By U.S. Department of Justice Federal Bureau of Investigation

A hate crime, also known as a bias crime, is a criminal offense committed against a person, property, or society which is motivated, in whole or part, by the offender s bias against a race, religion, disability, sexual orientation, or ethnicity/national origin.

Hate Crimes Reported



	# of Incidents		# of Incidents
Barrington	0	Newport	0
Bristol	0	North Kingstown	0
Brown University	6	North Providence	0
Burrillville	0	North Smithfield	0
Central Falls	0	Pawtucket	3
Charlestown	0	Portsmouth	1
Coventry	0	Providence	22
Cranston	1	Richmond	0
Cumberland	1	Scituate	0
East Greenwich	0	Smithfield	0
East Providence	1	South Kingstown	0
Foster	0	State Police	0
Glocester	0	Tiverton	0
Hopkinton	0	URI	0
Jamestown	0	Warren	0
Johnston	0	Warwick	5
Lincoln	0	West Greenwich	0
Little Compton	0	West Warwick	0
Middletown	0	Westerly	0
Narragansett	0	Woonsocket	1
New Shoreham	0	Total	41

Uniform Crime Reports



OFFENSE	1999	1998	1997	1996	1995	1994	1993	1992
Murder	0	0	0	0	0	0	0	0
Forcible Rape	0	0	0	0	1	0	0	0
Robbery	0	1	2	0	0	0	0	1
Aggravated Assault	3	4	0	4	3	1	4	3
Burglary	0	0	1	0	0	1	0	0
Larceny-Theft	1	0	1	0	2	0	1	0
Motor Vehicle Theft	0	0	0	0	0	0	0	0
Arson	0	0	0	0	0	0	1	0
Simple Assault	6	4	7	2	6	3	17	13
Intimidation	27	15	17	15	33	25	28	30
Destruction/Damage/Vandalism	6	8	16	22	12	7	11	14
TOTAL	43	32	44	43	57	37	62	61

LOCATION OF INCIDENT	1999	1998	1997	1996	1995	1994	1993	1992
Air/Bus/Train Terminal	0	0	0	1	0	0	0	0
Bank/Savings and Loan	1	0	1	1	0	0	0	0
Bar/Night Club	2	0	0	0	0	1	0	0
Church/Synagogue/Temple	0	0	3	1	1	1	0	2
Commercial/Office Building	0	0	2	0	2	0	1	1
Construction Site	0	0	0	0	0	1	0	0
Convenience Store	0	1	1	0	1	0	1	0
Department/Discount Store	2	0	0	0	0	0	1	0
Drug Store/Dr.'s Office/Hospital	0	0	0	0	0	0	0	0
Field/Woods	0	0	1	1	0	1	0	1
Government/Public Building	1	1	0	1	1	5	1	2
Grocery/Supermarket	0	0	0	0	2	0	1	1
Highway/Road/Alley/Street	10	7	7	9	10	0	14	15
Hotel/Motel/etc.	0	0	0	0	0	0	0	0
Jail/Prison	0	0	0	0	0	0	0	0
Lake/Waterway	0	0	0	0	0	0	0	0
Liquor Store	0	0	0	0	0	0	0	0
Parking Lot/Garage	0	0	2	2	0	1	1	1
Rental Storage Facility	0	0	0	0	0	0	0	0
Residence/Home	17	13	16	10	11	16	22	9
Restaurant	0	2	0	0	1	1	0	2
School/College	8	7	10	12	18	9	18	17
Service/Gas Station	0	0	0	1	0	1	0	0
Specialty Store(TV, Fur, etc.)	1	0	0	0	1	0	0	1
Other/Unknown	1	0	1	1	9	0	3	9
TOTAL	43	31	44	40	57	37	63	61

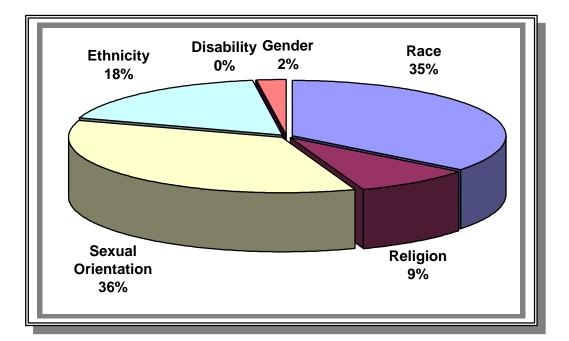
のという目的に入れてい	
	Reports
	Crimo
	Miform

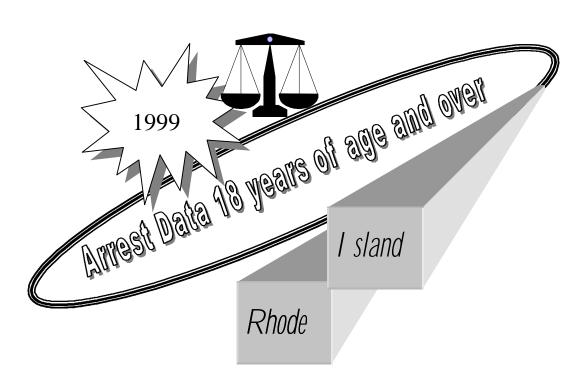
TOTAL	44	34	44	41	57	37	64	6
Anti-Female	0	1	0	1	n/a	n/a	n/a	n/
Anti-Male	1	0	0	0	n/a	n/a	n/a	n/
Gender:								
Anti-Mental Disability	0	0	0	0	n/a	n/a	n/a	n/
Anti-Physical Disability	0	0 0	0 0	1	n/a	n/a	n/a	n/
Disability:	0	0	0	1	. /	. /	. /	
Anti-Heterosexual	0	0	1	0	0	0	0	
Anti-Homosexual (Gay/Lesbian)	2	0	1	0	5	0	2	
Anti-Female Homosexual (Lesbian)	1	0	2	1	3	0	1	
Anti-Male Homosexual (Gay)	13	4	8	4	6	2	4	
Sexual Orientation:								
Anti-Atheism/Agnosticism	0	0	0	0	0	0	0	
Anti-Multi-Religious Group	0	2	0	0	0	0	0	
Anti-Other Religion	0	2	1	1	0	0	1	
Anti-Islamic (Moslem)	0	1	0	0	0	0	0	
Anti-Protestant	0	0	1	0	0	1	0	
Anti-Catholic	0	0	0	0	1	0	0	
Anti-Jewish	4	3	7	10	14	10	14	
Religious:								
Anti-Other Ethnicity	1	1	1	0	0	3	0	
Anti-Hispanic	6	3	0	2	3	0	3	
Anti-Arab	1	0	0	0	0	0	0	
Ethnicity/National Origin:								
Anti-Multi - Racial Group	0	0	0	0	1	0	1	
Anti-Asian/Pacific Islander	1	1	4	2	3	6	3	
Anti-American Indian/Alaskan Native	0	0	0	0	0	0	0	
Anti-Black	11	13	17	15	12	12	27	2
Anti-White	3	3	1	4	9	3	8	1
Racial:								
BIAS MOTIVATION	1999	1998	1997	1996	1995	1994	1993	199
BIAS MOTIVATION	1999	1998	1997	1996	1995	1994	1993	1



52

Bias-Motivated Offenses for 1999 Percent Distribution







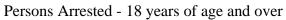
State Wide Summary Report

Persons Arrested by Race Summary - 18 years of age and over

		1 18 Years of Age and Over	White	Black	Am. Indian or Alaskan Native	Asian or Pacific Islander
01A	Murder and Nonnegligent Manslaughter	23	14	1	0	8
01B	Manslaughter by Negligence	2	1	1	0	0
02	Forcible Rape	116	97	18	0	1
03	Robbery	151	99	50	0	2
04	Aggravated Assault	637	505	122	1	9
05	Burglary-Breaking or Entering	458	389	67	0	2
06	Larceny-Theft (Except Motor Vehicle Theft)	2,064	1,668	361	9	26
07	Motor Vehicle Theft	237	150	84	1	2
08	Other Assaults (Return A-5e)	4,651	3,816	779	21	35
09	Arson	41	40	1	0	0
10	Forgery and Counterfeiting	155	127	27	1	0
11	Fraud	929	827	98	1	3
12	Embezzlement	93	74	18	1	0
13	Stolen Property: Buying, Receiving, Possessing	335	271	63	0	1
14	Vandalism	956	802	139	4	11
15	Weapons: Carrying, Possessing, etc.	286	197	85	2	2
16	Prostitution and Commercialized Vice	392	276	107	6	3
17	Sex Offenses (Except Forcible Rape/Prostitution)	189	174	13	0	2
18A	Sale/Manufacturing: Opium or Cocaine	1,018	635	372	3	8
18B	Sale/Manufacturing: Marijuana	210	153	53	1	3
18C	Sale/Manufacturing: Synthetic Narcotics	11	11	0	0	0
18D	Sale/Manufacturing: Other Dang Non-Narcotic	27	24	3	0	0
18E	Possession: Opium or Cocaine	586	429	154	3	0
18F	Possession: Marijuana	1,604	1,380	213	7	4
18G	Possession: Synthetic Narcotics	44	41	3	0	0
18H	Possession: Other Dang Non-Narcotic Drugs	70	60	10	0	0
19A	Gambling: Bookmaking	60	43	1	0	16
19B	Gambling: Numbers/Lottery	2	2	0	0	0
19C	Gambling: Other	6	6	0	0	0
20	Offenses Against Family and Children	295	264	28	2	1
21	Driving Under the Influence	1,867	1,765	92	5	5
22	Liquor Laws	1,109	1,016	86	2	5
23	Drunkenness	31	27	2	0	2
24	Disorderly Conduct	1,937	1,653	269	7	8
25	Vagrancy	93	81	11	1	0
26	All Other Offenses (Except Traffic)	11,700	9,516	2,102	54	28
27	Suspicion	188	157	22	0	9
	Grand Total	32,573	26,790	5,455	132	196

Persons Arrested - 18 years of age and over

		Total	White	Black	Am. Indian or Alaskan Native	Asian or Pacific Islander
	INGTON					
	Aggravated Assault	5	5	0	0	0
05	Burglary-Breaking or Entering	4	4	0	0	0
	Larceny-Theft (Except Motor Vehicle Theft)	4	4	0	0	0
08	Other Assaults (Return A-5e)	25	25	0	0	0
10	Forgery and Counterfeiting	1	1	0	0	0
11	Fraud	2	2	0	0	0
14	Vandalism	7	7	0	0	0
15	Weapons: Carrying, Possessing, etc.	3	3	0	0	0
18B	Sale/Manufacturing: Marijuana	2	1	1	0	0
18E	Possession: Opium or Cocaine	1	1	0	0	0
18F	Possession: Marijuana	4	4	0	0	0
21	Driving Under the Influence	6	6	0	0	0
22	Liquor Laws	5	5	0	0	0
24	Disorderly Conduct	8	7	1	0	0
25	Vagrancy	1	0	1	0	0
26	All Other Offenses (Except Traffic)	67	61	6	0	0
ТО	TAL ARRESTS FOR BARRINGTON	145	136	9	0	0
BRIST		_				
	Forcible Rape	2	2	0	0	0
	Robbery	4	3	1	0	0
	Aggravated Assault	8	8	0	0	0
	Burglary-Breaking or Entering	5	5	0	0	0
	Larceny-Theft (Except Motor Vehicle Theft)	8	6	2	0	0
	Other Assaults (Return A-5e)	69	68	1	0	0
	Arson	2	2	0	0	0
	Forgery and Counterfeiting	2	2	0	0	0
	Fraud	1	1	0	0	0
	Stolen Property: Buying, Receiving, Possessing	1	1	0	0	0
14	Vandalism	11	10	0	1	0
15	Weapons: Carrying, Possessing, etc.	1	1	0	0	0
18B	Sale/Manufacturing: Marijuana	8	8	0	0	0
18E	Possession: Opium or Cocaine	4	3	1	0	0
18F	Possession: Marijuana	42	40	1	1	0



Persons Arrested - 18 yea	Total	White	Black	Am. Indian or Alaskan Native	Asian or Pacific Islander
18H Possession: Other Dang Non-Narcotic Drugs	1	1	0	0	0
20 Offenses Against Family and Children	6	6	0	0	0
21 Driving Under the Influence	42	42	0	0	0
22 Liquor Laws	20	20	0	0	0
24 Disorderly Conduct	26	26	0	0	0
25 Vagrancy	1	1	0	0	0
26 All Other Offenses (Except Traffic)	101	96	5	0	0
TOTAL ARRESTS FOR BRISTOL	365	352	11	2	0
BROWN UNIVERSITY 04 Aggravated Assault	5	3	1	0	1
06 Larceny-Theft (Except Motor Vehicle Theft)	10	6	3	0	1
08 Other Assaults (Return A-5e)	13	11	2	0	0
12 Embezzlement	1	1	0	0	0
14 Vandalism	4	3	0	0	1
15 Weapons: Carrying, Possessing, etc.	1	1	0	0	0
18F Possession: Marijuana	4	4	0	0	0
18G Possession: Synthetic Narcotics	1	1	0	0	0
24 Disorderly Conduct	6	4	2	0	0
26 All Other Offenses (Except Traffic)	8	6	2	0	0
27 Suspicion	32	25	6	0	1
TOTAL ARRESTS FOR BROWN UNIVERSITY	85	65	16	0	4
BURRILLVILLE 02 Forcible Rape	3	3	0	0	0
03 Robbery	3	3	0	0	0
04 Aggravated Assault	4	4	0	0	0
05 Burglary-Breaking or Entering	2	2	0	0	0
06 Larceny-Theft (Except Motor Vehicle Theft)	7	6	0	1	0
08 Other Assaults (Return A-5e)	52	52	0	0	0
10 Forgery and Counterfeiting	2	2	0	0	0
11 Fraud	2	2	0	0	0
14 Vandalism	15	15	0	0	0
15 Weapons: Carrying, Possessing, etc.	2	2	0	0	0
17 Sex Offenses (Except Forcible Rape/Prostitution)	3	3	0	0	0
18B Sale/Manufacturing: Marijuana	1	1	0	0	0

aports

Persons	Arrested	_	18	vears	of	age	and	over	r
1 01 50 115	Allesicu	-	10	years	01	age	anu	Uvu	-

Persons Arrested - 18 years	s of age a	nd over				12
	Total	White	Black	Am. Indian or Alaskan Native	Asian or Pacific Islander	Ceports
18D Sale/Manufacturing: Other Dang Non-Narcotic	3	3	0	0	0	
18E Possession: Opium or Cocaine	3	2	1	0	0	2
18F Possession: Marijuana	12	12	0	0	0	
20 Offenses Against Family and Children	1	1	0	0	0	101
21 Driving Under the Influence	29	29	0	0	0	
22 Liquor Laws	12	12	0	0	0	2
24 Disorderly Conduct	9	9	0	0	0	1 a
25 Vagrancy	1	1	0	0	0	
26 All Other Offenses (Except Traffic)	112	111	1	0	0	2
TOTAL ARRESTS FOR BURRILLVILLE	278	275	2	1	0	0
CENTRAL FALLS 02 Forcible Rape	4	3	1	0	0	
03 Robbery	11	11	0	0	0	
04 Aggravated Assault	34	28	6	0	0	
05 Burglary-Breaking or Entering	6	6	0	0	0	
06 Larceny-Theft (Except Motor Vehicle Theft)	15	11	4	0	0	
07 Motor Vehicle Theft	5	4	. 1	0	0	
08 Other Assaults (Return A-5e)	153	130	20	° 3	0	
10 Forgery and Counterfeiting	8	7		0	0	
11 Fraud	1	1	0	0	0	
12 Embezzlement	1	1	0	0	0	
14 Vandalism	33	30	3	0	0	
15 Weapons: Carrying, Possessing, etc.	6	6	0	0	0	
16 Prostitution and Commercialized Vice	19	17	2	0	0	
17 Sex Offenses (Except Forcible Rape/Prostitution)	3	2	1	0	0	
18A Sale/Manufacturing: Opium or Cocaine	16	14	2	0	0	
18B Sale/Manufacturing: Marijuana	2	2	0	0	0	
18E Possession: Opium or Cocaine	25	19	5	1	0	
18F Possession: Marijuana	25	22	3	0	0	
18H Possession: Other Dang Non-Narcotic Drugs	1	1	0	0	0	
21 Driving Under the Influence	93	78	15	0	0	
22 Liquor Laws	9	8	1	0	0	
24 Disorderly Conduct	50	41	9	0	0	
25 Vagrancy	4	2	1	1	0	

Persons Arrested - 18 years of age and over

Persons Arrested - 18 year	rs of age a	nd over		A	A
	Total	White	Black	Am. Indian or Alaskan Native	Asian or Pacific Islander
26 All Other Offenses (Except Traffic)	588	490	97	1	0
TOTAL ARRESTS FOR CENTRAL FALLS	1,112	934	172	6	0
CHARLESTOWN			0		0
02 Forcible Rape	1	1	0	0	0
04 Aggravated Assault	11	11	0	0	0
05 Burglary-Breaking or Entering	9	9	0	0	0
06 Larceny-Theft (Except Motor Vehicle Theft)	5	5	0	0	0
07 Motor Vehicle Theft	2	2	0	0	0
08 Other Assaults (Return A-5e)	35	35	0	0	0
11 Fraud	46	44	1	1	0
15 Weapons: Carrying, Possessing, etc.	1	1	0	0	0
18F Possession: Marijuana	8	8	0	0	0
18H Possession: Other Dang Non-Narcotic Drugs	1	1	0	0	0
20 Offenses Against Family and Children	7	7	0	0	0
21 Driving Under the Influence	15	15	0	0	0
22 Liquor Laws	6	6	0	0	0
24 Disorderly Conduct	14	14	0	0	0
26 All Other Offenses (Except Traffic)	120	108	7	5	0
TOTAL ARRESTS FOR CHARLESTOWN	281	267	8	6	0
COVENTRY					
02 Forcible Rape	2	2	0	0	0
03 Robbery	1	1	0	0	0
04 Aggravated Assault	11	10	1	0	0
05 Burglary-Breaking or Entering	1	1	0	0	0
06 Larceny-Theft (Except Motor Vehicle Theft)	69	65	3	0	1
07 Motor Vehicle Theft	2	1	1	0	0
08 Other Assaults (Return A-5e)	111	107	4	0	0
10 Forgery and Counterfeiting	5	5	0	0	0
11 Fraud	79	75	4	0	0
12 Embezzlement	7	6	1	0	0
13 Stolen Property: Buying, Receiving, Possessing	13	13	0	0	0
14 Vandalism	31	31	0	0	0
15 Weapons: Carrying, Possessing, etc.	7	7	0	0	0
18A Sale/Manufacturing: Opium or Cocaine	1	, 1	0	0	0
C 1 · · · · · ·					

		Total	White	Black	Am. Indian or Alaskan Native	Asian or Pacific Islander	
18B	Sale/Manufacturing: Marijuana	4	4	0	0	0	
18D	Sale/Manufacturing: Other Dang Non-Narcotic	1	1	0	0	0	
18E	Possession: Opium or Cocaine	6	6	0	0	0	
18F	Possession: Marijuana	34	34	0	0	0	0
18H	Possession: Other Dang Non-Narcotic Drugs	1	1	0	0	0	`
21	Driving Under the Influence	57	57	0	0	0	
22	Liquor Laws	6	6	0	0	0	
23	Drunkenness	4	4	0	0	0	
24	Disorderly Conduct	40	39	1	0	0	
25	Vagrancy	4	4	0	0	0	9
26	All Other Offenses (Except Traffic)	279	272	6	1	0	
TC	TAL ARRESTS FOR COVENTRY	776	753	21	1	1	
CRANS 01A	STON Murder and Nonnegligent Manslaughter	1	1	0	0	0	
02	Forcible Rape	13	11	1	0	1	
03	Robbery	5	4	1	0	0	
04	Aggravated Assault	31	24	7	0	0	
05	Burglary-Breaking or Entering	28	25	3	0	0	
06	Larceny-Theft (Except Motor Vehicle Theft)	205	180	24	0	1	
07	Motor Vehicle Theft	6	4	2	0	0	
08	Other Assaults (Return A-5e)	233	206	24	1	2	
09	Arson	3	3	0	0	0	
10	Forgery and Counterfeiting	19	17	1	1	0	
11	Fraud	41	39	2	0	0	
12	Embezzlement	3	3	0	0	0	
13	Stolen Property: Buying, Receiving, Possessing	45	35	10	0	0	
14	Vandalism	41	39	2	0	0	
15	Weapons: Carrying, Possessing, etc.	9	7	2	0	0	
17	Sex Offenses (Except Forcible Rape/Prostitution)	6	6	0	0	0	
18A	Sale/Manufacturing: Opium or Cocaine	119	100	18	0	1	
18B	Sale/Manufacturing: Marijuana	7	5	1	0	1	
19A	Gambling: Bookmaking	17	1	0	0	16	
20	Offenses Against Family and Children	8	7	0	0	1	
21	Driving Under the Influence	24	22	2	0	0	
							11

Persons Arrested - 18 years of age and over

Persons Arrested - 1	8 years of age and over
----------------------	-------------------------

Tersons Antested - To year	Total	White	Black	Am. Indian or Alaskan Native	Asian or Pacific Islander
22 Liquor Laws	23	23	0	0	0
24 Disorderly Conduct	137	127	9	0	1
26 All Other Offenses (Except Traffic)	131	118	9	0	4
27 Suspicion	69	54	8	0	7
TOTAL ARRESTS FOR CRANSTON	1,224	1,061	126	2	35
CUMBERLAND 02 Forcible Rape	1	1	0	0	0
04 Aggravated Assault	6	6	0	0	0
05 Burglary-Breaking or Entering	5	5	0	0	0
06 Larceny-Theft (Except Motor Vehicle Theft)	57	45	10	2	0
07 Motor Vehicle Theft	1	1	0	0	0
08 Other Assaults (Return A-5e)	97	92	3	2	0
10 Forgery and Counterfeiting	1	1	0	0	0
11 Fraud	2	2	0	0	0
12 Embezzlement	5	4	1	0	0
13 Stolen Property: Buying, Receiving, Possessing	1	1	0	0	0
14 Vandalism	12	11	1	0	0
15 Weapons: Carrying, Possessing, etc.	4	4	0	0	0
17 Sex Offenses (Except Forcible Rape/Prostitution)	2	2	0	0	0
18A Sale/Manufacturing: Opium or Cocaine	3	3	0	0	0
18B Sale/Manufacturing: Marijuana	3	2	1	0	0
18E Possession: Opium or Cocaine	1	1	0	0	0
18F Possession: Marijuana	36	36	0	0	0
18H Possession: Other Dang Non-Narcotic Drugs	2	2	0	0	0
21 Driving Under the Influence	25	25	0	0	0
22 Liquor Laws	15	15	0	0	0
24 Disorderly Conduct	6	5	1	0	0
25 Vagrancy	1	1	0	0	0
26 All Other Offenses (Except Traffic)	213	199	12	2	0
TOTAL ARRESTS FOR CUMBERLAND	499	464	29	6	0
DEM					
06 Larceny-Theft (Except Motor Vehicle Theft)	1	1	0	0	0
18F Possession: Marijuana	13	13	0	0	1
21 Driving Under the Influence	10	10	0	0	0

Ceports

Persons Arrested - 18 years of age and over

	Total	White	Black	Am. Indian or Alaskan Native	Asian or Pacific Islander	
22 Liquor Laws	10	8	2	0	0	
24 Disorderly Conduct	1	1	0	0	0	
26 All Other Offenses (Except Traffic)	433	432	0	0	1	
TOTAL ARRESTS FOR DEM	468	465	2	0	1	0
EAST GREENWICH 04 Aggravated Assault	4	3	1	0	0	
05 Burglary-Breaking or Entering	3	3	0	0	0	
06 Larceny-Theft (Except Motor Vehicle Theft)	7	7	0	0	0	
07 Motor Vehicle Theft	1	1	0	0	0	
08 Other Assaults (Return A-5e)	31	27	3	1	0	0
11 Fraud	7	7	0	0	0	
13 Stolen Property: Buying, Receiving, Possessing	2	2	0	0	0	
14 Vandalism	4	4	0	0	0	
17 Sex Offenses (Except Forcible Rape/Prostitution)	1	1	0	0	0	
18B Sale/Manufacturing: Marijuana	1	1	0	0	0	
18E Possession: Opium or Cocaine	1	1	0	0	0	
18F Possession: Marijuana	12	12	0	0	0	
20 Offenses Against Family and Children	3	2	1	0	0	
21 Driving Under the Influence	5	4	1	0	0	
22 Liquor Laws	5	5	0	0	0	
24 Disorderly Conduct	33	33	0	0	0	
25 Vagrancy	6	6	0	0	0	
26 All Other Offenses (Except Traffic)	267	243	22	1	1	
TOTAL ARRESTS FOR EAST GREENWICH	393	362	28	2	1	
EAST PROVIDENCE 02 Forcible Rape	9	7	2	0	0	
03 Robbery	5	1	- 4	0	0	
04 Aggravated Assault	33	20	13	0	0	
05 Burglary-Breaking or Entering	17	13	4	0	0	
06 Larceny-Theft (Except Motor Vehicle Theft)	46	33	13	0	0	
07 Motor Vehicle Theft	2	1	0	1	0	
08 Other Assaults (Return A-5e)	184	137	44	1	2	
10 Forgery and Counterfeiting	2	2	0	0	0	
11 Fraud	11	10	1	0	0	
						1

	Tersons Arrested - To year	Total	White	Black	Am. Indian or Alaskan Native	Asian or Pacific Islander
12	Embezzlement	7	5	2	0	0
13	Stolen Property: Buying, Receiving, Possessing	1	1	0	0	0
	Vandalism	43	35	8	0	0
15	Weapons: Carrying, Possessing, etc.	15	9	6	0	0
	Prostitution and Commercialized Vice	3	2	1	0	0
17	Sex Offenses (Except Forcible Rape/Prostitution)	1	1	0	0	0
18A	Sale/Manufacturing: Opium or Cocaine	9	7	2	0	0
18B	Sale/Manufacturing: Marijuana	10	7	3	0	0
18D	Sale/Manufacturing: Other Dang Non-Narcotic	4	3	1	0	0
18E	Possession: Opium or Cocaine	31	23	8	0	0
18F	Possession: Marijuana	96	65	29	2	0
18H	Possession: Other Dang Non-Narcotic Drugs	2	1	1	0	0
21	Driving Under the Influence	41	38	3	0	0
22	Liquor Laws	2	2	0	0	0
23	Drunkenness	1	0	1	0	0
24	Disorderly Conduct	59	45	14	0	0
25	Vagrancy	8	6	2	0	0
26	All Other Offenses (Except Traffic)	934	638	288	5	3
27	Suspicion	2	2	0	0	0
ТО	TAL ARRESTS FOR EAST PROVIDENCE	1,578	1,114	450	9	5
FOSTE						
	Aggravated Assault	1	0	1	0	0
	Burglary-Breaking or Entering	2	2	0	0	0
	Larceny-Theft (Except Motor Vehicle Theft)	1	1	0	0	0
	Other Assaults (Return A-5e)	10	9	1	0	0
09	Arson	5	5	0	0	0
10	Forgery and Counterfeiting	2	2	0	0	0
11	Fraud	1	1	0	0	0
12	Embezzlement	1	1	0	0	0
14	Vandalism	3	3	0	0	0
15	Weapons: Carrying, Possessing, etc.	3	3	0	0	0
18F	Possession: Marijuana	10	10	0	0	0
21	Driving Under the Influence	11	11	0	0	0
24	Disorderly Conduct	1	1	0	0	0

2

Persons Arrested - 18 years of age and over

	Total	White	Black	Am. Indian or Alaskan Native	Asian or Pacific Islander	epor
26 All Other Offenses (Except Traffic)	71	63	6	1	1	ן⋞
TOTAL ARRESTS FOR FOSTER	122	112	8	1	1	2 2
GLOCESTER	_	_				5. •
02 Forcible Rape	2	2	0	0	0	ľÚ
04 Aggravated Assault	3	3	0	0	0	2
05 Burglary-Breaking or Entering	1	1	0	0	0	
06 Larceny-Theft (Except Motor Vehicle Theft)	7	7	0	0	0	R
07 Motor Vehicle Theft	2	1	1	0	0	2.2
08 Other Assaults (Return A-5e)	17	17	0	0	0	5
10 Forgery and Counterfeiting	2	2	0	0	0	
11 Fraud	3	3	0	0	0	
13 Stolen Property: Buying, Receiving, Possessing	1	1	0	0	0	
14 Vandalism	4	4	0	0	0	
15 Weapons: Carrying, Possessing, etc.	1	1	0	0	0	
17 Sex Offenses (Except Forcible Rape/Prostitution)	1	1	0	0	0	
18B Sale/Manufacturing: Marijuana	1	1	0	0	0	
18F Possession: Marijuana	4	4	0	0	0	
21 Driving Under the Influence	13	12	1	0	0	
22 Liquor Laws	3	3	0	0	0	
24 Disorderly Conduct	2	2	0	0	0	
25 Vagrancy	2	2	0	0	0	
26 All Other Offenses (Except Traffic)	81	79	2	0	0	
TOTAL ARRESTS FOR GLOCESTER	150	146	4	0	0	
HOPKINTON						
04 Aggravated Assault	2	2	0	0	0	
05 Burglary-Breaking or Entering	2	2	0	0	0	
06 Larceny-Theft (Except Motor Vehicle Theft)	4	3	1	0	0	
07 Motor Vehicle Theft	3	3	0	0	0	
08 Other Assaults (Return A-5e)	31	29	2	0	0	
11 Fraud	9	9	0	0	0	
13 Stolen Property: Buying, Receiving, Possessing	2	1	0	0	1	
14 Vandalism	8	8	0	0	0	
15 Weapons: Carrying, Possessing, etc.	1	1	0	0	0	
17 Sex Offenses (Except Forcible Rape/Prostitution)	1	1	0	0	0	

63

Tersons Antested - To yea	Total	White	Black	Am. Indian or Alaskan Native	Asian or Pacific Islander
18A Sale/Manufacturing: Opium or Cocaine	2	2	0	0	0
18B Sale/Manufacturing: Marijuana	1	1	0	0	0
18E Possession: Opium or Cocaine	3	3	0	0	0
18F Possession: Marijuana	17	16	1	0	0
18H Possession: Other Dang Non-Narcotic Drugs	2	2	0	0	0
20 Offenses Against Family and Children	5	5	0	0	0
21 Driving Under the Influence	62	58	3	1	0
22 Liquor Laws	6	6	0	0	0
24 Disorderly Conduct	14	14	0	0	0
26 All Other Offenses (Except Traffic)	78	75	3	0	0
TOTAL ARRESTS FOR HOPKINTON	253	241	10	1	1
JAMESTOWN					
04 Aggravated Assault	1	1	0	0	0
05 Burglary-Breaking or Entering	2	2	0	0	0
06 Larceny-Theft (Except Motor Vehicle Theft)	4	3	1	0	0
07 Motor Vehicle Theft	1	0	1	0	0
08 Other Assaults (Return A-5e)	9	9	0	0	0
11 Fraud	1	1	0	0	0
14 Vandalism	10	8	2	0	0
18F Possession: Marijuana	1	1	0	0	0
21 Driving Under the Influence	8	8	0	0	0
24 Disorderly Conduct	5	5	0	0	0
26 All Other Offenses (Except Traffic)	28	27	1	0	0
TOTAL ARRESTS FOR JAMESTOWN	70	65	5	0	0
JOHNSTON	2	2	0	0	0
02 Forcible Rape	3	3	0	0	0
03 Robbery	7	7	0	0	0
04 Aggravated Assault	14	14	0	0	0
05 Burglary-Breaking or Entering	17	16	1	0	0
06 Larceny-Theft (Except Motor Vehicle Theft)	44	43	1	0	0
07 Motor Vehicle Theft	2	2	0	0	0
08 Other Assaults (Return A-5e)	113	105	5	1	2
09 Arson	4	4	0	0	0
10 Forgery and Counterfeiting	5	5	0	0	0

Am. Asian or

rime Reports

		Total	White	Black	Indian or Alaskan Native	Pacific Islander
11 Fra	aud	30	28	2	0	0
12 En	nbezzlement	1	1	0	0	0
13 Sto	olen Property: Buying, Receiving, Possessing	26	23	3	0	0
14 Va	andalism	26	24	2	0	0
15 W	eapons: Carrying, Possessing, etc.	5	3	2	0	0
17 Se	ex Offenses (Except Forcible Rape/Prostitution)	5	5	0	0	0
18A Sa	le/Manufacturing: Opium or Cocaine	4	3	1	0	0
18B Sa	le/Manufacturing: Marijuana	2	2	0	0	0
18C Sa	le/Manufacturing: Synthetic Narcotics	4	4	0	0	0
18D Sa	le/Manufacturing: Other Dang Non-Narcotic	1	1	0	0	0
18E Po	ossession: Opium or Cocaine	14	14	0	0	0
18F Po	ossession: Marijuana	34	33	1	0	0
18G Po	ossession: Synthetic Narcotics	14	13	1	0	0
18H Po	ossession: Other Dang Non-Narcotic Drugs	1	1	0	0	0
19B Ga	ambling: Numbers/Lottery	2	2	0	0	0
20 Of	ffenses Against Family and Children	1	1	0	0	0
21 Dr	riving Under the Influence	30	29	1	0	0
24 Di	isorderly Conduct	84	75	8	0	1
26 Al	ll Other Offenses (Except Traffic)	73	66	7	0	0
27 Su	ispicion	81	73	7	0	1
TOTA	AL ARRESTS FOR JOHNSTON	647	600	42	1	4
LINCOLN 01A M	urder and Nonnegligent Manslaughter	1	1	0	0	0
	ggravated Assault	2	2	0	0	0
-	urglary-Breaking or Entering	7	6	1	0	0
	arceny-Theft (Except Motor Vehicle Theft)	26	21	5	0	0
	ther Assaults (Return A-5e)	48	44	4	0	0
	orgery and Counterfeiting	1	1	0	0	0
11 Fra		6	4	2	0	0
	nbezzlement	2	1	1	0	0
	olen Property: Buying, Receiving, Possessing	8	6	2	0	0
	andalism	8	7	1	0	0
15 W	eapons: Carrying, Possessing, etc.	2	2	0	0	0
	ex Offenses (Except Forcible Rape/Prostitution)	2	2	0	0	0

	Total	White	Black	Am. Indian or Alaskan Native	Asian or Pacific Islander
18B Sale/Manufacturing: Marijuana	1	1	0	0	0
18E Possession: Opium or Cocaine	2	2	0	0	0
18F Possession: Marijuana	21	19	2	0	0
20 Offenses Against Family and Children	1	1	0	0	0
21 Driving Under the Influence	29	28	1	0	0
22 Liquor Laws	6	5	1	0	0
24 Disorderly Conduct	17	16	1	0	0
26 All Other Offenses (Except Traffic)	371	302	66	0	3
27 Suspicion	2	2	0	0	0
TOTAL ARRESTS FOR LINCOLN	563	473	87	0	3
LITTLE COMPTON 01A Murder and Nonnegligent Manslaughter	1	1	0	0	0
04 Aggravated Assault	1	1	0	0	0
05 Burglary-Breaking or Entering	2	2	0	0	0
06 Larceny-Theft (Except Motor Vehicle Theft)	3	3	0	0	0
08 Other Assaults (Return A-5e)	7	7	0	0	0
11 Fraud	3	3	0	0	0
18F Possession: Marijuana	5	5	0	0	0
21 Driving Under the Influence	13	13	0	0	0
22 Liquor Laws	4	4	0	0	0
24 Disorderly Conduct	1	1	0	0	0
26 All Other Offenses (Except Traffic)	16	15	1	0	0
TOTAL ARRESTS FOR LITTLE COMPTON	56	55	1	0	0
MIDDLETOWN					
02 Forcible Rape	1	1	0	0	0
03 Robbery	2	2	0	0	0
04 Aggravated Assault	1	1	0	0	0
05 Burglary-Breaking or Entering	3	3	0	0	0
06 Larceny-Theft (Except Motor Vehicle Theft)	25	21	4	0	0
07 Motor Vehicle Theft	1	1	0	0	0
08 Other Assaults (Return A-5e)	87	68	19	0	0
10 Forgery and Counterfeiting	2	2	0	0	0
11 Fraud	3	2	1	0	0
12 Embezzlement	4	2	2	0	0

ne Reports

Am. Asian or

Persons Arrested - 18 years of age and over

		Total	White	Black	Indian or Alaskan Native	Pacific Islander	
14	Vandalism	13	11	1	1	0	$ \forall$
15	Weapons: Carrying, Possessing, etc.	5	3	2	0	0	9
18B	Sale/Manufacturing: Marijuana	1	1	0	0	0	
18E	Possession: Opium or Cocaine	1	0	1	0	0	
18F	Possession: Marijuana	31	28	3	0	0	\mathbb{V}
18H	Possession: Other Dang Non-Narcotic Drugs	3	3	0	0	0	
21	Driving Under the Influence	57	51	6	0	0	
22	Liquor Laws	5	3	2	0	0	
24	Disorderly Conduct	19	13	6	0	0	
25	Vagrancy	5	5	0	0	0	0
26	All Other Offenses (Except Traffic)	175	146	29	0	0	
ТО	TAL ARRESTS FOR MIDDLETOWN	444	367	76	1	0	
	AGANSETT Aggravated Assault	8	8	0	0	0	
05	Burglary-Breaking or Entering	4	3	1	0	0	
06	Larceny-Theft (Except Motor Vehicle Theft)	40	33	6	0	1	
07	Motor Vehicle Theft	1	1	0	0	0	
08	Other Assaults (Return A-5e)	69	63	6	0	0	
11	Fraud	41	39	2	0	0	
13	Stolen Property: Buying, Receiving, Possessing	5	5	0	0	0	
14	Vandalism	15	15	0	0	0	
15	Weapons: Carrying, Possessing, etc.	4	3	1	0	0	
17	Sex Offenses (Except Forcible Rape/Prostitution)	1	1	0	0	0	
18E	Possession: Opium or Cocaine	4	3	1	0	0	
18F	Possession: Marijuana	54	52	2	0	0	
18G	Possession: Synthetic Narcotics	2	2	0	0	0	
18H	Possession: Other Dang Non-Narcotic Drugs	1	1	0	0	0	
20	Offenses Against Family and Children	1	1	0	0	0	
21	Driving Under the Influence	55	54	0	1	0	
22	Liquor Laws	52	51	1	0	0	
23	Drunkenness	1	1	0	0	0	
24	Disorderly Conduct	105	102	3	0	0	l
26	All Other Offenses (Except Traffic)	175	159	13	0	3	l
TOTAL AF	RRESTS FOR NARRAGANSETT	638	597	36	1	4	l



Persons Arrested - 18 years of age and over Am. A								
	Total	White	Black	Indian or Alaskan Native	Pacif Islando			
NEW SHOREHAM			-					
05 Burglary-Breaking or Entering	2	2	0	0				
06 Larceny-Theft (Except Motor Vehicle Theft)	1	1	0	0				
07 Motor Vehicle Theft	4	4	0	0				
08 Other Assaults (Return A-5e)	16	16	0	0				
13 Stolen Property: Buying, Receiving, Possessing	4	4	0	0				
15 Weapons: Carrying, Possessing, etc.	1	1	0	0				
18A Sale/Manufacturing: Opium or Cocaine	2	2	0	0				
18E Possession: Opium or Cocaine	1	1	0	0				
18F Possession: Marijuana	18	18	0	0				
18H Possession: Other Dang Non-Narcotic Drugs	1	1	0	0				
21 Driving Under the Influence	8	8	0	0				
22 Liquor Laws	53	51	1	1				
23 Drunkenness	2	2	0	0				
24 Disorderly Conduct	21	21	0	0				
26 All Other Offenses (Except Traffic)	15	14	1	0				
27 Suspicion	1	1	0	0				
TOTAL ARRESTS FOR NEW SHOREHAM	150	147	2	1				
NEWPORT	8	4	4	0				
03 Robbery 04 Aggravated Assault	-	4 36	4 20	0				
04 Aggravated Assault 05 Burglary-Breaking or Entering	56 44		20 9					
		35 34	-	0				
06 Larceny-Theft (Except Motor Vehicle Theft)07 Motor Vehicle Theft	53 15	10	19 5	0				
	13 324	208	112	2				
08 Other Assaults (Return A-5e)09 Arson	524 11	10	112	0				
10 Forgery and Counterfeiting	24	16	8	0				
11 Fraud	32	18	14	0				
12 Embezzlement	10	5	5	0				
13 Stolen Property: Buying, Receiving, Possessing	7	2	5	0				
14 Vandalism15 Weapons: Carrying, Possessing, etc.	100 13	81 8	19 5	0 0				
		×	<u> </u>	0				

68

Am. Asian or

rts

Persons Arrested -	18	years	of	age	and	over
--------------------	----	-------	----	-----	-----	------

		Total	White	Black	Indian or Alaskan Native	Pacific Islander	0
18A	Sale/Manufacturing: Opium or Cocaine	35	13	22	0	0	X
	Sale/Manufacturing: Marijuana	41	24	17	0	0	9
	Sale/Manufacturing: Synthetic Narcotics	2	2	0	0	0	
18E	Possession: Opium or Cocaine	16	8	8	0	0	1
18F	Possession: Marijuana	89	68	21	0	0	Ú
18G	Possession: Synthetic Narcotics	2	1	1	0	0	ŝ
20	Offenses Against Family and Children	2	0	2	0	0	
21	Driving Under the Influence	65	62	3	0	0	Ň
22	Liquor Laws	307	286	21	0	0	
24	Disorderly Conduct	96	69	27	0	0	2
25	Vagrancy	4	2	2	0	0	
26	All Other Offenses (Except Traffic)	290	173	117	0	0	
ТО	TAL ARRESTS FOR NEWPORT	1,713	1,235	474	2	2	
	H KINGSTOWN Murder and Nonnegligent Manslaughter	1	1	0	0	0	
02	Forcible Rape	3	3	0	0	0	
03	Robbery	1	1	0	0	0	
04	Aggravated Assault	12	11	1	0	0	
05	Burglary-Breaking or Entering	21	21	0	0	0	
06	Larceny-Theft (Except Motor Vehicle Theft)	26	25	1	0	0	
07	Motor Vehicle Theft	2	1	1	0	0	
08	Other Assaults (Return A-5e)	84	73	11	0	0	
10	Forgery and Counterfeiting	4	4	0	0	0	
11	Fraud	25	24	1	0	0	
12	Embezzlement	1	1	0	0	0	
13	Stolen Property: Buying, Receiving, Possessing	8	7	1	0	0	
15	Weapons: Carrying, Possessing, etc.	1	1	0	0	0	
18B	Sale/Manufacturing: Marijuana	1	1	0	0	0	
18D	Sale/Manufacturing: Other Dang Non-Narcotic	1	1	0	0	0	
18E	Possession: Opium or Cocaine	2	1	1	0	0	
18F	Possession: Marijuana	24	23	1	0	0	
18H	Possession: Other Dang Non-Narcotic Drugs	2	2	0	0	0	
20	Offenses Against Family and Children	13	13	0	0	0	
21	Driving Under the Influence	25	24	1	0	0	



Persons Arrested - 18 years of age and over

	reisons Arresteu - 18 years	Total	White	Black	Am. Indian or Alaskan Native	Asian or Pacific Islander
22	Liquor Laws	8	8	0	0	0
	Drunkenness	7	7	0	0	0
	Disorderly Conduct	66	63	3	0	0
	All Other Offenses (Except Traffic)	42	40	2	0	0
ТО	TAL ARRESTS FOR NORTH KINGSTOWN	380	356	24	0	0
	H PROVIDENCE Forcible Rape	2	2	0	0	0
03	Robbery	3	3	0	0	0
04	Aggravated Assault	21	19	2	0	0
05	Burglary-Breaking or Entering	29	28	0	0	1
06	Larceny-Theft (Except Motor Vehicle Theft)	72	57	14	0	1
07	Motor Vehicle Theft	2	1	1	0	0
08	Other Assaults (Return A-5e)	187	165	18	0	4
10	Forgery and Counterfeiting	7	5	2	0	0
11	Fraud	19	18	1	0	0
12	Embezzlement	2	1	1	0	0
13	Stolen Property: Buying, Receiving, Possessing	22	17	5	0	0
14	Vandalism	26	21	5	0	0
15	Weapons: Carrying, Possessing, etc.	5	5	0	0	0
16	Prostitution and Commercialized Vice	1	1	0	0	0
17	Sex Offenses (Except Forcible Rape/Prostitution)	5	4	0	0	1
18A	Sale/Manufacturing: Opium or Cocaine	6	5	1	0	0
18B	Sale/Manufacturing: Marijuana	30	24	6	0	0
18C	Sale/Manufacturing: Synthetic Narcotics	1	1	0	0	0
18D	Sale/Manufacturing: Other Dang Non-Narcotic	3	3	0	0	0
18E	Possession: Opium or Cocaine	16	13	3	0	0
18F	Possession: Marijuana	51	40	11	0	0
18G	Possession: Synthetic Narcotics	9	8	1	0	0
18H	Possession: Other Dang Non-Narcotic Drugs	6	6	0	0	0
21	Driving Under the Influence	54	50	3	0	1
24	Disorderly Conduct	89	79	7	0	3
26	All Other Offenses (Except Traffic)	73	60	10	0	3
27	Suspicion	1	0	1	0	0
ТО	TAL ARRESTS FOR NORTH PROVIDENCE	742	636	92	0	14

Persons Arrested - 18 years of age and over

Persons Arrested - 18 ye	ears of age a	nd over				11
	Total	White	Black	Am. Indian or Alaskan Native	Asian or Pacific Islander	0
NORTH SMITHFIELD 01A Murder and Nonnegligent Manslaughter	1	1	0	0	0	
04 Aggravated Assault	6	6	0	0	0	
06 Larceny-Theft (Except Motor Vehicle Theft)	24	20	4	0	0	١.
07 Motor Vehicle Theft	24	20	- - 0	0	0	"
08 Other Assaults (Return A-5e)	32	32	0	0	0	
09 Arson	1	1	0	0	0	
10 Forgery and Counterfeiting	1	1	0	0	0	9
11 Fraud	3	2	1	0	0	
12 Embezzlement	3	3	0	0	0	
14 Vandalism	11	11	0	0	0	[`
15 Weapons: Carrying, Possessing, etc.	6	6	0	0	0	
18A Sale/Manufacturing: Opium or Cocaine	5	5	0	0	0	
18B Sale/Manufacturing: Marijuana	2	2	0	0	0	
18E Possession: Opium or Cocaine	2	2	0	0	0	
18F Possession: Marijuana	46	43	3	0	0	
18H Possession: Other Dang Non-Narcotic Drugs	3	3	0	0	0	
21 Driving Under the Influence	46	46	0	0	0	
22 Liquor Laws	13	13	0	0	0	
24 Disorderly Conduct	11	10	1	0	0	
25 Vagrancy	4	4	0	0	0	
26 All Other Offenses (Except Traffic)	328	280	42	5	1	
TOTAL ARRESTS FOR NORTH SMITHFIELD	550	493	51	5	1	
PAWTUCKET 01A Murder and Nonnegligent Manslaughter	3	3	0	0	0	
02 Forcible Rape	14	11	3	0	0	
03 Robbery	21	13	7	0	1	
04 Aggravated Assault	69	49	, 19	0	1	
05 Burglary-Breaking or Entering	25	22	3	0	0	
06 Larceny-Theft (Except Motor Vehicle Theft)	168	135	32	1	0	1
07 Motor Vehicle Theft	12	7	5	0	0	
08 Other Assaults (Return A-5e)	403	308	94	1	0	
10 Forgery and Counterfeiting	5	3	2	0	0	


72

Persons Arrested - 18 years of age and over

	Tersons Antested - To year	Total	White	Black	Am. Indian or Alaskan Native	Asian or Pacific Islander
11	Fraud	4	3	1	0	0
12	Embezzlement	2	2	0	0	0
	Stolen Property: Buying, Receiving, Possessing	26	22	4	0	0
	Vandalism	94	64	27	1	2
15	Weapons: Carrying, Possessing, etc.	21	11	10	0	0
	Prostitution and Commercialized Vice	94	77	12	5	0
17	Sex Offenses (Except Forcible Rape/Prostitution)	6	6	0	0	0
18A	Sale/Manufacturing: Opium or Cocaine	30	23	7	0	0
18B	Sale/Manufacturing: Marijuana	26	20	5	1	0
18D	Sale/Manufacturing: Other Dang Non-Narcotic	5	5	0	0	0
18E	Possession: Opium or Cocaine	84	47	36	1	0
18F	Possession: Marijuana	136	95	41	0	0
18H	Possession: Other Dang Non-Narcotic Drugs	12	6	6	0	0
19C	Gambling: Other	3	3	0	0	0
20	Offenses Against Family and Children	9	6	3	0	0
21	Driving Under the Influence	30	26	4	0	0
22	Liquor Laws	45	42	2	1	0
24	Disorderly Conduct	129	83	46	0	0
25	Vagrancy	13	10	3	0	0
26	All Other Offenses (Except Traffic)	1,384	1,014	364	6	0
ТО	TAL ARRESTS FOR PAWTUCKET	2,873	2,116	736	17	4
	SMOUTH Forcible Rape	3	3	0	0	0
	Aggravated Assault	7	6	0	1	0
	Burglary-Breaking or Entering	5	5	0	0	0
	Larceny-Theft (Except Motor Vehicle Theft)	7	6	0	1	0
	Motor Vehicle Theft	2	2	0	0	0
08	Other Assaults (Return A-5e)	53	50	2	1	0
	Fraud	10	9	1	0	0
13	Stolen Property: Buying, Receiving, Possessing	2	1	1	0	0
	Vandalism	16	16	0	0	0
15	Weapons: Carrying, Possessing, etc.	6	5	1	0	0
17	Sex Offenses (Except Forcible Rape/Prostitution)	1	1	0	0	0
18B	Sale/Manufacturing: Marijuana	4	3	1	0	0

Am. Asian or an or Pacific askan Islander lative

		Total	White	Black	Indian or Alaskan Native	Pacific Islander	
18E	Possession: Opium or Cocaine	1	1	0	0	0	X
18F	Possession: Marijuana	33	31	2	0	0	9
18H	Possession: Other Dang Non-Narcotic Drugs	1	1	0	0	0	
20	Offenses Against Family and Children	5	5	0	0	0	A F
21	Driving Under the Influence	81	73	5	1	2	C
22	Liquor Laws	22	21	1	0	0	Ś
24	Disorderly Conduct	15	14	1	0	0	
25	Vagrancy	5	5	0	0	0	N.
26	All Other Offenses (Except Traffic)	276	241	34	0	1	hu
ТО	TAL ARRESTS FOR PORTSMOUTH	555	499	49	4	3	こ
	DENCE Murder and Nonnegligent Manslaughter	10	2	0	0	8	
01B	Manslaughter by Negligence	2	1	1	0	0	
02	Forcible Rape	17	9	8	0	0	
03	Robbery	47	20	26	0	1	
04	Aggravated Assault	75	41	31	0	3	
05	Burglary-Breaking or Entering	47	29	17	0	1	
06	Larceny-Theft (Except Motor Vehicle Theft)	332	213	110	3	6	
07	Motor Vehicle Theft	94	40	52	0	2	
08	Other Assaults (Return A-5e)	768	446	301	4	17	
09	Arson	5	5	0	0	0	
10	Forgery and Counterfeiting	8	4	4	0	0	
11	Fraud	5	4	1	0	0	
13	Stolen Property: Buying, Receiving, Possessing	3	1	2	0	0	
14	Vandalism	137	80	50	1	6	
15	Weapons: Carrying, Possessing, etc.	64	25	37	1	1	
16	Prostitution and Commercialized Vice	266	171	92	1	2	
17	Sex Offenses (Except Forcible Rape/Prostitution)	26	24	2	0	0	
18A	Sale/Manufacturing: Opium or Cocaine	715	414	291	3	7	
18B	Sale/Manufacturing: Marijuana	17	8	7	0	2	
18D	Sale/Manufacturing: Other Dang Non-Narcotic	2	1	1	0	0	
18E	Possession: Opium or Cocaine	74	48	25	1	0	
18F	Possession: Marijuana	5	3	2	0	0	
18H	Possession: Other Dang Non-Narcotic Drugs	1	0	1	0	0	



Tersons Arrested - 18 year	Total	White	Black	Am. Indian or Alaskan Native	Asian or Pacific Islander
19A Gambling: Bookmaking	1	0	1	0	0
19C Gambling: Other	3	3	0	0	0
20 Offenses Against Family and Children	15	8	7	0	0
21 Driving Under the Influence	48	34	13	0	1
22 Liquor Laws	316	263	49	0	4
23 Drunkenness	3	1	0	0	2
24 Disorderly Conduct	253	159	86	6	2
26 All Other Offenses (Except Traffic)	327	158	159	8	2
TOTAL ARRESTS FOR PROVIDENCE	3,686	2,215	1,376	28	67
RICHMOND 04 Aggravated Assault	4	4	0	0	0
05 Burglary-Breaking or Entering	1	1	0	0	0
06 Larceny-Theft (Except Motor Vehicle Theft)	4	3	1	0	0
08 Other Assaults (Return A-5e)	10	10	0	0	0
10 Forgery and Counterfeiting	2	2	0	0	0
11 Fraud	4	4	0	0	0
13 Stolen Property: Buying, Receiving, Possessing	1	0	1	0	0
14 Vandalism	2	2	0	0	0
18A Sale/Manufacturing: Opium or Cocaine	1	1	0	0	0
18B Sale/Manufacturing: Marijuana	1	1	0	0	0
21 Driving Under the Influence	8	8	0	0	0
22 Liquor Laws	27	27	0	0	0
23 Drunkenness	2	2	0	0	0
24 Disorderly Conduct	17	17	0	0	0
26 All Other Offenses (Except Traffic)	22	22	0	0	0
TOTAL ARRESTS FOR RICHMOND	106	104	2	0	0
SCITUATE 02 Forcible Rape	1	1	0	0	0
04 Aggravated Assault	2	2	0	0	0
05 Burglary-Breaking or Entering	1	2	0	0	0
06 Larceny-Theft (Except Motor Vehicle Theft)	4	4	0	0	0
08 Other Assaults (Return A-5e)	4 27	25	1	1	0
11 Fraud	1	23	1	1	0
13 Stolen Property: Buying, Receiving, Possessing	3	3	0	0	0
10 Storen Property, Daying, Receiving, Possessing	5	5	0	0	0

Uniform Crime Keports

2

	Total	White	Black	Am. Indian or Alaskan Native	Asian or Pacific Islander
14 Vandalism	7	7	0	0	0
15 Weapons: Carrying, Possessing, etc.	3	2	0	1	0
18E Possession: Opium or Cocaine	1	1	0	0	0
18F Possession: Marijuana	7	7	0	0	0
21 Driving Under the Influence	6	6	0	0	0
22 Liquor Laws	1	1	0	0	0
24 Disorderly Conduct	1	1	0	0	0
26 All Other Offenses (Except Traffic)	146	140	5	1	0
TOTAL ARRESTS FOR SCITUATE	211	202	6	3	0
SMITHFIELD 03 Robbery	1	1	0	0	0
04 Aggravated Assault	4	4	0	0	0
05 Burglary-Breaking or Entering	9	9	0	0	0
06 Larceny-Theft (Except Motor Vehicle Theft)	20	19	0	0	1
07 Motor Vehicle Theft	2	2	0	0	0
08 Other Assaults (Return A-5e)	58	56	1	1	0
10 Forgery and Counterfeiting	1	1	0	0	0
11 Fraud	4	4	0	0	0
12 Embezzlement	1	1	0	0	0
14 Vandalism	11	10	1	0	0
15 Weapons: Carrying, Possessing, etc.	7	7	0	0	0
18B Sale/Manufacturing: Marijuana	4	4	0	0	0
18E Possession: Opium or Cocaine	9	6	3	0	0
18F Possession: Marijuana	60	60	0	0	0
18H Possession: Other Dang Non-Narcotic Drugs	4	4	0	0	0
21 Driving Under the Influence	53	50	2	1	0
22 Liquor Laws	9	9	0	0	0
24 Disorderly Conduct	25	23	2	0	0
25 Vagrancy	3	3	0	0	0
26 All Other Offenses (Except Traffic)	415	383	27	5	0
27 Suspicion	0	0	0	0	0
TOTAL ARRESTS FOR SMITHFIELD	700	656	36	7	1
SOUTH KINGSTOWN 02 Forcible Rape	4	3	1	0	0
03 Robbery	4	1	1	0	0
0.5 KOUDELY	Δ.	1	1	0	U



	Tersons Thrested To year	s or age a			Am. Indian or Alaskan	Asian or Pacific Islander
		Total	White	Black	Native	
04	Aggravated Assault	4	4	0	0	0
05	Burglary-Breaking or Entering	10	9	1	0	0
06	Larceny-Theft (Except Motor Vehicle Theft)	12	11	1	0	0
07	Motor Vehicle Theft	1	1	0	0	0
08	Other Assaults (Return A-5e)	47	33	11	1	2
11	Fraud	1	1	0	0	0
12	Embezzlement	1	1	0	0	0
14	Vandalism	6	5	1	0	0
15	Weapons: Carrying, Possessing, etc.	1	1	0	0	0
18A	Sale/Manufacturing: Opium or Cocaine	1	0	1	0	0
18E	Possession: Opium or Cocaine	11	8	3	0	0
18F	Possession: Marijuana	5	2	3	0	0
21	Driving Under the Influence	28	27	1	0	0
22	Liquor Laws	1	0	1	0	0
24	Disorderly Conduct	19	16	3	0	0
26	All Other Offenses (Except Traffic)	185	146	37	2	0
ТО	TAL ARRESTS FOR SOUTH KINGSTOWN	339	269	65	3	2
	POLICE CHEPACHET Burglary-Breaking or Entering	4	4	0	0	0
06	Larceny-Theft (Except Motor Vehicle Theft)	4	4	0	0	0
07	Motor Vehicle Theft	9	7	2	0	0
08	Other Assaults (Return A-5e)	9	9	0	0	0
10	Forgery and Counterfeiting	1	1	0	0	0
11	Fraud	22	21	1	0	0
13	Stolen Property: Buying, Receiving, Possessing	10	6	4	0	0
14	Vandalism	1	1	0	0	0
15	Weapons: Carrying, Possessing, etc.	2	2	0	0	0
18A	Sale/Manufacturing: Opium or Cocaine	3	1	2	0	0
18 B	Sale/Manufacturing: Marijuana	1	1	0	0	0
18E	Possession: Opium or Cocaine	19	18	1	0	0
18F	Possession: Marijuana	35	17	18	0	0
21	Driving Under the Influence	69	67	2	0	0
24	Disorderly Conduct	1	1	0	0	0

2

		Total	White	Black	Am. Indian or Alaskan Native	Asian or Pacific Islander	epor
26	All Other Offenses (Except Traffic)	415	280	135	0	0	\mathbb{Z}
ТО	TAL ARRESTS FOR SP CHEPACHET	605	440	165	0	0	ime.
STATE	POLICE HEADQUARTERS						
01A	Murder and Nonnegligent Manslaughter	3	3	0	0	0	U
02	Forcible Rape	10	8	2	0	0	6
	Robbery	3	3	0	0	0	
04	Aggravated Assault	10	9	1	0	0	2
05	Burglary-Breaking or Entering	1	1	0	0	0	2
06	Larceny-Theft (Except Motor Vehicle Theft)	6	6	0	0	0	N
07	Motor Vehicle Theft	5	2	3	0	0	
08	Other Assaults (Return A-5e)	11	7	4	0	0	
10	Forgery and Counterfeiting	10	9	1	0	0	
11	Fraud	75	63	12	0	0	
12	Embezzlement	9	7	2	0	0	
13	Stolen Property: Buying, Receiving, Possessing	8	8	0	0	0	
15	Weapons: Carrying, Possessing, etc.	7	6	1	0	0	
17	Sex Offenses (Except Forcible Rape/Prostitution)	5	4	1	0	0	
18A	Sale/Manufacturing: Opium or Cocaine	33	22	11	0	0	
18 B	Sale/Manufacturing: Marijuana	15	10	5	0	0	
18E	Possession: Opium or Cocaine	23	19	4	0	0	
18F	Possession: Marijuana	30	21	7	0	2	
18G	Possession: Synthetic Narcotics	7	7	0	0	0	
19A	Gambling: Bookmaking	34	34	0	0	0	
20	Offenses Against Family and Children	4	4	0	0	0	
26	All Other Offenses (Except Traffic)	245	170	75	0	0	
ТО	TAL ARRESTS FOR SP HEADQUARTERS	554	423	129	0	2	
	POLICE HOPE VALLEY	1	1	0	0	0	
	Robbery	1	1	0	0	0	
	Aggravated Assault	5	5	0	0	0	
	Burglary-Breaking or Entering	13	13	0	0	0	
	Larceny-Theft (Except Motor Vehicle Theft)	10	8	2	0	0	
	Motor Vehicle Theft	8	6	2	0	0	
	Other Assaults (Return A-5e)	39	36	3	0	0	
10	Forgery and Counterfeiting	4	2	2	0	0	

Uniform Crime Keports

Persons Arrested - 18 years of age and over

	Tersons Arrested - 18 year	Total	White	Black	Am. Indian or Alaskan Native	Asian or Pacific Islander
11	Fraud	6	6	0	0	0
13	Stolen Property: Buying, Receiving, Possessing	1	0	1	0	0
14	Vandalism	7	7	0	0	0
15	Weapons: Carrying, Possessing, etc.	3	1	2	0	0
18A	Sale/Manufacturing: Opium or Cocaine	9	5	4	0	0
18B	Sale/Manufacturing: Marijuana	2	1	1	0	0
18D	Sale/Manufacturing: Other Dang Non-Narcotic	1	1	0	0	0
18E	Possession: Opium or Cocaine	12	3	9	0	0
18F	Possession: Marijuana	13	5	8	0	0
18H	Possession: Other Dang Non-Narcotic Drugs	2	2	0	0	0
21	Driving Under the Influence	63	60	3	0	0
22	Liquor Laws	1	1	0	0	0
24	Disorderly Conduct	21	19	2	0	0
25	Vagrancy	2	2	0	0	0
26	All Other Offenses (Except Traffic)	270	217	51	1	1
ТО	TAL ARRESTS FOR SP HOPE VALLEY	493	401	90	1	1
	POLICE LINCOLN Robbery	1	1	0	0	0
04	Aggravated Assault	12	9	3	0	0
05	Burglary-Breaking or Entering	1	1	0	0	0
06	Larceny-Theft (Except Motor Vehicle Theft)	2	2	0	0	0
07	Motor Vehicle Theft	5	4	1	0	0
08	Other Assaults (Return A-5e)	22	17	5	0	0
10	Forgery and Counterfeiting	8	5	3	0	0
11	Fraud	21	17	3	0	1
12	Embezzlement	1	1	0	0	0
13	Stolen Property: Buying, Receiving, Possessing	21	12	9	0	0
14	Vandalism	1	1	0	0	0
15	Weapons: Carrying, Possessing, etc.	2	1	1	0	0
18A	Sale/Manufacturing: Opium or Cocaine	1	0	1	0	0
18C	Sale/Manufacturing: Synthetic Narcotics	3	3	0	0	0
18E	Possession: Opium or Cocaine	44	27	17	0	0
18F	Possession: Marijuana	26	17	9	0	0
18G	Possession: Synthetic Narcotics	2	2	0	0	0

/8

rts I

		Total	White	Black	Am. Indian or Alaskan Native	Asian or Pacific Islander	aport
21	Driving Under the Influence	124	114	10	0	0	∥⋞
24	Disorderly Conduct	12	10	2	0	0	9
26	All Other Offenses (Except Traffic)	715	465	249	1	0	<u>.</u>
ТО	TAL ARRESTS FOR SP LINCOLN	1,024	709	313	1	1	U
	POLICE PORTSMOUTH Aggravated Assault	1	1	0	0	0	ĸ
06	Larceny-Theft (Except Motor Vehicle Theft)	1	1	0	0	0	0
08	Other Assaults (Return A-5e)	10	5	5	0	0	1.3
11	Fraud	1	1	0	0	0	X
13	Stolen Property: Buying, Receiving, Possessing	2	2	0	0	0	0
15	Weapons: Carrying, Possessing, etc.	2	1	1	0	0	
18D	Sale/Manufacturing: Other Dang Non-Narcotic	1	1	0	0	0	
18E	Possession: Opium or Cocaine	13	11	2	0	0	
18F	Possession: Marijuana	22	17	5	0	0	
21	Driving Under the Influence	25	24	1	0	0	
24	Disorderly Conduct	2	1	1	0	0	
26	All Other Offenses (Except Traffic)	114	88	24	0	2	
ТО	TAL ARRESTS FOR SP PORTSMOUTH	194	153	39	0	2	
	FOLICE WICKFORD Forcible Rape	1	1	0	0	0	
	Aggravated Assault	2	2	0	0	0	
06	Larceny-Theft (Except Motor Vehicle Theft)	9	9	0	0	0	
07	Motor Vehicle Theft	2	2	0	0	0	
08	Other Assaults (Return A-5e)	15	12	3	0	0	
10	Forgery and Counterfeiting	1	1	0	0	0	
11	Fraud	7	6	1	0	0	
13	Stolen Property: Buying, Receiving, Possessing	5	3	2	0	0	
15	Weapons: Carrying, Possessing, etc.	5	1	4	0	0	
17	Sex Offenses (Except Forcible Rape/Prostitution)	2	2	0	0	0	
18A	Sale/Manufacturing: Opium or Cocaine	2	1	1	0	0	
18B	Sale/Manufacturing: Marijuana	5	1	4	0	0	
18E	Possession: Opium or Cocaine	12	7	5	0	0	
18F	Possession: Marijuana	26	22	4	0	0	
18H	Possession: Other Dang Non-Narcotic Drugs	2	1	1	0	0	

Uniform Crime Keports

Tersons Arrested - To year	Total	White	Black	Am. Indian or Alaskan Native	Asian or Pacific Islander
21 Driving Under the Influence	58	56	2	0	0
24 Disorderly Conduct	4	3	1	0	0
25 Vagrancy	2	2	0	0	0
26 All Other Offenses (Except Traffic)	261	208	51	1	1
TOTAL ARRESTS FOR SP WICKFORD	421	340	79	1	1
TIVERTON 04 Aggravated Assault	4	4	0	0	0
05 Burglary-Breaking or Entering	4	4	0	0	0
06 Larceny-Theft (Except Motor Vehicle Theft)	7	7	0	0	0
07 Motor Vehicle Theft	1	1	0	0	0
08 Other Assaults (Return A-5e)	69	67	1	0	1
09 Arson	1	1	0	0	0
10 Forgery and Counterfeiting	1	1	0	0	0
11 Fraud	5	5	0	0	0
12 Embezzlement	1	1	0	0	0
14 Vandalism	20	20	0	0	0
15 Weapons: Carrying, Possessing, etc.	6	5	1	0	0
17 Sex Offenses (Except Forcible Rape/Prostitution)	21	20	1	0	0
18A Sale/Manufacturing: Opium or Cocaine	2	2	0	0	0
18B Sale/Manufacturing: Marijuana	2	2	0	0	0
18D Sale/Manufacturing: Other Dang Non-Narcotic	1	1	0	0	0
18F Possession: Marijuana	13	13	0	0	0
18G Possession: Synthetic Narcotics	1	1	0	0	0
18H Possession: Other Dang Non-Narcotic Drugs	1	1	0	0	0
21 Driving Under the Influence	44	44	0	0	0
22 Liquor Laws	10	10	0	0	0
24 Disorderly Conduct	16	16	0	0	0
25 Vagrancy	6	6	0	0	0
26 All Other Offenses (Except Traffic)	141	138	2	1	0
TOTAL ARRESTS FOR TIVERTON	377	370	5	1	1
UNIVERSITY OF RI 06 Larceny-Theft (Except Motor Vehicle Theft)	4	3	1	0	0
08 Other Assaults (Return A-5e)	11	10	0	0	1
13 Stolen Property: Buying, Receiving, Possessing	1	1	0	0	0

Am. Asian or an or Pacific askan Islander fative 0 0

	Total	White	Black	Indian or Alaskan Native	Pacific Islander	spor
14 Vandalism	3	3	0	0	0	
18B Sale/Manufacturing: Marijuana	1	1	0	0	0	
18E Possession: Opium or Cocaine	1	1	0	0	0	
18F Possession: Marijuana	16	15	1	0	0	
22 Liquor Laws	4	4	0	0	0	U
24 Disorderly Conduct	2	2	0	0	0	8
26 All Other Offenses (Except Traffic)	- 7	6	1	0	0	
TOTAL ARRESTS FOR URI	50	46	3	0	1	lif
WARREN 02 Forcible Rape	2	2	0	0	0	12
04 Aggravated Assault	10	9	1	0	0	
05 Burglary-Breaking or Entering	4	3	1	0	0	
06 Larceny-Theft (Except Motor Vehicle Theft)	11	10	1	0	0	
08 Other Assaults (Return A-5e)	82	80	2	0	0	
10 Forgery and Counterfeiting	1	1	0	0	0	
11 Fraud	2	2	0	0	0	
13 Stolen Property: Buying, Receiving, Possessing	12	11	1	0	0	
14 Vandalism	5	5	0	0	0	
15 Weapons: Carrying, Possessing, etc.	2	2	0	0	0	
17 Sex Offenses (Except Forcible Rape/Prostitution)	1	1	0	0	0	
18A Sale/Manufacturing: Opium or Cocaine	3	2	1	0	0	
18B Sale/Manufacturing: Marijuana	2	2	0	0	0	
18E Possession: Opium or Cocaine	8	8	0	0	0	
18F Possession: Marijuana	52	49	2	1	0	
20 Offenses Against Family and Children	42	42	0	0	0	
21 Driving Under the Influence	63	63	0	0	0	
22 Liquor Laws	4	4	0	0	0	
23 Drunkenness	7	7	0	0	0	
24 Disorderly Conduct	10	9	1	0	0	
25 Vagrancy	1	1	0	0	0	
26 All Other Offenses (Except Traffic)	224	207	15	2	0	
TOTAL ARRESTS FOR WARREN	548	520	25	3	0	
WARWICK 02 Forcible Rape	7	7	0	0	0	

Uniform Crime Keports

Persons Arrested - 18 years of age and over

	reisons Arrested - 18 year	-		D 1 1	Am. Indian or Alaskan	Asian or Pacific Islander
		Total	White	Black	Native	
	Robbery	13	11	2	0	0
	Aggravated Assault	59	55	1	0	3
	Burglary-Breaking or Entering	53	42	11	0	0
	Larceny-Theft (Except Motor Vehicle Theft)	546	448	84	1	13
07	Motor Vehicle Theft	21	18	3	0	0
08	Other Assaults (Return A-5e)	294	280	14	0	0
09	Arson	6	6	0	0	0
10	Forgery and Counterfeiting	17	17	0	0	0
11	Fraud	277	235	40	0	2
	Embezzlement	23	19	3	1	0
13	Stolen Property: Buying, Receiving, Possessing	46	43	3	0	0
14	Vandalism	77	74	2	0	1
15	Weapons: Carrying, Possessing, etc.	22	21	1	0	0
17	Sex Offenses (Except Forcible Rape/Prostitution)	11	11	0	0	0
18D	Sale/Manufacturing: Other Dang Non-Narcotic	3	2	1	0	0
18E	Possession: Opium or Cocaine	51	45	6	0	0
18F	Possession: Marijuana	160	148	9	2	1
18G	Possession: Synthetic Narcotics	4	4	0	0	0
18H	Possession: Other Dang Non-Narcotic Drugs	14	13	1	0	0
20	Offenses Against Family and Children	9	9	0	0	0
21	Driving Under the Influence	112	110	2	0	0
22	Liquor Laws	20	20	0	0	0
24	Disorderly Conduct	133	125	8	0	0
25	Vagrancy	18	16	2	0	0
26	All Other Offenses (Except Traffic)	88	79	9	0	0
ТО	TAL ARRESTS FOR WARWICK	2,084	1,858	202	4	20
	GREENWICH Aggravated Assault	1	1	0	0	0
	Larceny-Theft (Except Motor Vehicle Theft)	6	6	0	0	0
	Other Assaults (Return A-5e)	18	18	0	0	0
	Fraud	1	1	0	0	0
	Stolen Property: Buying, Receiving, Possessing	2	2	0	0	0
	Vandalism	8	8	0	0	0
	Sex Offenses (Except Forcible Rape/Prostitution)	2	2	0	0	0
17	Sex energies (Except i orefore Ruper i fostitution)	2	2	0	0	Ū

82

	Total	White	Black	Am. Indian or Alaskan Native	Asian or Pacific Islander
18F Possession: Marijuana	18	18	0	0	0
21 Driving Under the Influence	5	5	0	0	0
22 Liquor Laws	2	2	0	0	0
23 Drunkenness	3	3	0	0	0
24 Disorderly Conduct	3	3	0	0	0
26 All Other Offenses (Except Traffic)	67	67	0	0	0
TOTAL ARRESTS FOR WEST GREENWICH	136	136	0	0	0
WEST WARWICK 02 Forcible Rape	4	4	0	0	0
03 Robbery	4	4	0	0	0
04 Aggravated Assault	25	- 23	1	0	1
05 Burglary-Breaking or Entering	10	9	1	0	0
06 Larceny-Theft (Except Motor Vehicle Theft)	33	33	0	0	0
07 Motor Vehicle Theft	5	3	2	0	0
08 Other Assaults (Return A-5e)	236	227	9	0	0
09 Arson	2	2	0	0	0
10 Forgery and Counterfeiting	6	3	3	0	0
11 Fraud	11	10	1	0	0
12 Embezzlement	2	2	0	0	0
13 Stolen Property: Buying, Receiving, Possessing	1	1	0	0	0
14 Vandalism	40	38	2	0	0
15 Weapons: Carrying, Possessing, etc.	8	6	2	0	0
17 Sex Offenses (Except Forcible Rape/Prostitution)	2	2	0	0	0
18B Sale/Manufacturing: Marijuana	3	3	0	0	0
18D Sale/Manufacturing: Other Dang Non-Narcotic	1	1	0	0	0
18E Possession: Opium or Cocaine	8	7	1	0	0
18F Possession: Marijuana	73	70	2	1	0
18H Possession: Other Dang Non-Narcotic Drugs	5	5	0	0	0
20 Offenses Against Family and Children	1	1	0	0	0
21 Driving Under the Influence	42	41	0	1	0
22 Liquor Laws	12	12	0	0	0
24 Disorderly Conduct	115	110	4	0	1
25 Vagrancy	2	2	0	0	0
26 All Other Offenses (Except Traffic)	792	737	50	5	0
TOTAL ARRESTS FOR WEST WARWICK	1,443	1,356	78	7	2



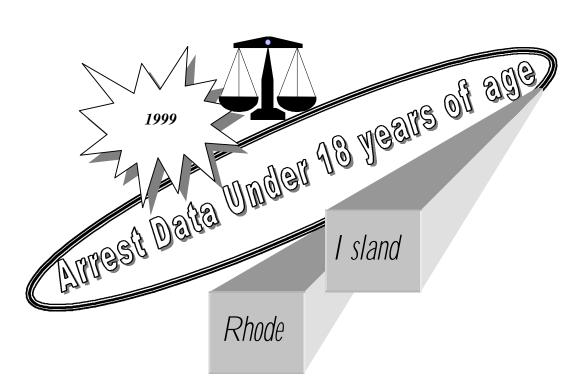
Persons Arrested -	18 years of age and over	٦r
reisons Anesteu -	To years of age and ove	51

Tersons Arrested - To year	Total	White	Black	Am. Indian or Alaskan Native	Asian or Pacific Islander
WESTERLY 02 Forcible Rape	3	3	0	0	0
04 Aggravated Assault	14	13	1	0	0
05 Burglary-Breaking or Entering	14	8	2	0	0
06 Larceny-Theft (Except Motor Vehicle Theft)	47	45	2	0	0
07 Motor Vehicle Theft	1	13	0	0	0
08 Other Assaults (Return A-5e)	69	66	2	1	0
09 Arson	1	1	0	0	0
11 Fraud	67	64	3	0	0
12 Embezzlement	1	1	0	0	0
13 Stolen Property: Buying, Receiving, Possessing	14	12	2	0	0
14 Vandalism	30	29	1	0	0
15 Weapons: Carrying, Possessing, etc.	7	6	1	0	0
17 Sex Offenses (Except Forcible Rape/Prostitution)	4	4	0	0	0
18A Sale/Manufacturing: Opium or Cocaine	3	1	2	0	0
18B Sale/Manufacturing: Marijuana	4	4	0	0	0
18C Sale/Manufacturing: Synthetic Narcotics	1	1	0	0	0
18E Possession: Opium or Cocaine	26	23	3	0	0
18F Possession: Marijuana	60	57	2	0	1
18G Possession: Synthetic Narcotics	1	1	0	0	0
20 Offenses Against Family and Children	107	101	4	2	0
21 Driving Under the Influence	104	103	1	0	0
22 Liquor Laws	35	35	0	0	0
23 Drunkenness	1	0	1	0	0
24 Disorderly Conduct	173	168	4	1	0
26 All Other Offenses (Except Traffic)	381	357	24	0	0
TOTAL ARRESTS FOR WESTERLY	1,164	1,104	55	4	1
WOONSOCKET 01A Murder and Nonnegligent Manslaughter	2	1	1	0	0
02 Forcible Rape	4	4	0	0	0
03 Robbery	8	4	4	0	0
04 Aggravated Assault	49	38	11	0	0
05 Burglary-Breaking or Entering	44	32	12	0	0

	Persons Arrested - 18 year	s of age a	nd over				1 73
		Total	White	Black	Am. Indian or Alaskan Native	Asian or Pacific Islander	aports
06	Larceny-Theft (Except Motor Vehicle Theft)	67	54	12	0	1	₹
07	Motor Vehicle Theft	15	14	1	0	0	9
08	Other Assaults (Return A-5e)	363	319	42	0	2	ime
10	Forgery and Counterfeiting	2	2	0	0	0	
11	Fraud	37	35	2	0	0	$ \vee $
12	Embezzlement	4	4	0	0	0	2
13	Stolen Property: Buying, Receiving, Possessing	31	24	7	0	0	
14	Vandalism	66	54	11	0	1	N.
15	Weapons: Carrying, Possessing, etc.	22	16	5	0	1	ľ
16	Prostitution and Commercialized Vice	9	8	0	0	1	0
17	Sex Offenses (Except Forcible Rape/Prostitution)	10	8	1	0	1	
18A	Sale/Manufacturing: Opium or Cocaine	13	8	5	0	0	
18B	Sale/Manufacturing: Marijuana	5	4	1	0	0	
18E	Possession: Opium or Cocaine	56	46	10	0	0	
18F	Possession: Marijuana	123	103	20	0	0	
18G	Possession: Synthetic Narcotics	1	1	0	0	0	
18H	Possession: Other Dang Non-Narcotic Drugs	1	1	0	0	0	
19A	Gambling: Bookmaking	8	8	0	0	0	
20	Offenses Against Family and Children	55	44	11	0	0	
21	Driving Under the Influence	81	74	6	0	1	
22	Liquor Laws	30	25	4	0	1	
24	Disorderly Conduct	66	51	15	0	0	
26	All Other Offenses (Except Traffic)	156	120	35	0	1	
TC	TAL ARRESTS FOR WOONSOCKET	1,328	1,102	216	0	10	



Uniform Crime Keports



Uniform Crime Reports



State Wide Summary Report

	Persons Arrested -	Am. Indian or Alaskan	Asian or Pacific			
		Total	White	Black	Native	Islander
01A	Murder and Nonnegligent Manslaughter	4	1	0	0	3
02	Forcible Rape	18	16	0	2	0
03	Robbery	95	50	39	0	6
04	Aggravated Assault	142	112	25	4	1
05	Burglary-Breaking or Entering	329	275	49	4	1
06	Larceny-Theft (Except Motor Vehicle Theft)	1,128	877	200	6	45
07	Motor Vehicle Theft	229	103	114	1	11
08	Other Assaults (Return A-5e)	835	658	162	3	12
09	Arson	37	34	3	0	0
10	Forgery and Counterfeiting	17	16	1	0	0
11	Fraud	28	27	0	1	0
12	Embezzlement	16	12	4	0	0
13	Stolen Property: Buying, Receiving, Possessing	99	85	12	1	1
14	Vandalism	594	515	76	0	3
15	Weapons: Carrying, Possessing, etc.	154	131	20	0	3
16	Prostitution and Commercialized Vice	2	2	0	0	0
17	Sex Offenses (Except Forcible Rape/Prostitution)	30	27	2	0	1
18A	Sale/Manufacturing: Opium or Cocaine	53	25	24	0	4
18B	Sale/Manufacturing: Marijuana	67	47	18	1	1
18C	Sale/Manufacturing: Synthetic Narcotics	3	1	2	0	0
18D	Sale/Manufacturing: Other Dang Non-Narcotic	2	2	0	0	0
18E	Possession: Opium or Cocaine	66	32	32	1	1
18F	Possession: Marijuana	528	460	65	2	1
18G	Possession: Synthetic Narcotics	4	3	1	0	0
18H	Possession: Other Dang Non-Narcotic Drugs	9	9	0	0	0
20	Offenses Against Family and Children	171	150	16	1	4
21	Driving Under the Influence	34	34	0	0	0
22	Liquor Laws	205	197	7	0	1
23	Drunkenness	5	5	0	0	0
24	Disorderly Conduct	467	387	75	2	3
25	Vagrancy	38	35	3	0	0
26	All Other Offenses (Except Traffic)	1,327	1,153	161	5	8
27	Suspicion	164	138	18	0	8
28	Curfew and Loitering Law Violations	53	42	11	0	0
29	Run-Aways	386	319	59	3	5
GRA	AND TOTAL	7,339	5,980	1,199	37	123

	10	2			- 1 Con
Persons Arrested - und	er 18 yea	rs of ag	ge		
	Total	White	Black	Am. Indian or Alaskan Native	Asian or Pacific Islander
BARRINGTON 03 Robbery	1	1	0	0	0
04 Aggravated Assault	3	3	0	0	0
05 Burglary-Breaking or Entering	9	8	0	1	0
06 Larceny-Theft (Except Motor Vehicle Theft)	5	5	0	0	0
07 Motor Vehicle Theft	1	1	0	0	0
08 Other Assaults (Return A-5e)	6	6	0	0	0
10 Forgery and Counterfeiting	1	1	0	0	0
13 Stolen Property: Buying, Receiving, Possessing	1	1	0	0	0
14 Vandalism	24	23	1	0	0
15 Weapons: Carrying, Possessing, etc.	5	5	0	0	0
18B Sale/Manufacturing: Marijuana	1	1	0	0	0
18F Possession: Marijuana	15	15	0	0	0
22 Liquor Laws	13	13	0	0	0
24 Disorderly Conduct	8	8	0	0	0
25 Vagrancy	2	2	0	0	0
26 All Other Offenses (Except Traffic)	21	21	0	0	0
29 Run-Aways	3	3	0	0	0
TOTAL ARRESTS FOR BARRINGTON	119	117	1	1	0
BRISTOL	1	1	0	0	0
06 Larceny-Theft (Except Motor Vehicle Theft)08 Other Assaults (Return A-5e)	1 5	1 5	0 0	0	0
13 Stolen Property: Buying, Receiving, Possessing	2	2	0	0	0
14 Vandalism	1	2 1	0	0	0
15 Weapons: Carrying, Possessing, etc.	1	1	0	0	0
18F Possession: Marijuana	13	12	1	0	0
20 Offenses Against Family and Children	2	2	0	0	0
22 Liquor Laws	1	1	0	0	0
24 Disorderly Conduct	4	4	0	0	0
26 All Other Offenses (Except Traffic)	5	5	0	0	0
TOTAL ARRESTS FOR BRISTOL	35	34	1	0	0



Persons Arrested - under	18 years	of age
--------------------------	----------	--------

		-	<u>ر</u>				
		Total	White	Black	Am. Indian or Alaskan Native	Asian or Pacific Islander	
	VN UNIVERSITY Robbery	3	0	3	0	0	
06	Larceny-Theft (Except Motor Vehicle Theft)	4	2	2	0	0	
08	Other Assaults (Return A-5e)	1	0	1	0	0	
14	Vandalism	1	1	0	0	0	
18F	Possession: Marijuana	5	4	1	0	0	
26	All Other Offenses (Except Traffic)	2	1	1	0	0	
27	Suspicion	15	5	8	0	2	
29	Run-Aways	4	3	0	0	1	
ТОТ	CAL ARRESTS FOR BROWN UNIVERSITY	35	16	16	0	3	
	ILLVILLE Forcible Rape	1	1	0	0	0	
04	Aggravated Assault	2	2	0	0	0	
05	Burglary-Breaking or Entering	6	6	0	0	0	
06	Larceny-Theft (Except Motor Vehicle Theft)	6	6	0	0	0	
07	Motor Vehicle Theft	1	1	0	0	0	
08	Other Assaults (Return A-5e)	11	11	0	0	0	
09	Arson	1	1	0	0	0	
14	Vandalism	11	11	0	0	0	
15	Weapons: Carrying, Possessing, etc.	4	4	0	0	0	
18B	Sale/Manufacturing: Marijuana	2	2	0	0	0	
18F	Possession: Marijuana	10	10	0	0	0	
20	Offenses Against Family and Children	20	20	0	0	0	
22	Liquor Laws	3	3	0	0	0	
24	Disorderly Conduct	1	1	0	0	0	
25	Vagrancy	2	2	0	0	0	
26	All Other Offenses (Except Traffic)	22	22	0	0	0	
ТОТ	TAL ARRESTS FOR BURRILLVILLE	103	103	0	0	0	

Uniform Crime Keports

Crime in Rhode I sland 1999

ŝ

i ersons i nitested une		ino or ag				- 4
	Total	White	Black	Am. Indian or Alaskan Native	Asian or Pacific Islander	0
CENTRAL FALLS 02 Forcible Rape	2	2	0	0	0	
03 Robbery	1	0	1	0	0	inoi
04 Aggravated Assault	8	5	3	0	0	0
05 Burglary-Breaking or Entering	3 7	7	0	0	0	Ľ
06 Larceny-Theft (Except Motor Vehicle Theft)	7	6	1	0	0	Ş
07 Motor Vehicle Theft	1	0	1	0	0	2
08 Other Assaults (Return A-5e)	29	24	5	0	0	
09 Arson	1	1	0	0	0	N
13 Stolen Property: Buying, Receiving, Possessing	1	1	0	0	0	
14 Vandalism	31	28	3	0	0	
15 Weapons: Carrying, Possessing, etc.	2	1	1	0	0	
16 Prostitution and Commercialized Vice	1	1	0	0	0	
18F Possession: Marijuana	5	4	1	0	0	
20 Offenses Against Family and Children	4	3	1	0	0	
21 Driving Under the Influence	1	1	0	0	0	
22 Liquor Laws	2	2	0	0	0	
24 Disorderly Conduct	10	9	1	0	0	
25 Vagrancy	1	1	0	0	0	
26 All Other Offenses (Except Traffic)	124	100	22	2	0	
29 Run-Aways	4	4	0	0	0	
TOTAL ARRESTS FOR CENTRAL FALLS	242	200	40	2	0	
CHARLESTOWN						
04 Aggravated Assault	4	4	0	0	0	
05 Burglary-Breaking or Entering	8	8	0	0	0	
06 Larceny-Theft (Except Motor Vehicle Theft)	4	4	0	0	0	
08 Other Assaults (Return A-5e)	1	1	0	0	0	
14 Vandalism	7	7	0	0	0	
18F Possession: Marijuana	10	9	1	0	0	
21 Driving Under the Influence	2	2	0	0	0	

91

Persons Arrested - une	der 18 years of age
------------------------	---------------------

	Total	White	Black	Am. Indian or Alaskan Native	Asian or Pacific Islander
22 Liquor Laws	1	1	0	0	0
24 Disorderly Conduct	1	1	0	0	0
26 All Other Offenses (Except Traffic)	13	13	0	0	0
TOTAL ARRESTS FOR CHARLESTOWN	51	50	1	0	0
COVENTRY	1	1	0	0	0
02 Forcible Rape	1	1	0	0	0
04 Aggravated Assault	2	2	0	0	0
05 Burglary-Breaking or Entering	7	7	0	0	0
06 Larceny-Theft (Except Motor Vehicle Theft)	54	53	1	0	0
08 Other Assaults (Return A-5e)	51	48	3	0	0
09 Arson	2	2	0	0	0
10 Forgery and Counterfeiting	1	1	0	0	0
11 Fraud	1	1	0	0	0
12 Embezzlement	1	1	0	0	0
13 Stolen Property: Buying, Receiving, Possessing	8	8	0	0	0
14 Vandalism	21	18	3	0	0
15 Weapons: Carrying, Possessing, etc.	4	4	0	0	0
17 Sex Offenses (Except Forcible Rape/Prostitution)	2	2	0	0	0
18B Sale/Manufacturing: Marijuana	4	4	0	0	0
18E Possession: Opium or Cocaine	1	1	0	0	0
18F Possession: Marijuana	18	18	0	0	0
18H Possession: Other Dang Non-Narcotic Drugs	1	1	0	0	0
20 Offenses Against Family and Children	31	30	1	0	0
22 Liquor Laws	5	5	0	0	0
24 Disorderly Conduct	7	7	0	0	0
25 Vagrancy	3	3	0	0	0
26 All Other Offenses (Except Traffic)	53	52	1	0	0
29 Run-Aways	17	16	1	0	0
TOTAL ARRESTS FOR COVENTRY	295	285	10	0	0

92

CRANSTON	Total	White	Black	Am. Indian or Alaskan Native	Asian or Pacific Islander
02 Forcible Rape	1	1	0	0	0
03 Robbery	6	6	0	0	0
04 Aggravated Assault	12	11	1	0	0
05 Burglary-Breaking or Entering	22	22	0	0	0
06 Larceny-Theft (Except Motor Vehicle Theft)	65	56	8	0	1
07 Motor Vehicle Theft	4	4	0	0	0
08 Other Assaults (Return A-5e)	43	39	2	0	2
09 Arson	1	1	0	0	0
11 Fraud	1	1	0	0	0
12 Embezzlement	1	1	0	0	0
13 Stolen Property: Buying, Receiving, Possessing	5	4	1	0	0
14 Vandalism	28	23	4	0	1
15 Weapons: Carrying, Possessing, etc.	13	13	0	0	0
17 Sex Offenses (Except Forcible Rape/Prostitution)	1	1	0	0	0
18A Sale/Manufacturing: Opium or Cocaine	15	13	0	0	2
22 Liquor Laws	2	2	0	0	0
24 Disorderly Conduct	33	32	1	0	0
26 All Other Offenses (Except Traffic)	46	44	0	0	2
27 Suspicion	64	56	2	0	6
TOTAL ARRESTS FOR CRANSTON	363	330	19	0	14
CUMBERLAND 02 Forcible Rape	2	2	0	0	0
04 Aggravated Assault	2	2	0	0	0
05 Burglary-Breaking or Entering	9	9	0	0	0
06 Larceny-Theft (Except Motor Vehicle Theft)	51	41	8	2	0
08 Other Assaults (Return A-5e)	6	5	1	0	0
09 Arson	2	2	0	0	0
10 Forgery and Counterfeiting	1	1	0	0	0
14 Vandalism	16	15	1	0	0
15 Weapons: Carrying, Possessing, etc.	4	4	0	0	0

ports erro 2ULO Sal



	-	-	-	Am. Indian or Alaskan	Asian or Pacific
	Total		Black	Native	Islander
18B Sale/Manufacturing: Marijuana	2	2	0	0	0
18F Possession: Marijuana	15	15	0	0	0
18H Possession: Other Dang Non-Narcotic Drugs	1	1	0	0	0
22 Liquor Laws	5	5	0	0	0
24 Disorderly Conduct	1	1	0	0	0
26 All Other Offenses (Except Traffic)	10	8	2	0	0
29 Run-Aways	12	12	0	0	0
TOTAL ARRESTS FOR CUMBERLAND	139	125	12	2	0
EAST GREENWICH 05 Burglary-Breaking or Entering	10	10	0	0	0
06 Larceny-Theft (Except Motor Vehicle Theft)	5	5	0	0	0
08 Other Assaults (Return A-5e)	4	3	1	0	0
09 Arson	1	1	0	0	0
10 Forgery and Counterfeiting	1	1	0	0	0
13 Stolen Property: Buying, Receiving, Possessing	2	2	0	0	0
14 Vandalism	15	13	2	0	0
18F Possession: Marijuana	10	10	0	0	0
22 Liquor Laws	5	5	0	0	0
24 Disorderly Conduct	14	12	1	1	0
25 Vagrancy	4	4	0	0	0
26 All Other Offenses (Except Traffic)	46	44	2	0	0
29 Run-Aways	2	2	0	0	0
TOTAL ARRESTS FOR EAST GREENWICH	119	112	6	1	0
EAST PROVIDENCE 03 Robbery	6	4	2	0	0
04 Aggravated Assault	6	6	0	0	0
05 Burglary-Breaking or Entering	14	11	3	0	0
06 Larceny-Theft (Except Motor Vehicle Theft)	29	21	7	0	1
07 Motor Vehicle Theft	1	1	0	0	0
08 Other Assaults (Return A-5e)	17	15	2	0	0
	17	15		U	Ū

rts

	Total	White	Black	Am. Indian or Alaskan Native	Asian or Pacific Islander
09 Arson	2	2	0	0	0
12 Embezzlement	1	1	0	0	0
13 Stolen Property: Buying, Receiving, Possessing	2	2	0	0	0
14 Vandalism	11	8	3	0	0
15 Weapons: Carrying, Possessing, etc.	9	5	4	0	0
18B Sale/Manufacturing: Marijuana	5	5	0	0	0
18E Possession: Opium or Cocaine	2	1	1	0	0
18F Possession: Marijuana	22	21	0	1	0
22 Liquor Laws	5	4	1	0	0
24 Disorderly Conduct	18	17	1	0	0
25 Vagrancy	3	2	1	0	0
26 All Other Offenses (Except Traffic)	42	32	10	0	0
TOTAL ARRESTS FOR EAST PROVIDENCE	195	158	35	1	1
FOSTER 05 Burglary-Breaking or Entering	2	2	0	0	0
14 Vandalism	1	1	0	0	0
18F Possession: Marijuana	1	1	0	0	0
20 Offenses Against Family and Children	1	1	0	0	0
24 Disorderly Conduct	1	1	0	0	0
26 All Other Offenses (Except Traffic)	7	7	0	0	0
TOTAL ARRESTS FOR FOSTER	13	13	0	0	0
GLOCESTER					
04 Aggravated Assault	2	2	0	0	0
05 Burglary-Breaking or Entering	2	2	0	0	0
06 Larceny-Theft (Except Motor Vehicle Theft)	4	4	0	0	0
07 Motor Vehicle Theft	2	2	0	0	0
08 Other Assaults (Return A-5e)	9	8	1	0	0
13 Stolen Property: Buying, Receiving, Possessing	2	2	0	0	0
14 Vandalism	12	12	0	0	0
15 Weapons: Carrying, Possessing, etc.	3	3	0	0	0



	Total	White	Black	Am. Indian or Alaskan Native	Asian or Pacific Islander
17 Sex Offenses (Except Forcible Rape/Prostitution)	10121	1	0	0	0
18F Possession: Marijuana	15	15	0	0	0
22 Liquor Laws	1	1	0	0	0
24 Disorderly Conduct	7	7	0	0	0
25 Vagrancy	1	1	0	0	0
26 All Other Offenses (Except Traffic)	56	53	3	0	0
28 Curfew and Loitering Law Violations	3	3	0	0	0
29 Run-Aways	1	1	0	0	0
TOTAL ARRESTS FOR GLOCESTER	121	117	4	0	0
HOPKINTON	2	2	1	0	0
05 Burglary-Breaking or Entering	3	2	1	0	0
06 Larceny-Theft (Except Motor Vehicle Theft)	1	1	0	0	0
07 Motor Vehicle Theft	1	1	0	0	0
08 Other Assaults (Return A-5e)	7 4	7 4	0 0	0 0	0 0
13 Stolen Property: Buying, Receiving, Possessing14 Vandalism	13	4 13	0	0	0
	15	15	0	0	0
18A Sale/Manufacturing: Opium or Cocaine18B Sale/Manufacturing: Marijuana	1	1 0	1	0	0
18C Sale/Manufacturing: Synthetic Narcotics	2	0	2	0	0
18F Possession: Marijuana	2	6	1	0	0
21 Driving Under the Influence	2	2	0	0	0
22 Liquor Laws	4	- 3	1	0	0
24 Disorderly Conduct	4	3	1	0	0
26 All Other Offenses (Except Traffic)	35	34	1	0	0
29 Run-Aways	11	11	0	0	0
TOTAL ARRESTS FOR HOPKINTON	96	88	8	0	0
JAMESTOWN			-	_	-
05 Burglary-Breaking or Entering	6	6	0	0	0
06 Larceny-Theft (Except Motor Vehicle Theft)	8	7	1	0	0
08 Other Assaults (Return A-5e)	1	1	0	0	0

	Persons Arrested - under 18 years of age						
		Total		Black	Am. Indian or Alaskan Native	Asian or Pacific Islander	aport
14	Vandalism	3	3	0	0	0	
18F	Possession: Marijuana	3	3	0	0	0	2
20	Offenses Against Family and Children	6	6	0	0	0	i.
22	Liquor Laws	2	2	0	0	0	\mathbb{O}
26	All Other Offenses (Except Traffic)	7	7	0	0	0	2
TO	TAL ARRESTS FOR JAMESTOWN	36	35	1	0	0	012
	STON Robbery	2	2	0	0	0	Anif
04	Aggravated Assault	2	2	0	0	0	0
05	Burglary-Breaking or Entering	7	7	0	0	0	
06	Larceny-Theft (Except Motor Vehicle Theft)	18	16	2	0	0	
08	Other Assaults (Return A-5e)	26	24	2	0	0	
09	Arson	1	1	0	0	0	
10	Forgery and Counterfeiting	1	1	0	0	0	
11	Fraud	5	5	0	0	0	
13	Stolen Property: Buying, Receiving, Possessing	5	4	1	0	0	
14	Vandalism	23	23	0	0	0	
15	Weapons: Carrying, Possessing, etc.	5	5	0	0	0	
17	Sex Offenses (Except Forcible Rape/Prostitution)	1	1	0	0	0	
18B	Sale/Manufacturing: Marijuana	1	1	0	0	0	
18F	Possession: Marijuana	7	6	1	0	0	
18G	Possession: Synthetic Narcotics	1	1	0	0	0	
18H	Possession: Other Dang Non-Narcotic Drugs	1	1	0	0	0	
20	Offenses Against Family and Children	15	15	0	0	0	
21	Driving Under the Influence	2	2	0	0	0	
22	Liquor Laws	1	1	0	0	0	
24	Disorderly Conduct	11	10	1	0	0	
26	All Other Offenses (Except Traffic)	15	12	3	0	0	
27	Suspicion	72	64	8	0	0	
29	Run-Aways	14	12	2	0	0	
TOTAL ARE	RESTS FOR JOHNSTON	236	216	20	0	0	

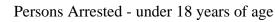


Uniform Crime Keports

Persons Arrested - under	18 yea	rs of age
--------------------------	--------	-----------

	Total		Black	Am. Indian or Alaskan Native	Asian or Pacific Islander
LINCOLN	2	2	0	0	0
04 Aggravated Assault	2	2	0	0	0
05 Burglary-Breaking or Entering	4	4	0	0	0
06 Larceny-Theft (Except Motor Vehicle Theft)	17	13	2	0	2
07 Motor Vehicle Theft	1	1	0	0	0
08 Other Assaults (Return A-5e)	16	11	5	0	0
09 Arson	1	1	0	0	0
11 Fraud	1	1	0	0	0
13 Stolen Property: Buying, Receiving, Possessing	8	8	0	0	0
14 Vandalism	27	25	2	0	0
15 Weapons: Carrying, Possessing, etc.	1	1	0	0	0
18B Sale/Manufacturing: Marijuana	1	1	0	0	0
18F Possession: Marijuana	9	8	1	0	0
18H Possession: Other Dang Non-Narcotic Drugs	1	1	0	0	0
20 Offenses Against Family and Children	2	2	0	0	0
21 Driving Under the Influence	2	2	0	0	0
22 Liquor Laws	13	13	0	0	0
24 Disorderly Conduct	5	4	1	0	0
26 All Other Offenses (Except Traffic)	31	29	2	0	0
29 Run-Aways	21	19	2	0	0
TOTAL ARRESTS FOR LINCOLN	163	146	15	0	2
LITTLE COMPTON 05 Burglary-Breaking or Entering	5	5	0	0	0
06 Larceny-Theft (Except Motor Vehicle Theft)	1	1	0	0	0
08 Other Assaults (Return A-5e)	0	0	0	0	0
18E Possession: Opium or Cocaine	1	1	0	0	0
18F Possession: Marijuana	3	3	0	0	0
21 Driving Under the Influence	2	2	0	0	0
22 Liquor Laws	1	1	0	0	0

Persons Arrested - under 18 years of age										
	Total	White	Black	Am. Indian or Alaskan Native	Asian or Pacific Islander	200				
26 All Other Offenses (Except Traffic)	2	2	0	0	0	◀				
TOTAL ARRESTS FOR LITTLE COMPTON	15	15	0	0	0					
MIDDLETOWN										
04 Aggravated Assault	4	3	1	0	0	リ				
05 Burglary-Breaking or Entering	2	2	0	0	0	8				
06 Larceny-Theft (Except Motor Vehicle Theft)	16	10	6	0	0					
07 Motor Vehicle Theft	3	1	2	0	0					
08 Other Assaults (Return A-5e)	23	21	2	0	0					
14 Vandalism	10	5	5	0	0	6				
15 Weapons: Carrying, Possessing, etc.	5	4	1	0	0					
18B Sale/Manufacturing: Marijuana	1	0	1	0	0					
18F Possession: Marijuana	11	11	0	0	0					
18H Possession: Other Dang Non-Narcotic Drugs	1	1	0	0	0					
20 Offenses Against Family and Children	3	3	0	0	0					
22 Liquor Laws	4	4	0	0	0					
24 Disorderly Conduct	20	16	4	0	0					
26 All Other Offenses (Except Traffic)	36	31	4	1	0					
29 Run-Aways	7	6	0	1	0					
TOTAL ARRESTS FOR MIDDLETOWN	146	118	26	2	0					
NARRAGANSETT										
03 Robbery	2	2	0	0	0					
04 Aggravated Assault	1	0	1	0	0					
05 Burglary-Breaking or Entering	1	1	0	0	0					
06 Larceny-Theft (Except Motor Vehicle Theft)	10	9	0	0	1					
07 Motor Vehicle Theft	5	4	0	0	1					
08 Other Assaults (Return A-5e)	6	6	0	0	0					
12 Embezzlement	1	1	0	0	0					
14 Vandalism	3	3	0	0	0					
18F Possession: Marijuana	10	9	1	0	0					
18H Possession: Other Dang Non-Narcotic Drugs	1	1	0	0	0					
						11				



	2				
	Total	White	Black	Am. Indian or Alaskan Native	Asian or Pacific Islander
22 Liquor Laws	10tai 3	winte 3	Diack 0	0	0
24 Disorderly Conduct	13	13	0	0	0
•	13	6	1	0	0
26 All Other Offenses (Except Traffic)	3	2	1	0	0
29 Run-Aways	-		-	-	
TOTAL ARRESTS FOR NARRAGANSETT	66	60	4	0	2
NARRAGANSETT TRIBAL 21 Driving Under the Influence	1	1	0	0	0
TOTAL ARRESTS FOR NARRAGANSETT TRIBAL	1	1	0	0	0
NEW SHOREHAM 06 Larceny-Theft (Except Motor Vehicle Theft)	1	1	0	0	0
08 Other Assaults (Return A-5e)	1	1	0	0	0
11 Fraud	1	1	0	0	0
13 Stolen Property: Buying, Receiving, Possessing	1	1	0	0	0
18F Possession: Marijuana	9	9	0	0	0
21 Driving Under the Influence	1	1	0	0	0
22 Liquor Laws	4	4	0	0	0
26 All Other Offenses (Except Traffic)	1	1	0	0	0
TOTAL ARRESTS FOR NEW SHOREHAM	19	19	0	0	0
NEWBORE					
NEWPORT 03 Robbery	12	8	4	0	0
04 Aggravated Assault	8	5	3	0	0
05 Burglary-Breaking or Entering	39	33	6	0	0
06 Larceny-Theft (Except Motor Vehicle Theft)	66	30	36	0	0
07 Motor Vehicle Theft	17	9	8	0	0
08 Other Assaults (Return A-5e)	88	49	38	0	1
09 Arson	2	1	1	0	0
10 Forgery and Counterfeiting	5	5	0	0	0
12 Embezzlement	1	0	1	0	0
13 Stolen Property: Buying, Receiving, Possessing	3	3	0	0	0

	Persons Arrested - under	er 18 yea	rs of ag	ge			1 3
		Total	White	Black	Am. Indian or Alaskan Native	Asian or Pacific Islander	aports
14	Vandalism	25	14	11	0	0	עו
15	Weapons: Carrying, Possessing, etc.	13	10	3	0	0	2
17	Sex Offenses (Except Forcible Rape/Prostitution)	1	0	1	0	0	owi.
18A	Sale/Manufacturing: Opium or Cocaine	2	1	1	0	0	[0]
18B	Sale/Manufacturing: Marijuana	6	2	4	0	0	4
18E	Possession: Opium or Cocaine	1	0	1	0	0	2
18F	Possession: Marijuana	21	14	7	0	0	Ň
21	Driving Under the Influence	1	1	0	0	0	1 r
22	Liquor Laws	12	10	1	0	1	ろ
24	Disorderly Conduct	13	6	7	0	0	
26	All Other Offenses (Except Traffic)	31	19	12	0	0	
29	Run-Aways	32	20	12	0	0	
TOT	TAL ARRESTS FOR NEWPORT	399	240	157	0	2	
	H KINGSTOWN Robbery	1	0	1	0	0	
05	Burglary-Breaking or Entering	4	4	0	0	0	
06	Larceny-Theft (Except Motor Vehicle Theft)	18	18	0	0	0	
07	Motor Vehicle Theft	1	1	0	0	0	
08	Other Assaults (Return A-5e)	13	12	0	0	1	
10	Forgery and Counterfeiting	4	4	0	0	0	
12	Embezzlement	1	1	0	0	0	
14	Vandalism	8	7	1	0	0	
15	Weapons: Carrying, Possessing, etc.	3	3	0	0	0	
17	Sex Offenses (Except Forcible Rape/Prostitution)	2	2	0	0	0	
18B	Sale/Manufacturing: Marijuana	1	1	0	0	0	
18F	Possession: Marijuana	21	19	2	0	0	
20	Offenses Against Family and Children	1	1	0	0	0	
21	Driving Under the Influence	2	2	0	0	0	
22	Liquor Laws	5	5	0	0	0	
24	Disorderly Conduct	11	6	5	0	0	

Persons Arrested - u	under 18	years	of age
----------------------	----------	-------	--------

				Am. Indian or Alaskan	Asian or Pacific
	Total	White		Native	Islander
26 All Other Offenses (Except Traffic)	17	17	0	0	0
27 Suspicion	11	11	0	0	0
29 Run-Aways	12	12	0	0	0
TOTAL ARRESTS FOR NORTH KINGSTOWN	136	126	9	0	1
NORTH PROVIDENCE					
03 Robbery	2	1	1	0	0
04 Aggravated Assault	6	4	2	0	0
05 Burglary-Breaking or Entering	6	5	0	0	1
06 Larceny-Theft (Except Motor Vehicle Theft)	13	9	4	0	0
07 Motor Vehicle Theft	1	1	0	0	0
08 Other Assaults (Return A-5e)	29	26	3	0	0
13 Stolen Property: Buying, Receiving, Possessing	3	2	1	0	0
14 Vandalism	6	6	0	0	0
15 Weapons: Carrying, Possessing, etc.	1	1	0	0	0
17 Sex Offenses (Except Forcible Rape/Prostitution)	2	2	0	0	0
18B Sale/Manufacturing: Marijuana	10	10	0	0	0
18E Possession: Opium or Cocaine	1	1	0	0	0
18F Possession: Marijuana	3	3	0	0	0
18H Possession: Other Dang Non-Narcotic Drugs	1	1	0	0	0
20 Offenses Against Family and Children	16	16	0	0	0
24 Disorderly Conduct	18	17	1	0	0
26 All Other Offenses (Except Traffic)	3	3	0	0	0
TOTAL ARRESTS FOR NORTH PROVIDENCE	121	108	12	0	1
NORTH SMITHFIELD 04 Aggravated Assault	3	3	0	0	0
04 Aggravated Assault 05 Burglary-Breaking or Entering	4	4	0	0	0
06 Larceny-Theft (Except Motor Vehicle Theft)	9	6	0	3	0
08 Other Assaults (Return A-5e)	15	13	2	0	0
09 Arson	3	3	0	0	0
11 Fraud	4	4	0	0	0

102

						5-5
Persons Arrested - und	ler 18 yea Total		ge Black	Am. Indian or Alaskan Native	Asian or Pacific Islander	aports
14 Vandalism	12	11	1	0	0	∛
15 Weapons: Carrying, Possessing, etc.	1	1	0	0	0	2
18B Sale/Manufacturing: Marijuana	1	1	0	0	0	<u>.</u>
18E Possession: Opium or Cocaine	1	1	0	0	0	[0]
18F Possession: Marijuana	9	9	0	0	0	~ ~
20 Offenses Against Family and Children	2	2	0	0	0	ŝ
22 Liquor Laws	5	5	0	0	0	N.
24 Disorderly Conduct	2	2	0	0	0	2
25 Vagrancy	7	7	0	0	0	0
26 All Other Offenses (Except Traffic)	25	25	0	0	0	
29 Run-Aways	1	1	0	0	0	
TOTAL ARRESTS FOR NORTH SMITHFIELD	104	98	3	3	0	
PAWTUCKET 02 Forcible Rape	2	2	0	0	0	
03 Robbery	8	4	4	0	0	
04 Aggravated Assault	9	8	1	0	0	
05 Burglary-Breaking or Entering	20	15	5	0	0	
06 Larceny-Theft (Except Motor Vehicle Theft)	71	51	20	0	0	
07 Motor Vehicle Theft	13	8	5	0	0	
08 Other Assaults (Return A-5e)	28	25	3	0	0	
09 Arson	4	2	2	0	0	
11 Fraud	1	1	0	0	0	
13 Stolen Property: Buying, Receiving, Possessing	9	8	1	0	0	
14 Vandalism	28	21	7	0	0	
15 Weapons: Carrying, Possessing, etc.	12	8	4	0	0	
18A Sale/Manufacturing: Opium or Cocaine	1	0	1	0	0	
18B Sale/Manufacturing: Marijuana	3	2	1	0	0	
18E Possession: Opium or Cocaine	5	3	2	0	0	
18F Possession: Marijuana	29	20	9	0	0	
18H Possession: Other Dang Non-Narcotic Drugs	1	1	0	0	0	

Persons Arrested - under 18	8 years of age
-----------------------------	----------------

		Total	White	Black	Am. Indian or Alaskan Native	Asian or Pacific Islander
20	Offenses Against Family and Children	3	2	1	0	0
	Liquor Laws	3	2	1	0	0
24	Disorderly Conduct	18	13	5	0	0
25	Vagrancy	10	8	2	0	0
26	All Other Offenses (Except Traffic)	114	76	38	0	0
28	Curfew and Loitering Law Violations	33	23	10	0	0
29	Run-Aways	1	0	1	0	0
ТОТ	CAL ARRESTS FOR PAWTUCKET	426	303	123	0	0
PORT	SMOUTH					
02	Forcible Rape	3	3	0	0	0
04	Aggravated Assault	4	4	0	0	0
05	Burglary-Breaking or Entering	5	5	0	0	0
06	Larceny-Theft (Except Motor Vehicle Theft)	13	13	0	0	0
08	Other Assaults (Return A-5e)	26	23	3	0	0
13	Stolen Property: Buying, Receiving, Possessing	2	2	0	0	0
14	Vandalism	19	16	3	0	0
15	Weapons: Carrying, Possessing, etc.	10	10	0	0	0
17	Sex Offenses (Except Forcible Rape/Prostitution)	1	1	0	0	0
18B	Sale/Manufacturing: Marijuana	2	1	1	0	0
18F	Possession: Marijuana	11	11	0	0	0
20	Offenses Against Family and Children	14	12	1	1	0
21	Driving Under the Influence	3	3	0	0	0
22	Liquor Laws	48	48	0	0	0
23	Drunkenness	1	1	0	0	0
24	Disorderly Conduct	7	6	1	0	0
25	Vagrancy	1	1	0	0	0
26	All Other Offenses (Except Traffic)	23	22	1	0	0
29	Run-Aways	110	89	19	2	0
ТОТ	AL ARRESTS FOR PORTSMOUTH	303	271	29	3	0

Crime in Rhode I sland 1999

Persor	is Arrested - unde	er 18 yea	rs of ag	ge	A	0.000	
		Total	White	Black	Am. Indian or Alaskan Native	Asian or Pacific Islander	
ROVIDENCE							
01A Murder and Nonnegligent Mansl	aughter	4	1	0	0	3	
02 Forcible Rape		2	0	0	2	0	
03 Robbery		35	13	21	0	1	
04 Aggravated Assault		25	16	8	0	1	
05 Burglary-Breaking or Entering		49	21	27	1	0	
06 Larceny-Theft (Except Motor Ve	ehicle Theft)	115	56	43	0	16	
07 Motor Vehicle Theft		157	52	94	1	10	
08 Other Assaults (Return A-5e)		122	61	54	2	5	
09 Arson		2	2	0	0	0	
10 Forgery and Counterfeiting		2	1	1	0	0	
12 Embezzlement		1	0	1	0	0	
13 Stolen Property: Buying, Receiv	ing, Possessing	8	3	3	1	1	
14 Vandalism		55	34	20	0	1	
15 Weapons: Carrying, Possessing,	etc.	20	13	4	0	3	
16 Prostitution and Commercialized	Vice	1	1	0	0	0	
17 Sex Offenses (Except Forcible R	ape/Prostitution)	4	2	1	0	1	
18A Sale/Manufacturing: Opium or C	Cocaine	29	6	21	0	2	
18B Sale/Manufacturing: Marijuana		18	6	10	1	1	
18D Sale/Manufacturing: Other Dang	Non-Narcotic	2	2	0	0	0	
18E Possession: Opium or Cocaine		39	12	25	1	1	
18F Possession: Marijuana		41	17	24	0	0	
20 Offenses Against Family and Ch	ildren	45	29	12	0	4	
21 Driving Under the Influence		1	1	0	0	0	
22 Liquor Laws		13	12	1	0	0	
24 Disorderly Conduct		55	30	23	1	1	
26 All Other Offenses (Except Traff	ïc)	51	29	19	1	2	
TOTAL ARRESTS FOR PROVIDEN	ICE	896	420	412	11	53	
RICHMOND							
04 Aggravated Assault		5	1	0	4	0	
05 Burglary-Breaking or Entering		1	1	0	0	0	



					Am. Indian or Alaskan	Asian or Pacific
07	$\mathbf{L}_{\mathbf{r}}$	Total	White		Native	Islander
	Larceny-Theft (Except Motor Vehicle Theft)	3	3	0	0	0
	Motor Vehicle Theft	1	1	0	0	0
	Other Assaults (Return A-5e)	16	14	1	1	0
	Arson	1	1	0	0	0
	Fraud	2	2	0	0	0
	Stolen Property: Buying, Receiving, Possessing	1	1	0	0	0
	Vandalism	17	17	0	0	0
	Weapons: Carrying, Possessing, etc.	2	2	0	0	0
	Possession: Marijuana	3	3	0	0	0
	Driving Under the Influence	1	1	0	0	0
	Disorderly Conduct	29	27	2	0	0
	All Other Offenses (Except Traffic)	11	10	1	0	0
	Curfew and Loitering Law Violations	1	1	0	0	0
	Run-Aways	1	1	0	0	0
TOT	TAL ARRESTS FOR RICHMOND	95	86	4	5	0
SCITU	JATE					
05	Burglary-Breaking or Entering	1	1	0	0	0
06	Larceny-Theft (Except Motor Vehicle Theft)	2	2	0	0	0
08	Other Assaults (Return A-5e)	10	10	0	0	0
10	Forgery and Counterfeiting	1	1	0	0	0
14	Vandalism	3	3	0	0	0
18B	Sale/Manufacturing: Marijuana	2	2	0	0	0
18F	Possession: Marijuana	4	2	2	0	0
24	Disorderly Conduct	1	1	0	0	0
26	All Other Offenses (Except Traffic)	10	9	1	0	0
29	Run-Aways	1	1	0	0	0
ТОТ	TAL ARRESTS FOR SCITUATE	35	32	3	0	0
	HFIELD					
	Burglary-Breaking or Entering	3	2	1	0	0
06	Larceny-Theft (Except Motor Vehicle Theft)	9	9	0	0	0

2

		Total	White	Black	Am. Indian or Alaskan Native	Asian or Pacific Islander	aport
08	Other Assaults (Return A-5e)	5	5	0	0	0	
09	Arson	1	1	0	0	0	2
11	Fraud	3	2	0	1	0	S.
14	Vandalism	3	3	0	0	0	
18F	Possession: Marijuana	12	10	2	0	0	4
18G	Possession: Synthetic Narcotics	1	1	0	0	0	2
21	Driving Under the Influence	1	1	0	0	0	N.
22	Liquor Laws	2	2	0	0	0	1 v
24	Disorderly Conduct	5	5	0	0	0	0
26	All Other Offenses (Except Traffic)	22	20	1	1	0	
ТОТ	AL ARRESTS FOR SMITHFIELD	67	61	4	2	0	
	H KINGSTOWN Forcible Rape	3	3	0	0	0	
03	Robbery	2	1	1	0	0	
04	Aggravated Assault	5	4	1	0	0	
05	Burglary-Breaking or Entering	17	14	3	0	0	
06	Larceny-Theft (Except Motor Vehicle Theft)	23	19	4	0	0	
07	Motor Vehicle Theft	1	1	0	0	0	
08	Other Assaults (Return A-5e)	47	27	18	0	2	
09	Arson	1	1	0	0	0	
11	Fraud	1	1	0	0	0	
13	Stolen Property: Buying, Receiving, Possessing	6	5	1	0	0	
14	Vandalism	17	14	3	0	0	
15	Weapons: Carrying, Possessing, etc.	7	6	1	0	0	
18F	Possession: Marijuana	8	6	2	0	0	
21	Driving Under the Influence	1	1	0	0	0	
22	Liquor Laws	3	2	1	0	0	
24	Disorderly Conduct	20	11	9	0	0	
26	All Other Offenses (Except Traffic)	46	35	10	0	1	
29	Run-Aways	68	52	16	0	0	
TOTAL ARR	ESTS FOR SOUTH KINGSTOWN	276	203	70	0	3	

107



Persons Arrested - und	er 18 years	of age
------------------------	-------------	--------

	Total	White	Black	Am. Indian or Alaskan Native	Asian or Pacific Islander
STATE POLICE CHEPACHET	2	1	2	0	0
07 Motor Vehicle Theft	3	1	2	0	0
08 Other Assaults (Return A-5e)	8	7	1	0	0
13 Stolen Property: Buying, Receiving, Possessing	1	1	0	0	0
14 Vandalism	1	1	0	0	0
15 Weapons: Carrying, Possessing, etc.	1	1	0	0	0
18E Possession: Opium or Cocaine	2	2	0	0	0
18F Possession: Marijuana	2	1	1	0	0
22 Liquor Laws	1	1	0	0	0
26 All Other Offenses (Except Traffic)	3	3	0	0	0
29 Run-Aways	4	4	0	0	0
TOTAL ARRESTS FOR SP CHEPACHET	26	22	4	0	0
STATE POLICE HEADQUARTERS					
02 Forcible Rape	1	1	0	0	0
04 Aggravated Assault	1	0	1	0	0
06 Larceny-Theft (Except Motor Vehicle Theft)	2	2	0	0	0
08 Other Assaults (Return A-5e)	12	4	8	0	0
13 Stolen Property: Buying, Receiving, Possessing	1	1	0	0	0
17 Sex Offenses (Except Forcible Rape/Prostitution)	1	1	0	0	0
18E Possession: Opium or Cocaine	1	1	0	0	0
18F Possession: Marijuana	3	2	1	0	0
26 All Other Offenses (Except Traffic)	10	5	5	0	0
TOTAL ARRESTS FOR SP HEADQUARTERS	32	17	15	0	0
STATE POLICE HOPE VALLEY					
04 Aggravated Assault	1	1	0	0	0
05 Burglary-Breaking or Entering	3	3	0	0	0
06 Larceny-Theft (Except Motor Vehicle Theft)	2	2	0	0	0
07 Motor Vehicle Theft	3	3	0	0	0

Uniform Crime Keports

- Series and the series of the

Ś

		Total	White	Black	Am. Indian or Alaskan Native	Asian or Pacific Islander	apor
08	Other Assaults (Return A-5e)	12	11	1	0	0	ןע
14	Vandalism	4	4	0	0	0	2
18F	Possession: Marijuana	1	1	0	0	0	ine -
20	Offenses Against Family and Children	1	1	0	0	0	IJ
24	Disorderly Conduct	7	7	0	0	0	4
26	All Other Offenses (Except Traffic)	7	7	0	0	0	2
29	Run-Aways	1	1	0	0	0	N.
ТОТ	TAL ARRESTS FOR SP HOPE VALLEY	42	41	1	0	0	Yn
	E POLICE LINCOLN Aggravated Assault	0	0	0	0	0	
05	Burglary-Breaking or Entering	2	2	0	0	0	
06	Larceny-Theft (Except Motor Vehicle Theft)	1	1	0	0	0	
07	Motor Vehicle Theft	2	0	2	0	0	
08	Other Assaults (Return A-5e)	4	3	1	0	0	
10	Forgery and Counterfeiting	0	0	0	0	0	
18E	Possession: Opium or Cocaine	1	1	0	0	0	
18F	Possession: Marijuana	1	1	0	0	0	
24	Disorderly Conduct	2	2	0	0	0	
26	All Other Offenses (Except Traffic)	15	13	2	0	0	
ТОТ	TAL ARRESTS FOR SP LINCOLN	28	23	5	0	0	
	E POLICE PORTSMOUTH Other Assaults (Return A-5e)	3	3	0	0	0	
18B	Sale/Manufacturing: Marijuana	1	1	0	0	0	
21	Driving Under the Influence	2	2	0	0	0	
26	All Other Offenses (Except Traffic)	1	1	0	0	0	
ТОТ	TAL ARRESTS FOR SP PORTSMOUTH	7	7	0	0	0	
	E POLICE WICKFORD	1	1	0	0	0	
	Larceny-Theft (Except Motor Vehicle Theft) Motor Vehicle Theft	1	1	0	0 0	0	
07		1	1	0	0	0	



	Total	White	Black	Am. Indian or Alaskan Native	Asian or Pacific Islander
12 Embezzlement	1	1	0	0	0
18F Possession: Marijuana	3	2	1	0	0
21 Driving Under the Influence	5	5	0	0	0
24 Disorderly Conduct	2	2	0	0	0
26 All Other Offenses (Except Traffic)	28	24	4	0	0
29 Run-Aways	1	1	0	0	0
TOTAL ARRESTS FOR SP WICKFORD	42	37	5	0	0
TIVERTON	~	<i>_</i>	0	0	0
05 Burglary-Breaking or Entering	5	5	0	0	0
06 Larceny-Theft (Except Motor Vehicle Theft)	4	4	0	0	0
08 Other Assaults (Return A-5e)	11	11	0	0	0
09 Arson	2	2	0	0	0
13 Stolen Property: Buying, Receiving, Possessing	1	1	0	0	0
14 Vandalism	9	9	0	0	0
15 Weapons: Carrying, Possessing, etc.	4	4	0	0	0
18F Possession: Marijuana	6	6	0	0	0
20 Offenses Against Family and Children	1	1	0	0	0
21 Driving Under the Influence	2	2	0	0	0
24 Disorderly Conduct	10	10	0	0	0
25 Vagrancy	3	3	0	0	0
26 All Other Offenses (Except Traffic)	22	22	0	0	0
TOTAL ARRESTS FOR TIVERTON	80	80	0	0	0
URI					
08 Other Assaults (Return A-5e)	1	0	1	0	0
13 Stolen Property: Buying, Receiving, Possessing	1	1	0	0	0
14 Vandalism	1	1	0	0	0
18F Possession: Marijuana	4	4	0	0	0
24 Disorderly Conduct	1	1	0	0	0
26 All Other Offenses (Except Traffic)	1	1	0	0	0
TOTAL ARRESTS FOR URI	9	8	1	0	0

Crime in Rhode I sland 1999

					S.
Persons Arrested - ur	nder 18 yea	rs of a	ge	Am.	
	Total	White	Black	Indian or Alaskan Native	Asian or Pacific Islander
WARREN			0	0	0
04 Aggravated Assault	1	1	0	0	0
06 Larceny-Theft (Except Motor Vehicle Theft)	24	24	0	0	0
08 Other Assaults (Return A-5e)	12	11	1	0	0
11 Fraud	1	1	0	0	0
14 Vandalism	16	13	3	0	0
18E Possession: Opium or Cocaine	1	1	0	0	0
18F Possession: Marijuana	19	19	0	0	0
20 Offenses Against Family and Children	2	2	0	0	0
22 Liquor Laws	2	2	0	0	0
24 Disorderly Conduct	12	10	2	0	0
25 Vagrancy	1	1	0	0	0
26 All Other Offenses (Except Traffic)	8	7	1	0	0
28 Curfew and Loitering Law Violations	1	0	1	0	0
29 Run-Aways	1	1	0	0	0
TOTAL ARRESTS FOR WARREN	101	93	8	0	0
WARWICK	5	5	0	0	0
03 Robbery	5	5	0	0	0
04 Aggravated Assault	8	7	1	0	0
05 Burglary-Breaking or Entering	11	10	1	0	0
06 Larceny-Theft (Except Motor Vehicle Theft)	381	307	51	1	22
07 Motor Vehicle Theft	5	5	0	0	0
08 Other Assaults (Return A-5e)	44	43	0	0	1
09 Arson	2	2	0	0	0
11 Fraud	4	4	0	0	0
12 Embezzlement	5	3	2	0	0
13 Stolen Property: Buying, Receiving, Possessing	10	8	2	0	0
14 Vandalism	37	36	1	0	0
15 Weapons: Carrying, Possessing, etc.	9	9	0	0	0

111



Persons Arrested - under 18	8 years of age
-----------------------------	----------------

	Persons Arrested - und	er 18 yea	rs of ag	ge		
		Total	White	Black	Am. Indian or Alaskan Native	Asian or Pacific Islander
17 Sex Offenses (Excep	ot Forcible Rape/Prostitution)	8	8	0	0	0
18E Possession: Opium of	or Cocaine	3	1	2	0	0
18F Possession: Marijua	na	52	51	1	0	0
18G Possession: Syntheti	c Narcotics	1	0	1	0	0
21 Driving Under the In	nfluence	1	1	0	0	0
22 Liquor Laws		9	9	0	0	0
24 Disorderly Conduct		26	22	3	0	1
26 All Other Offenses (Except Traffic)	19	17	2	0	0
28 Curfew and Loiterin	g Law Violations	1	1	0	0	0
TOTAL ARRESTS FOR	WARWICK	641	549	67	1	24
WEST GREENWICH 04 Aggravated Assault		2	2	0	0	0
05 Burglary-Breaking of	or Entering	7	7	0	0	0
08 Other Assaults (Retu	ırn A-5e)	13	13	0	0	0
13 Stolen Property: Buy	ying, Receiving, Possessing	2	2	0	0	0
14 Vandalism		12	12	0	0	0
18C Sale/Manufacturing:	Synthetic Narcotics	1	1	0	0	0
18F Possession: Marijua	na	16	16	0	0	0
22 Liquor Laws		5	5	0	0	0
23 Drunkenness		2	2	0	0	0
24 Disorderly Conduct		6	6	0	0	0
26 All Other Offenses (Except Traffic)	12	12	0	0	0
TOTAL ARRESTS FOR	WEST GREENWICH	78	78	0	0	0
WEST WARWICK		1	1	0	0	0
03 Robbery		1	1	0	0	0
04 Aggravated Assault		7	7	0	0	0
05 Burglary-Breaking of	-	7	7	0	0	0
-	ept Motor Vehicle Theft)	25	25	0	0	0
07 Motor Vehicle Thef		1	1	0	0	0
08 Other Assaults (Retu	ırn A-5e)	23	23	0	0	0

112

Persons Arrested - under 18 years of age

	Persons Arrested - under 18 years of age						
		Total	White	Black	Am. Indian or Alaskan Native	Asian or Pacific Islander	Ceports
09	Arson	6	6	0	0	0	עא
13	Stolen Property: Buying, Receiving, Possessing	3	3	0	0	0	2
14	Vandalism	26	25	1	0	0	Ŀ.
15	Weapons: Carrying, Possessing, etc.	11	10	1	0	0	[[]]
18B	Sale/Manufacturing: Marijuana	1	1	0	0	0	6
18F	Possession: Marijuana	28	25	1	1	1	
18H	Possession: Other Dang Non-Narcotic Drugs	1	1	0	0	0	Ň
20	Offenses Against Family and Children	1	1	0	0	0	L.
22	Liquor Laws	7	7	0	0	0	0
24	Disorderly Conduct	32	30	2	0	0	
26	All Other Offenses (Except Traffic)	40	40	0	0	0	
TOT	TAL ARRESTS FOR WEST WARWICK	220	213	5	1	1	
	ERLY Aggravated Assault	1	1	0	0	0	
	Burglary-Breaking or Entering	6	4	0	2	0	
	Larceny-Theft (Except Motor Vehicle Theft)	25	23	2	2 0	0	
	Other Assaults (Return A-5e)	22	22	0	0	0	
	Arson	1	1	0	0	0	
	Fraud	3	3	0	0	0	
12	Embezzlement	1	1	0	0	0	
13	Stolen Property: Buying, Receiving, Possessing	3	3	0	0	0	
14	Vandalism	25	25	0	0	0	
18A	Sale/Manufacturing: Opium or Cocaine	5	4	1	0	0	
18B	Sale/Manufacturing: Marijuana	4	4	0	0	0	
18F	Possession: Marijuana	14	14	0	0	0	
18G	Possession: Synthetic Narcotics	1	1	0	0	0	
20	Offenses Against Family and Children	1	1	0	0	0	
21	Driving Under the Influence	1	1	0	0	0	
22	Liquor Laws	12	12	0	0	0	
24	Disorderly Conduct	16	16	0	0	0	

113



		Total	White	Plack	Am. Indian or Alaskan Native	Asian or Pacific Islander
26 All Ot	her Offenses (Except Traffic)	10tai 50	50	ыаск 0	0	1stander 0
	w and Loitering Law Violations	13	13	0	0	0
29 Run-A	-	7	7	0	0	0
	RRESTS FOR WESTERLY	211	206	3	2	0
WOONSOCI 03 Robbe		8	2	1	0	5
04 Aggra	vated Assault	6	4	2	0	0
05 Burgla	ary-Breaking or Entering	15	13	2	0	0
06 Larcer	ny-Theft (Except Motor Vehicle Theft)	14	10	2	0	2
07 Motor	Vehicle Theft	3	3	0	0	0
08 Other	Assaults (Return A-5e)	8	6	2	0	0
12 Ember	zzlement	2	2	0	0	0
13 Stolen	Property: Buying, Receiving, Possessing	4	2	2	0	0
14 Vanda	llism	12	10	1	0	1
15 Weap	ons: Carrying, Possessing, etc.	4	3	1	0	0
17 Sex O	ffenses (Except Forcible Rape/Prostitution)	6	6	0	0	0
18E Posses	ssion: Opium or Cocaine	7	6	1	0	0
18F Posses	ssion: Marijuana	19	15	4	0	0
22 Liquor	r Laws	3	2	1	0	0
23 Drunk	tenness	2	2	0	0	0
24 Disord	lerly Conduct	16	11	4	0	1
26 All Ot	her Offenses (Except Traffic)	177	162	12	0	3
27 Suspic	cion	2	2	0	0	0
28 Curfey	w and Loitering Law Violations	1	1	0	0	0
29 Run-A	Aways	47	38	5	0	4
TOTAL AI	RRESTS FOR WOONSOCKET	356	300	40	0	16

Breathalyzer Analysis Mall I sland Rhode



Uniform Crime Keports

ALCOHOL IMPAIRMENT SUMMARY

			ALCOHO	OL IMPAIR	MENT SU	MMARY				L 19
		Including t	hose relea	ased withou	ıt having b	een formall	ly charged			240
		Results	of all perso	ons who su	bmit to bre	eathalyzer a	analysis			d
			Level	of Blood A	Icohol Co	oncentratio	n (BAC)			
<u>. ></u>	<u>)5%</u>	<u>.05%07% .08</u>	<u>3%09%</u> .	<u>10%13% .1</u>	<u>4%16% .1</u>	<u>7%19%</u> .2	<u>0%22%</u> .2	23%26%	.27%>	l z
BARRINGTON	0	0	0	0	0	0	0	0	0	
BRISTOL	0	0	0	1	3	3	5	3	1	U)
BROWN UNIVERSITY	0	0	0	0	0	0	0	0	0	2
BURRILLVILLE	0	1	0	2	2	1	4	0	1	1
CENTRAL FALLS	0	0	0	1	1	0	0	1	0	N.
CHARLESTOWN	0	0	0	1	1	1	1	0	1	4
COVENTRY	2	0	1	4	5	1	5	5	0	2
CRANSTON	1	2	1	1	3	2	3	2	1	
CUMBERLAND	0	0	0	1	2	2	2	2	1	
DEM	0	0	0	0	0	0	0	0	0	
EAST GREENWICH	0	0	0	0	0	0	0	0	0	
EAST PROVIDENCE	0	0	0	2	5	0	0	1	2	
FOSTER	0	0	1	1	0	1	1	1	1	
GLOCESTER	6	0	0	0	1	0	2	2	0	
HOPKINTON	0	1	2	2	8	5	1	3	2	
JAMESTOWN	0	0	0	0	0	2	0	1	0	
JOHNSTON	0	0	0	1	1	3	1	2	4	
LINCOLN	0	0	0	2	4	9	6	5	2	
LITTLE COMPTON	0	0	0	1	1	2	0	0	2	
MIDDLETOWN	1	3	0	2	1	0	3	2	0	
NARRAGANSETT	0	0	0	2	4	4	5	2	1	
NARRAGANSETT TRIBA	AL 0	0	0	0	1	0	0	0	0	
NEW SHOREHAM	1	0	0	0	0	0	0	0	0	
NEWPORT	0	0	0	1	7	3	5	4	2	
NORTH KINGSTOWN	0	0	0	4	3	3	1	0	0	


ALCOHOL IMPAIRMENT SUMMARY

Including those released without having been formally charged

Results of all persons who submit to breathalyzer analysis

Level of Blood Alcohol Concentration (BAC)

	<u>< .05%</u>	<u>.05%07</u>	<u>% .08%09%</u>	<u>.10%13%</u>	<u>% .14%16</u>	<u>% .17%19</u>	<u>% .20%22</u>	<u>% .23%26%</u>	<u>.27%></u>
NORTH PROVIDENC	CE 0	0	0	0	6	8	17	7	2
NORTH SMITHFIELD) 1	0	0	6	7	11	2	4	1
PAWTUCKET	0	0	0	2	2	3	2	2	1
PORTSMOUTH	2	2	3	2	8	4	3	2	0
PROVIDENCE	0	0	2	5	5	13	0	6	4
RICHMOND	1	0	0	1	1	1	1	0	0
SCITUATE	0	0	0	0	0	1	0	0	2
SMITHFIELD	1	3	1	2	14	4	4	3	3
SOUTH KINGSTOW	N 0	0	0	2	2	5	0	0	1
SP CHEPACHET	0	0	0	5	3	9	4	3	2
SP HEADQUARTER	S 0	0	0	0	0	0	0	0	0
SP HOPE VALLEY	0	0	2	10	19	4	3	3	9
SP LINCOLN	1	0	1	13	18	26	14	5	4
SP PORTSMOUTH	0	1	1	4	2	3	3	1	0
SP WICKFORD	0	2	1	3	6	12	6	3	3
TIVERTON	0	0	1	3	2	3	1	1	0
URI	0	0	0	0	0	0	0	0	0
WARREN	0	0	0	3	6	6	3	3	0
WARWICK	1	2	3	12	13	10	8	6	3
WEST GREENWICH	0	0	0	0	0	3	1	0	0
WEST WARWICK	1	0	0	0	5	2	3	3	4
WESTERLY	0	0	0	3	7	9	13	5	6
WOONSOCKET	0	0	0	7	8	4	2	8	3
GRAND TOTAL	19) 17	20	112	187	183	135	101	69







Part I Offenses Crime Index Offenses

CRIMINAL HOMICIDE

a. Criminal Homicide - Murder and Non negligent Manslaughter: The willful (non negligent) killing of one human being by another. Deaths caused by negligence, attempts to kill, assaults to kill, suicides, accidental deaths, and justifiable homicides are excluded. Justifiable homicides are limited to: (1) the killing of a felon by a law enforcement officer in the line of duty; and (2) the killing (during the commission of a felony) of a felon by a private citizen.

b. Manslaughter by negligence: The killing of another person through gross negligence. Deaths resulting from traffic accidents are not included in this classification.

FORCIBLE RAPE

The carnal knowledge of a female forcibly and against her will. Included are rapes by force and attempts or assaults to rape. Statutory offenses (no force used - victim under legal age of consent) are excluded.

ROBBERY

The taking or attempting to take anything of value from the care, custody, or control of a person or persons by force or threat of force or violence and/or by putting the victim in fear.

AGGRAVATED ASSAULT

The unlawful attack by one person upon another for the purpose of inflicting severe bodily injury usually accompanied by the use of a weapon or other means likely to produce death or serious bodily harm. Attempts are included since it is not necessary that an injury result when a gun, knife, or other weapon is used which could and probably would result in serious personal injury if the crime were successfully completed. Attacks using personal weapons (part of the attacker's body) must result in serious personal injury to be classified as aggravated assault. Simple assaults are excluded from this count.

BURGLARY

The unlawful entry of a "structure" to commit a felony or theft. The use of force to gain entry is not required to classify the crimes as burglary. Burglary is broken down into three sub classifications: forcible entry, unlawful entry where no force is used. and attempted forcible entry. A "structure" is considered to include the following, but not limited to: dwelling houses, apartments, out buildings, public buildings, offices, factories, cabins, etc.

LARCENY

The unlawful taking or stealing of property or articles without the use of force, violence, or fraud. This includes crimes such as shoplifting, purse snatching, pocket picking, thefts from motor vehicles, thefts of motor vehicle parts and accessories, bicycle theft, etc. This crime category does not include embezzlement, "con" games, forgery, and worthless checks. Motor vehicle theft is excluded from this category.

MOTOR VEHICLE THEFT

The unlawful taking or stealing of motor vehicle, including attempts. This definition excludes taking for temporary use by those persons having lawful access to the vehicle.

UCR defines a motor vehicle as a self-propelled vehicle that runs on the ground and not on rails. Examples include automobiles, trucks, buses, motorcycles, mopeds, snowmobiles, etc. Thefts of construction equipment, boats, and airplanes are not included in this category but are counted as larcenies.

ARSON

The willful or malicious burning of property with or without the intent to defraud. Includes attempts. Although arson is considered a Part I Crime, sufficient data is not available for this offense; therefore, arson data is not included in crime tables.



Part II Offenses (Arrest Data)

OTHER (SIMPLE) ASSAULTS An unlawful attack or attempted attack upon another which does not result in serious injury to the victim and which does not involve the use of a dangerous weapon.

FORGERY AND COUNTERFEITING The making, altering, using or possession, with intent to defraud, of anything false which is made to appear true. Includes attempts.

FRAUD Fraudulent conversion and obtaining money or property by false pretenses. Includes bad checks, confidence games, illegal conversion of services, etc., except forgeries and counterfeiting.

EMBEZZLEMENT Misappropriation or misapplication of money or property entrusted to one's care, custody, or control. Includes larceny from employer.

STOLEN PROPERTY The buying, receiving, and possession of stolen property, or the attempt to do so.

VANDALISM The willful or malicious destruction, injury, disfigurement or defacement or real or personal property without the consent of the owner or person having custody or control. Includes attempts.

WEAPONS: CARRING, POSSESSING, ETC. All violations of regulations or statutes that control carrying, using, possessing, furnishing, and manufacturing deadly weapons or silencers. Includes attempts.

PROSTITUTION AND COMMERCIALIZED VICE Sex offenses and attempted sex offenses of a commercialized nature. Includes prostitution, keeping houses of ill fame, pandering, detaining women for immoral purposes, etc.

ALL OTHER SEX OFFENSES All other offenses against common decency and morals. Includes statutory rape (without force) and all other sex offenses not previously defined.

DRUG ABUSE VIOLATIONS The unlawful possession, sale, use, growth or manufacture of controlled substances. For UCR purposes these offenses are broken down into four groups: a. Opium or cocaine and their derivatives (morphine, heroin, codeine), b. Marijuana, c. Synthetic narcotics - manufactured narcotics which can cause true drug addiction , d. Dangerous non-narcotic drugs.

GAMBLING Promoting, permitting or engaging in illegal gambling. Includes bookmaking, numbers and lottery, etc.

OFFENSES AGAINST THE FAMILY OR CHILDREN All charges of nonsupport and neglect or abuse of family or children. Note: Most child abuse, especially that resulting in injury, has been classified as either simple or aggravated assault.

DRIVING UNDER THE INFLUENCE This class is limited to the driving or operating of any vehicle or common carrier while drunk or under the influence of liquor or narcotics (includes operating an engine, train, streetcar, boat, etc.)

LIQUOR LAWS With the exception of "drunkenness" and "driving under the influence", liquor law violations, state or local, are placed in the class (bootlegging, using a vehicle for illegal transportation of liquor, maintaining unlawful drinking places, drinking on a train).

DRUNKENNESS Offenses of drunkenness or intoxication, with the exception of "driving under the influence (drunk and disorderly, common or habitual drunkard, intoxication).

DISORDERLY CONDUCT Breaching the peace or attempting to do so. Includes violations of disturbing the peace, unlawful assembly, and drunk and disorderly.

VAGRANCY Violation of state or local statutes pertaining to being a "suspicious character or person", vagrancy, etc.

ALL OTHER OFFENSES All violations of state or local regulatory laws except traffic offenses and offenses defined above or below. (Includes kidnapping, extortion, trespass, discrimination, perjury, bribery, etc.)

CURFEW AND LOITERING LAWS Juvenile violations of local curfew and loitering ordinances.

RUNAWAY (PERSONS UNDER AGE 18) The unlawful truancy from a legal place of residence by a juvenile.



Source of information: The information contained in this section was provided in full by the Domestic Violence Training and Monitoring Unit, administered by Janice Dubois, Director. Domestic violence data is not included in the Preliminary Release Verification Process (see page 2) preformed by the Division of State Police, Uniform Crime Reporting Unit. Therefore, the methodology of data verification for domestic violence data will vary. Uniform Crimo K



Uniform Crime Keports

Uniform Crime Reports



Uniform Crime Keports

Uniform Crime Reports



Uniform Crime Reports



Uniform Crime Keports

Uniform Crime Reports



Uniform Crime Reports

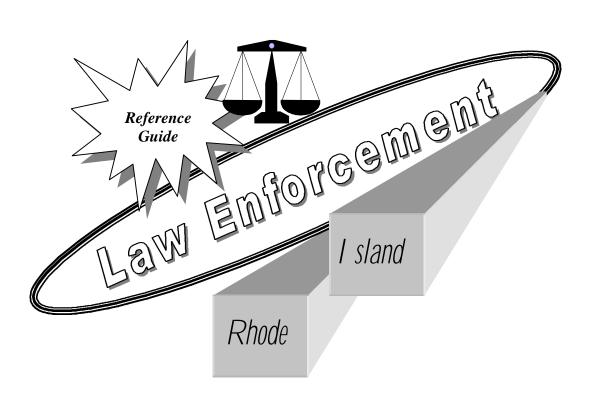


Uniform Crime Keports

Uniform Crime Reports



Uniform Crime Keports





Barrington Police Department Telephone Number: (401) 247-1910 95 County Road, Barrington, RI 02806 Fax Number: (401) 247-3775 Chief: John T. Lazzaro E-Mail Address: N/A UCR Contact: Kenneth Schauble E-Mail Address: KENNETH339@AOL.COM Web Site: N/A Minimum Education Requirement for Officers: Associates Degree Records Management System: Information Management Corp. ORI Number: RI0010100 **Bristol Police Department** Telephone Number: (401) 863-3412 395 Metacom Avenue, Bristol, RI 02809 Fax Number: (401) 253-1540 Chief: Russell S. Serpa E-Mail Address: RSERPA@LEO.GOV UCR Contact: Richard Roderick E-Mail Address: N/A Web Site: N/A Minimum Education Requirement for Officers: Associates Degree or Military Service Records Management System: Information Management Corp. ORI Number: RI0010200 Brown University Police Department Telephone Number: (401) 863-3412 Box 1842, Providence, RI 02912 Fax Number: (401) 863-7522 Chief: Paul V. Verrecchia E-Mail Address: PAUL_VERRECCHIA@BROWN.EDU UCR Contact: David M. Boucher E-Mail Address: DAVID BOUCHER@BROWN.EDU Web Site: WWW.BROWN.EDU/ADMINISTRATION/POLICE_SECURITY/ Minimum Education Requirement for Officers: Records Management System: PSIT (custom application) ORI Number: RI004239P **Burrillville Police Department** Telephone Number: (401) 568-6255 1477 Victory Highway, Oakland , RI 02830 Fax Number: (401) 568-9499 Chief: Bernard E. Gannon E-Mail Address: N/A UCR Contact: Dennis C. Leahey E-Mail Address: N/A Web Site: HTTP://WWW.TP.NET/TP/USERS/BPD/ Minimum Education Requirement for Officers: Associates Degree Records Management System: Information Management Corp. ORI Number: RI0041600 **Central Falls Police Department** Telephone Number: (401) 727-7411 160 Illinois Street, Central Falls, RI 02863 Fax Number: (401) 727-7417 Chief: Alan Denaro E-Mail Address: CFPD2@BDOL.COM UCR Contact: Rene J. Ogni E-Mail Address: Web Site: N/A Minimum Education Requirement for Officers: Associates Degree or Military Service Records Management System: Information Management Corp. ORI Number: RI0040100 **Charlestown Police Department** Telephone Number: (401) 364-1212 4540 South County Trail, Charlestown, RI 02813 Fax Number: (401) 364-1232 Chief: Thomas J. Sharkey E-Mail Address: CHIEF@CHARLESTOWNPOLICE.ORG UCR Contact: Patrick McMahon E-Mail Address: Web Site: WWW.CHARLESTOWNPOLICE.ORG Minimum Education Requirement for Officers: 60 College Credits or Military Service Records Management System: Streetgard ORI Number: RI0050700

Uniform Crime Keports

	All and a second se
Coventry Police Department 1075 Main Street, Coventry, RI 02816 Chief: Roger J. Laliberte E-Mail Address: COVTY@IDS. UCR Contact: Carol M. Tew E-Mail Address: COVTY@II Web Site: HTTP://USERS.IDS.NET/COVTY/ Minimum Education Requirement for Officers: Associates D Records Management System: Information Management	DS.NET egree
Cranston Police Department 275 Atwood Avenue, Cranston, RI 02920 Chief: James Abbott E-Mail Address: N/A UCR Contact: Frank Migliorelli E-Mail Address: N/A Web Site: N/A Minimum Education Requirement for Officers: Associates D Records Management System: New World	Telephone Number: (401) 942-2211 Fax Number: (401) 944-3370 egree or Military Service ORI Number: RI0040200
Cumberland Police Department 1380 Diamond Hill Road, Cumberland , RI 02864 Chief: Anthony Silva E-Mail Address: N/A UCR Contact: Patricia A. Skurka E-Mail Address: N/A Web Site: N/A Minimum Education Requirement for Officers: Associates D Records Management System: Information Management	Telephone Number: (401) 333-2500 Fax Number: (401) 334-2049 egree
 DEM Police Department 83 Park Street, Providence, RI 02903 Chief: Steven H. Hall E-Mail Address: N/A UCR Contact: Thomas Greene E-Mail Address: N/A Web Site: N/A Minimum Education Requirement for Officers: Bachelors De Records Management System: Information Management 	
East Greenwich Police Department 111 Peirce Street, East Greenwich, RI 02818 Chief: Lawrence Campion E-Mail Address: N/A UCR Contact: Ann Francis E-Mail Address: N/A Web Site: N/A Minimum Education Requirement for Officers: High School I Records Management System: Information Management	
East Providence Police Department 750 Waterman Avenue, East Providence, RI 02914 Chief: Gary P. Dias E-Mail Address: N/A UCR Contact: Walter H. Barlow E-Mail Address: N/A Web Site: N/A Minimum Education Requirement for Officers: Associates D Records Management System: Information Management	



Foster Police Department Howard Hill Road, Foster, RI 02825 Chief: Donald E. Kettelle E-Mail Address: N/A UCR Contact: Linda J. Niles E-Mail Address: N/A Web Site: N/A Minimum Education Requirement for Officers: High School Di Records Management System: Information Management Co	
Glocester Police Department 126 Chopmist Hill, Glocester, RI 02814 Chief: Jamie Hainsworth E-Mail Address: N/A UCR Contact: Jamie Hainsworth E-Mail Address: N/A Web Site: N/A Minimum Education Requirement for Officers: High School Di Records Management System: Information Management Co	
Hopkinton Police Department 395A Woodville Road, Hopkinton, RI 02833 Chief: John S. Scuncio E-Mail Address: N/A UCR Contact: Sherryl A. Stedman E-Mail Address: N/A Web Site: N/A Minimum Education Requirement for Officers: High School Di Records Management System: Information Management Co	
Jamestown Police Department 250 Conanicus Avenue, Jamestown, RI 02835 Chief: Thomas P. Tighe E-Mail Address: N/A UCR Contact: John J. Dube E-Mail Address: N/A Web Site: N/A Minimum Education Requirement for Officers: 60 College Cre Records Management System: Information Management Co	
Johnston Police Department 1651 Atwood Avenue, Johnston , RI 02919 Chief: Richard S. Tamburini E-Mail Address: N/A UCR Contact: Lori Ann Anderson E-Mail Address: N/A Web Site: N/A Minimum Education Requirement for Officers: 60 College Cre Records Management System: Information Management Co	
Lincoln Police Department 100 Old River Road, Lincoln , RI 02865 Chief: William P. Strain E-Mail Address: N/A UCR Contact: Pauline Metivier E-Mail Address: N/A Web Site: N/A Minimum Education Requirement for Officers: High School Di Records Management System: PAMET	Telephone Number: (401) 333-1111 Fax Number: (401) 334-4244 ploma ORI Number: RI0040600

Little Compton Police Department Commons, Box 994, Little Compton , RI 02837 Chief: Egbert A. Hawes, Jr. E-Mail Address: N/A UCR Contact: Bertrand A Chretien E-Mail Address: N/A Web Site: N/A Minimum Education Requirement for Officers: High School Records Management System: Information Management	
Middletown Police Department 9 Berkeley Avenue, Middletown , RI 02842 Chief: William J. Burns E-Mail Address: N/A UCR Contact: Lisa Marie Sisson E-Mail Address: N/A Web Site: N/A Minimum Education Requirement for Officers: High School Records Management System: Information Management	
Narragansett Police Department 40 Caswell Street, Narragansett , RI 02882 Chief: John W. O'Donnell E-Mail Address: N/A UCR Contact: Thomas Mongeau E-Mail Address: N/A Web Site: N/A Minimum Education Requirement for Officers: High School Records Management System: Information Management	Fax Number: (401) 789-8819 Diploma
Narragansett Tribal Police Department P.O. Box 268, Charlestown, RI 02813 Chief: Robert E. Kenahan E-Mail Address: N/A UCR Contact: Robert D. Jalette E-Mail Address: N/A Web Site: N/A Minimum Education Requirement for Officers: High School Records Management System: manual system	Telephone Number: (401) 364-1100 Fax Number: (401) 364-7925 Diploma ORI Number: RI0030000
New Shoreham Police Department Beach Avenue Box 370, Block Island , RI 02807 Chief: William A. McCombe E-Mail Address: N/A UCR Contact: Betty Gann E-Mail Address: N/A Web Site: N/A Minimum Education Requirement for Officers: High School Records Management System: Megg Associates	Telephone Number: (401) 466-3220 Fax Number: (401) 466-3228 Diploma ORI Number: RI0050900
Newport Police Department 120 Broadway, Newport , RI 02840 Chief: David Kelly E-Mail Address: DKELLY@CITYOFN UCR Contact: William Pendergast E-Mail Address: N/A Web Site: N/A	Telephone Number: (401) 847-1302 Fax Number: (401) 849-0214 NEWPORT.COM
Minimum Education Requirement for Officers: High School Records Management System: QED	ORI Number: RI0030300



North Kingstown Police Department 8166 Post Road, North Kingstown, RI 02852 Chief: James Wynne E-Mail Address: N/A UCR Contact: Frank McKnight E-Mail Address: N/A Web Site: N/A Minimum Education Requirement for Officers: 60 College Creat Records Management System:	Telephone Number: (401) 294-3311 Fax Number: (401) 294-6830 dits ORI Number: RI0050200
North Providence Police Department 1967 Mineral Spring Avenue, North Providence, RI 02904 Chief: William V. Devine E-Mail Address: N/A UCR Contact: Lisa D. Calkins E-Mail Address: N/A Web Site: N/A Minimum Education Requirement for Officers: High School Di Records Management System: Information Management Co	
North Smithfield Police Department 575 Smithfield Road, North Smithfield, RI 02896 Chief: Steven E. Reynolds E-Mail Address: N/A UCR Contact: Kathy Beaulieu E-Mail Address: N/A Web Site: N/A Minimum Education Requirement for Officers: High School Di Records Management System: Information Management Co	
Pawtucket Police Department 121 Roosevelt Avenue, Pawtucket, RI 02860 Chief: George L. Kelley III E-Mail Address: N/A UCR Contact: Earl Slade E-Mail Address: N/A Web Site: HTTP://USERS.IDS.NET/~PAWTPD/ Minimum Education Requirement for Officers: High School Di Records Management System: Information Management Co	
Portsmouth Police Department 2270 East Main Road, Portsmouth , RI 02871 Chief: Dennis C. Seale E-Mail Address: N/A UCR Contact: Debbi Pappas E-Mail Address: N/A Web Site: N/A Minimum Education Requirement for Officers: High School Di Records Management System: Information Management Co	
Providence Police Department 209 Fountain Street, Providence, RI 02903 Chief: Urbano Prignano, Jr. E-Mail Address: N/A UCR Contact: Louis DeFrances E-Mail Address: N/A Web Site: N/A Minimum Education Requirement for Officers: High School Di Records Management System: HTE	Telephone Number: (401) 272-3121 Fax Number: (401) 751-0950 ploma ORI Number: RI0040900

Richmond Police Department Box 203, Wyoming , RI 02898 Chief: Raymond A. Driscoll E-Mail Address: CHIEF@RIC UCR Contact: Michelle Hicks E-Mail Address: N/A Web Site: HTTP://RICHMONDPD.ORG/ Minimum Education Requirement for Officers: High School D Records Management System: ALFA 5	
Scituate Police Department 116 Main Street, Hope, RI 02831 Chief: William F. Mack E-Mail Address: N/A UCR Contact: Kenneth H. Gaffney E-Mail Address: N/A Web Site: N/A Minimum Education Requirement for Officers: Associates De Records Management System: Information Management C	
Smithfield Police Department 215 Pleasant Veiw Avenue, Smithfield, RI 02917 Chief: William A. McGarry E-Mail Address: SPD@ICI.NE UCR Contact: Edward W. Tracey E-Mail Address: SPD@ Web Site: HTTP://HOME.ICI.NET/~SPD/ Minimum Education Requirement for Officers: Bachelors Deg Records Management System: Information Management C	Telephone Number: (401) 231-2500 Fax Number: (401) 231-1641 T ICI.NET gree
South Kingstown Police Department 1790 Kingstown Road, Wakefield, RI 02879 Chief: Vincent Vespia, Jr. E-Mail Address: N/A UCR Contact: Clinton E. Salisbury, Jr. E-Mail Address: N/ Web Site: N/A Minimum Education Requirement for Officers: 60 College Cra Records Management System: Information Management C	edits
Tiverton Police Department 20 Industrial Way, Tiverton , RI 02878 Chief: George Arruda E-Mail Address: N/A UCR Contact: David Higginbottom E-Mail Address: N/A Web Site: N/A Minimum Education Requirement for Officers: 60 College Cro Records Management System: Information Management C	Telephone Number: (401) 624-4770 Fax Number: (401) 624-1750 edits
URI Police Department 44 Lower College Road, Kingston, RI 02881 Chief: Robert F. Drapeau E-Mail Address: DRAPEAU@L UCR Contact: David W. Doweiko E-Mail Address: DD0213 Web Site: WWW.URI.EDU/ADMIN/URIPD/INDEX.HTM Minimum Education Requirement for Officers: Records Management System: N/A	



Warren Police Department 1 Joyce Street, Warren , RI 02885 Chief: Ely G. Barkett E-Mail Address: N/A UCR Contact: Joseph Vieira E-Mail Address: N/A Web Site: N/A Minimum Education Requirement for Officers: High School E Records Management System: Information Management C	
Warwick Police Department 99 Veterans Memorial Drive, Warwick, RI 02886 Chief: Stephen M. McCartney E-Mail Address: N/A UCR Contact: Michael Moriarty E-Mail Address: N/A Web Site: WWW.WARWICKPOLICE.COM Minimum Education Requirement for Officers: 60 College Cr Records Management System: Information Management C	
West Greenwich Police Department 280 Victory Highway, West Greenwich , RI 02817 Chief: Gary F. Malikowski E-Mail Address: N/A UCR Contact: Laurie A. Albro E-Mail Address: N/A Web Site: N/A Minimum Education Requirement for Officers: 60 College Cr Records Management System: Information Management C	
West Warwick Police Department 1162 Main Street, West Warwick, RI 02893-4829 Chief: Peter Brousseau E-Mail Address: N/A UCR Contact: Richard Silva E-Mail Address: N/A Web Site: N/A Minimum Education Requirement for Officers: Associates De Records Management System: Information Management C	
Westerly Police Department 5 Union Street, Westerly, RI 02891 Chief: J. David Smith E-Mail Address: N/A UCR Contact: Linda J. Algiere E-Mail Address: N/A Web Site: N/A Minimum Education Requirement for Officers: High School E Records Management System: PAMET	Telephone Number: (401) 596-2022 Fax Number: (401) 596-7501 Diploma ORI Number: RI0050400
Woonsocket Police Department 242 Clinton Street, Woonsocket , RI 02895-3276 Chief: Robert Morris E-Mail Address: N/A UCR Contact: Walter Warot E-Mail Address: N/A Web Site: HTTP://WWW.CI.WOONSOCKET.RI.US/POLICE Minimum Education Requirement for Officers: High School D Records Management System: Information Management C	Telephone Number: (401) 766-1212 Fax Number: (401) 765-4922 E.HTM/ Diploma
Minimum Education Requirement for Officers: High School E	Diploma

Uniform Crime Reports